Economic and Social Effects of the Oil Industry in Alaska 1975 to 1995, Volume 2



U.S. Department of the Interior Minerals Management Service Alaska Outer Continental Shelf Region

OCS Study MMS 99-0041

Final Technical Report

Economic and Social Effects of the Oil Industry in Alaska 1975 to 1995

Volume 2

Part 1: Institutional Profile Analysis of Local Governments and Economies Part 2: Oil Industry Philanthropy in Alaska Part 3: Employment and Earnings Part 4: Effects on Individuals and Households Part 5: Mitigation Options

Prepared for:

U.S. Department of Interior Minerals Management Service Alaska Region Social and Economic Studies Program 949 E. 36th Avenue Anchorage, Alaska 99508

Prepared by:

McDowell Group, Inc. 416 Harris Street, Suite 301 Juneau, Alaska 99801 (907) 586-6126 - phone (907) 586-2673 - fax

in association with

Mr. Milt Barker

September 1999

Economic and Social Effects of the Oil Industry in Alaska 1975 to 1995

Volume 1

Part 1: State Oil Revenues and Local Governments Part 2: Capital Projects Data Base Summary

Volume 2

Part 1: Institutional Profile Analysis of Local Governments and Economies Part 2: Oil Industry Philanthropy in Alaska Part 3: Employment and Earnings Part 4: Effects on Individuals and Households Part 5: Mitigation Options This report has been reviewed by the Minerals Management Service and approved for publication. Approval does not signify that the contents necessarily reflect the views or policies of the Service, nor does mention of trade names or commercial products constitute endorsement or recommendations for use. The United States government assumes no liability for its contents or use thereof.

The study was funded by the Minerals Management Service, U.S. Department of the Interior, Washington, D.C. under contract number 1435-01-97-CT-30844.

Document is available to the public through the

National Technical Information Service 5285 Port Royal Road Springfield, Virginia 22161 Fax: 703-605-6900 www.ntis.goy

Economic and Social Effects of the Oil Industry in Alaska 1975 to 1995

Volume 2, Part 1

Institutional Profile Analysis of Local Governments and Economies

Table of Contents

Introduction	
A. Scope of Work	1
B. Report Organization	
Chapter I: An Overview of State Government Policy Issues 1975-1995	3
Introduction	2
A. Public Services	
1. Education	
2. Operating Costs	
3. Health and Social Services	
B. Utilities	
1. Sewer and Water	
2. Electricity	
C. Transportation	
1. Roads	9
2. Aviation	10
3. Marine Transportation Infrastructure	10
4. Common Elements to Transportation	
D. Housing	
1. The Housing Boom	
2. The Housing Bust	
3. Alaska's Banking Sector	
E. The Arts	
Chanter II. Municipality of Anchomas	~~~
Chapter II: Municipality of Anchorage	22
A. Infrastructure	
1. The Impact of Oil Revenue-the 1980 through 1985 Boom	
2. Effects on the Quality of Life	
3. Effects on Economic Development	
4. After the Boom	
B. Public Services	25
1. Education	
2. Other Public Services	26
:	
Chapter III: Kenai Peninsula Borough	27
Introduction	27
A. Infrastructure	
1. The Impact of Oil Revenue—the 1980 through 1985 Boom	. 27
2. Effects on the Quality of Life	
3. Effects on Economic Development	28
4. After the Boom	
4. After the Boom B. Public Services	
D. FUUNC SCIPICES	47

Chapter IV: The Northwest Arctic Borough	30
Introduction	
A. Infrastructure	30
1. The Impact of Oil Revenue—the 1980 through 1985 Boom	
2. Effects on the Quality of Life	
3. Effects on Economic Development	
4. After the Boom	
B. Public Services	

Appendix

Appendix A: List of Key Informants

List of Tables

Table I.D.1	Full Assessed Property Value 1975 to 1995 (millions of dollars)	15
Table I.D.2	Real Full Assessed Property Value 1975 to 1995 (millions of 1995 dollars)	16
Table I.D.3	Condition of Alaska's Commercial Banks 1975 to 1995 (000s of Dollars)	19
Table I.E.1	Alaska State Council on the Arts Appropriations, 1975 to 1995	21

Introduction

A. Scope of Work

This report, "Institutional Profile Analysis of Local Governments and Economies" focuses on the effects of oil revenue on infrastructure development and the provision of public services during the period from 1975 through 1995. Rather than a rigorous quantitative study, this "institutional profile analysis" is a compilation of interviews with Alaskans who have first-hand knowledge of the effects of oil revenues on local governments over the last two decades. These "key informants" include mayors, city managers, representatives of tribal organizations and government agencies, and many others (a list of key informants is provided in the appendix).

The interviews are supplemented by secondary data in some instances, but the methodology is one in which informal questions produce opinions, impressions, memories and perceptions that are not necessarily documented or corroborated.

This report attempts to identify how changing oil revenues affected local government services and infrastructure. The following types of questions are addressed:

- Were facilities constructed with oil revenue that would not have been built in the absence of oil money?
- Have local governments had trouble maintaining and operating facilities built with oil money?
- How was the quality of life affected by infrastructure and services funded with oil money?
- How did local governments adjust to declining oil revenue during the 1986-90 period?
- What role did declining oil revenues have in the recession of 1986-90? Were there contributing factors?

Several key informants noted the difficulty in attempting to separate the effects of oil money from other events, even while acknowledging that those events may have been prompted by, or directly related to, oil money. The following example illustrates the point. The Alaska Native Claims Settlement Act (ANCSA) culminated a long process of negotiations between Alaska Natives and the federal government regarding aboriginal land claims. Negotiations were influenced by the State land selection process and industrial development that had been increasingly affecting Native lifestyles, cultures and resources, but were brought to a head by the potential development of the North Slope oil fields and the Trans-Alaska pipeline. ANCSA extinguished aboriginal claims to all of Alaska in exchange for title to nearly 44 million acres of land and nearly \$1 billion.

While it can be argued that a desire for oil development prompted ANCSA, it can also be argued that ANCSA permitted oil development. Either way, ANCSA had significant cultural and economic impacts that are unrelated to State oil revenue. These impacts include the formation of regional and village corporations that changed Native government, employment, economic participation and incomes. ANCSA allowed development of timber and mineral resources and land itself, and established institutions that use State and federal money to provide health, education and social services to Alaskans.

This is just one example of the many complexities involved in addressing the relationship between oil revenues, economic development and local government services. Despite these complexities, this key informant exercise is useful in establishing a broad understanding the remarkable socioeconomic change brought about directly or indirectly—by oil development in Alaska.

Important background information is provided in the Volume 1 report "State Oil Revenues and Local Governments." That report presents detailed capital projects expenditure data as well as selected operating budget data for the period 1975 to 1995. To summarize, during this period, State oil revenue increased from \$230 million in 1975 to \$5.7 billion by 1982 (both figures are in 1995 dollars). The increase was the result of oil flow from Prudhoe Bay. Both production and price of oil roughly doubled from 1978 to 1980, providing unprecedented revenue and development opportunities for the State. Six years of increasing oil production and relatively high oil prices were followed in 1986 by oil's sudden drop to 1978 price levels. State oil revenue dropped nearly in half and Alaska experienced a recession from 1986 to 1990. The economy as a whole has been fairly stable since 1990; although both the fishing and timber industries have declined, trade and service expansion (due in part to tourism development) have offset those declines.

B. Report Organization

Chapter I provides a statewide perspective on some of the public policy issues that affected local governments in Alaska during the 1975 to 1995 period. Chapter II, III and IV are area-specific analyses (Municipality of Anchorage, Kenai Peninsula Borough and Northwest Arctic Borough, respectively) and are divided into two sections: infrastructure and public services. Within these subsections are discussions of the impact of oil revenue fluctuation on quality of life, economic development, real estate markets, transportation infrastructure development and other topics.

Chapter I: An Overview of State Government Policy Issues 1975-1995

Introduction

The purpose of this chapter is to set the stage for the local-level analysis that follows in Chapters II through IV. In many instances, the effects of rising and then declining oil revenue on local governments were a function of changing statewide policy. This chapter identifies some of the key policy issues that affected local governments in Alaska and the services they provide. A range of infrastructure and public service issues are addressed here, under the general subheadings of Public Services, Utilities, Transportation, Housing and the Arts.

A. Public Services

1. Education

Both capital and operating funding for education have been heavily influenced by oil revenue.¹ However, the period of study also encompasses several policy and fiscal changes that are less directly related to fluctuations in oil revenue but that are important to understanding education funding, municipal debt and infrastructure development in Alaska.

School Debt Reimbursement

City and Borough school districts benefitted from a school debt reimbursement program that assisted in retiring municipal bonds issued for school construction. The debt reimbursement program was established in 1970, soon after the State received \$900 million from North Slope oil leases. Rapid population growth (driven in part by oil development), and consequent need for additional schools, caused debt reimbursement to go from less than \$10 million annually in the mid—1970s to over \$100 million in 1986.

The school debt reimbursement program made voter approval of school bonds easier. It also may have prompted some municipalities to build schools that were more expensive than would have been built with strictly local funding. In fact, laws and regulations were changed over the years to prevent abuses, especially related to swimming pools and other "non-educational add-ons."

Additionally, some school districts (including the Kenai Peninsula) had excess school capacity as the oil boom ended (around 1995). However, excess capacity can be attributed to the rapid (and, some claim, unforeseen) decline in population growth as the boom ended. There are no blatant examples of excess capacity in a wasteful or abusive sense. There is also no pattern of converting existing schools to other uses in order to take advantage of the debt reimbursement program. Program abuse was minimized by a combination of municipal contributions to projects and Department of Education oversight regarding space requirements.

In the 1986-87 period, faced with rapidly growing program costs and rapidly declining revenues, the legislature placed a moratorium on new debt reimbursement effective in 1988 and attempted to end the program permanently in 1990. By 1993, oil prices were up, the state's recession was over and population growth was again exerting pressure on school capacities. The debt reimbursement program was reinstated with some restrictions in 1993.

The correlation between oil revenue and school debt payments is complicated by the fact that the years of declining oil revenue were also years of declining population in many areas of the state. The need for school construction subsided as population growth subsided (or even reversed). The conclusion is that the linkage between school capital funding and oil revenue is indirect as well as direct; when oil revenue declines, population growth slows so that fewer new schools are needed.

¹ This discussion is limited to primary and secondary education, which is often referred to as "K-12." Funding for the University of Alaska was also affected by oil revenue, but the University system can be considered a statewide institution. The focus of this study is local institutions and economies.

Other Capital Expenditures Issues

Molly Hooch: The Molly Hooch agreement, which assured operation of schools in Alaska's small communities, provides an example of State policy tied to oil revenue. Adjudication of the case was avoided when some legislators agreed to support an increase in oil taxes in exchange for an agreement to spend a portion of the tax receipts on school construction in small communities.

This demonstrates that oil revenue—or the promise of oil revenue—influenced how money was spent as well as how much money was spent. This distinction applies to all public services and infrastructure development, including the education policy changes discussed above.

State Grants for Education: In addition to the debt reimbursement program, some urban districts also received state grants for school capital projects. Grants are not included in the capital spending reported under the School Debt Reimbursement Program. The distribution of state grants to urban areas appears to depend to some extent on political power, but the availability of funding parallels oil revenue. Grant amounts to each geographic area of interest are reported in sections on the specific communities.

Regional Education Attendance Areas: In the mid-1970s, Alaska adopted a Regional Education Attendance Area (REAA) system that incorporated rural schools formerly operated by the Bureau of Indian Affairs (BIA). Acting as the "Local Assembly" for the unorganized borough, the State paid all school capital and operating costs of the REAAs. The Northwest Arctic REAA received capital grants of \$2.6 million in 1983, \$2 million in 1985, \$5.4 million in 1986 and \$0.4 million in 1987. The REAA became the Northwest Arctic Borough School District during FY87 upon formation of the Northwest Arctic Borough.

Urban school districts are funded by local property taxes and state foundation funding. REAAs have no taxation authority therefore all funding comes from the State.

2. Operating Costs

Oil revenue affected state aid for school operations in a number of direct and indirect ways. The reader will recall that State aid for school operations is based on the number of units in each district. Units are defined as groups of students, with the group size smaller in small schools in order to compensate for dis-economies of scale. Every unit is funded at the same level, which is set by statute.

Before the education foundation formula was modified in 1988, urban districts could contribute to school district operating budgets and generally selected property tax proceeds for that purpose. Districts were, however, not required to contribute to school operating costs until the 1988 rewrite of the foundation formula.

The addition of required local contributions (for urban districts only) complicates the relationships between State oil revenue and the flow of State funds to school districts. Until 1988, State education costs depended primarily on the unit value and the number of units. The unit value increased by about five percent annually from 1971 to 1977 while inflation was about 7.6 percent annually. Inflation declined to about 7.1 percent annually during 1978 to 1983, but the unit value increased by about nine percent annually. Although the relationship between inflation and unit value increased faster (especially after accounting for inflation) after oil revenue began to flow.

Coupled with population growth fueled by increasing State spending, the increasing unit value caused State education costs to soar. As oil revenue began to decline in 1984, the unit value remained at \$42,000. However, population continued to increase, so that State aid for education continued to grow at the rate of (student) population increase.

The 1988 formula rewrite raised the unit value to \$60,000, but that change was accompanied by changes in retirement program funding and local contribution requirements so that State costs were not increased to the extent indicated by the higher unit value. Under the revised formula, as required local effort increases, State foundation aid decreases by an identical amount to maintain a constant level of basic funding. Similarly, as property values (and required local effort) fall, State foundation aid increases by an identical amount.

While it is not possible to include all factors that affected education funding in this discussion, it is clear that the oil revenue decline contributed to the State's push to contain education costs. The fluctuation in oil revenue affected education funding in several ways.

- Because the huge decline in oil revenue (oil revenues hit bottom in FY1987 after peaking in FY1982) reduced total available revenue, education had more competition for funding and generated concern over the level of education costs and the rate of increase in those costs.
- Because urban districts' required contributions to education were dependent upon property values and because property values fell significantly during the 1986 to 1990 recession, a large portion of the "local share" of education costs shifted to the State during the recession.
- Because there is a two-year lag in property valuation (i.e., 1986 property values determine 1988 contributions), State costs continued to increase rapidly even as the recession slowed population growth and the unit value remained constant. Required local contributions fell from \$136 million in 1988 to \$98 million in 1991 and are not expected to return to 1988 levels until 1999.
- Although population began to increase with the oil price recovery in 1991, the formula applied (low) 1989 property values to determine the State share of education funding. By 1992, required local contributions had fallen to \$991 per student (a 35 percent reduction from the \$1,536 per student required in 1988). State aid for education (to urban districts) increased 35 percent during the same period (\$325 million in 1988 to \$439 million by 1992).

The continued increases in State aid for education during the recession and first few years of economic recovery undoubtedly contributed to the legislature's reluctance to raise the unit value. (The value was raised to \$61,000 in 1993, but has not kept pace with inflation.)

Although a fixed unit value may appear to affect all districts equally, REAAs can be particularly hard-hit. One consequence of the formula's treatment of required local contributions is that as urban property values fell, the legislature poured money into education but districts had no net gain from the additional state aid because the money simply offset declining required local contributions.

- From the State's perspective, urban districts shifted costs to the State as property values declined. The increased costs worked against an increase in the unit value.
- From an urban district's perspective, increased State aid offset reduced *required* local contributions so the district had no net loss. In fact, urban districts can contribute more to education than is required. In 1988, urban districts contributed about \$350 per student (23 percent) more than was required. By 1992, total contributions were roughly double the required amount and have remained at that level since. The constant unit value pushed urban districts to make up for inflation by contributing more than required.
- From an REAA's perspective, a constant unit value means the REAA must absorb the effects of inflation because there is no option for local taxpayer contributions to offset inflation.

During the 1990 to 1995 period, a recovery in property values increased required local effort to \$113 million in 1995 (compared to \$105 million in 1990) which reduced State funding by an equal amount. The State continued to pay the costs of an increasing student population, but raised the unit value only in 1993, by \$1,000 (to \$61,000 per unit). Through 1995, the State made no major changes to education funding in response to the recovery of oil revenue.

One last issue deserves mention. While education is a major employer in every community, education funding is a particularly important source of jobs and cash in rural areas. The issue here is not teachers, but classified staff such as instructional aids and maintenance personnel. While teachers frequently move to rural communities for a few years and then move on, classified staff are more likely to be long-term local residents. Most of the teachers who move to rural communities are from urban places geographically and culturally distant from the rural communities.

Compared to urban districts, REAAs tend to have a high ratio of classified staff to students. This provides local employment opportunities, the importance of which is amplified by the general lack of private sector development in small rural communities. Along with Power Cost Equalization and Permanent Fund Dividends, education funding provides examples of government money underwritten by oil revenue as a critical source of cash in rural communities. The emphasis on classified positions in rural areas is a longterm policy that does not appear to have been affected by fluctuations in oil revenue.

In summary, public education in Alaska has been significantly affected by oil revenues. School operating funding increased at an annual rate of about 9% per education unit between the years 1978 and 1983 (including the run-up and peak oil years). Starting with the decline in oil revenue in 1984, the rate of increase in education funding has declined and in fact has not kept pace with inflation. Similarly, school construction was supported generously during the oil-rich years, by the state's school debt reimbursement program. In 1988, due to declining oil revenue that program was placed on hold and was not reinstated until 1993 when revenues recovered and stabilized, at least temporarily.

3. Health and Social Services

There are other areas in which oil revenue was more influential. The oil boom provided money that enabled the State to respond to the long-term clamor for improved health facilities. State funds built hospitals in Petersburg, Cordova and Fairbanks, but not in Anchorage, the Kenai Peninsula or Northwest Arctic boroughs. The Teamster Hospital (later known as Alaska Regional Hospital and other names) in Anchorage was certainly the result of oil revenue, but is a private sector facility.

Oil revenue fluctuations do not appear to have played a significant role in shaping changes to public assistance or Medicaid programs. There were no significant program changes during the oil boom or in the following crash. The program changes in the early 1990s were less influenced by oil revenue than by 1) federal changes allowing two-parent families to qualify for AFDC (which increased costs and had a particularly high impact on families in rural Alaska) and 2) a change from a Democratic administration to a comparatively conservative Republican administration.

The State's major health care and public assistance expenditures are driven by federal mandates. The food stamp program uses only federal money, and neither it nor relatively low-cost state assistance programs are discussed here. The two programs that account for nearly two-thirds of the Department of Health & Social Services' budget are federal entitlement programs. Aid to Families with Dependent Children (AFDC) is by far the largest public assistance program, and those eligible for AFDC are also eligible for Medicaid, which is the largest health care program.

The State shares the cost of both major programs (with the federal government) and has some control over program costs. Program costs are also heavily influenced by economic conditions, especially by Alaska's situation relative to conditions in other states. The public assistance case load closely follows the Alaska unemployment rate, with a two-month lag.

When attempting to determine the impact of oil revenue on health and public assistance expenditures, the primary concern is not how well expenditures tracked the labor market, but whether the legislature changed program rules in response to oil revenues. The State can change income limits that determine eligibility for AFDC and can change the amount of benefits for which eligible families qualify. The State can exercise several coverage options under Medicaid.

During the oil boom, the State made no program changes other than in response to changes in the cost of living. As the boom ended, the legislature continued to fund the case load, which increased substantially. In the early 1990s, skyrocketing costs prompted elimination of automatic cost-of-living adjustments to public assistance benefits and a reduction of benefit amounts for one and two-person families.

The Indian Health Service (IHS) uses federal funds to pay for hospitals and clinics to serve Natives, and also provides operating grants. Neither capital nor operating grants is affected by State oil revenue.

The IHS service package has a few weak spots, notably adult dental care and drug and alcohol services. The State now provides mental health, drug and alcoholrelated services that did not exist before the oil boom. Although these services were certainly enhanced with oil money, they were retained when oil prices collapsed. Their survival is due, in part, to increasing awareness of social problems caused by substance abuse and by the availability of Mental Health Trust funds.

The State Revenue Sharing program includes categorical aid for hospitals and health facilities. That category was enriched during the oil boom, but total revenue sharing was reduced as oil revenue declined, so that State support for health facilities declined as well (see Volume 1 report).

B. Utilities

1. Sewer and Water

Fluctuations in DEC program funding are not consistent with oil revenue fluctuations. Funding declined in several of the oil-boom years and increased in 1987, which was a year of relatively low oil revenue. In the years since 1990, funding increased substantially as Governor Hickel pushed the village safe water program and for federal funding for water systems. The federal funding became available in 1992. State funding ranged from \$39 million to \$43 million in 1992 through 1994, then fell to \$25 million in 1995.

State water and sanitation projects were typically funded with bonded debt until after 1980. As oil revenue became available, the State substituted cash for bond proceeds.

There are three major State programs: the municipal grants and Village Safe Water programs are under the Department of Environmental Conservation (DEC), and there was a direct grant program through the Department of Administration.

The Village Safe Water program applies to all second class cities and to any community with a population between 25 and 600. The system installed depends upon the community and may be little more than a washeteria with a source of safe water. A pipe system is generally not feasible for a population less than about 400, but a community's system depends largely on the wishes of the community and what they can afford to operate. User fees are typically the primary means to recover operations and maintenance costs, but various communities use municipal assistance, state or federal revenue sharing money, sales tax proceeds or bingo proceeds to cover costs.

Although Communities are responsible for operations and maintenance costs of sanitation systems, DEC has 13 "circuit riders" that train local workers to maintain systems and offer technical assistance in about 150 villages. DEC also coordinates with the Department of Community and Regional Affairs' utility advisors and with other state and federal agencies. State funding for projects ranged from \$27 million to \$33 million annually from the early 1970s through 1980, then declined to less than \$11 million in 1982. Funding for municipal grants fell from \$23 million in 1980 to \$9.3 million in 1982 and \$4.6 million in 1983. Funding for the village safe water program declined from \$10 million in 1980 to \$0.5 million by 1983.

One reason DEC sanitation program funding is not highly correlated with oil revenue fluctuations is the legislature's move toward direct grants as oil revenue increased. Direct grants nearly displaced DEC funding in 1983, grew to over \$100 million in 1984 and 1985, then dropped to \$18 million in 1986 as oil prices fell. Grants recovered somewhat in 1987 but fell below \$10 million annually through 1990. Grants increased to an average of about \$15 million annually during years in which rural democrats were in the legislative majority, but faded quickly when urban Republicans gained control of the legislature in 1994.

Federal funding is also an important source of sanitation system funding in Alaska. The Indian Health Service (IHS) was the predominant source of federal sanitation funds in Alaska until 1983, when the Environmental Protection Agency (EPA) and Housing and Urban Development (HUD) began funding projects. HUD money generally goes to the IHS for sewer and water systems to serve HUD housing projects. In the Northwest Arctic Borough, the IHS is the predominant source of funds for sanitation systems, having worked with every community in the area. The flow of federal money is unrelated to state oil revenue.

2. Electricity

Rural communities benefitted from oil revenues through generator upgrades and the Power Cost Equalization program (PCE). PCE is a program that subsidizes electrical generation to reduce power costs paid by consumers (for more information, see the PCE discussion in the Volume 1 report). Without PCE, power costs would be very high in rural areas because fuel is much more expensive in northern and western Alaska communities than in other parts of the state. Fuel is one of the few commodities still shipped by barge to rural communities; most other items are flown in. Transportation and storage costs, along with relatively small volumes and high distribution costs frequently make fuel cost over twice as much in rural communities as in Anchorage. Before the oil boom, Alaska communities relied on a mix of sources for generating electricity. Anchorage and the Kenai Peninsula Borough relied primarily on natural gas from the Cook Inlet oil fields while most other communities used fuel oil. A few Southeast communities had hydroelectric sites. The primary impact of oil revenue on electrical infrastructure was the development of several hydroelectric sites.

Of the five dams constructed, only Bradley Lake serves a geographic area specified for analysis in this study. Bradley Lake provides electricity to Anchorage and, through interties, to the remainder of the Railbelt. The Susitna project consumed \$140 million in project analysis, but was not constructed. It was designed to provide electricity to the Railbelt.

None of the five hydro projects built with the help of oil money are great investments from the State treasury's perspective. Although lower electricity costs may encourage development, State recovery of investment is limited by the lack of statewide sales and income taxes.

Dams generally produce electricity at a lower cost then petroleum-fired generators, but require massive upfront investments and create massive additions to supply. Amortization of up-front costs can make rates unaffordable in the short-run unless the full capacity of the site is used at the outset. Oil money provided an opportunity to develop good hydroelectric sites that could provide electricity at (short-term) affordable rates only with State subsidies.

Electricity is now considered by many to be a necessity in rural communities. Beyond the convenience aspects, electricity is a matter of public health because it is required to operate sewer and water systems.

C. Transportation

Since 1988, Alaska has had no State program to supplement federal transportation funding, so that the State Department of Transportation and Public Facilities' (DOT&PF) expenditures on transportation infrastructure are typically limited to the match required to receive federal funds.

While federal funding has clearly been the long-term driver of transportation capital spending in Alaska, . State oil revenue funded several projects, including major road projects in Anchorage. State-funded projects tended to involve direct grants to local governments rather than going through DOT&PF. Because the oil money did not go through DOT&PF, the department's statement that there has been no State *program* for transportation funding is technically correct.

A review of federal programs provides a solid background of the transportation system in Alaska. Because each federal program is unique, funding for the three modes is discussed individually.

Alaska has traditionally relied heavily on federal funding for road, air and marine infrastructure to meet transportation needs. For each mode of transportation, federal funds are available for capital investment (construction, repair and enhancement), but generally not for maintenance costs (such as snow removal) and operating costs (such as staff required to run a ferry).

Each of the three transportation modes has a state match requirement, with the match for specific projects ranging from 50 percent to zero. Alaska's constitutional prohibition of dedicated revenue means that state matching funds for transportation projects almost always come from the general fund.

Allocation of funding to regions of the state was originally based upon road miles in the administrative regions. The five regions were consolidated into three regions in the 1980s, and Southeast, Northern and Central Regions got 20, 30 and 50 percent of total funding, respectively. In part due to perception that the Northern Region was getting an unfairly large share of funding, the regional allocation system was replaced by a more competitive system. The new system was implemented just as the 1975 to 1995 period of interest ended.

Transportation project expenditure data, by year (1975 to 1995) and location, is provided in Volume 1.

1. Roads

General Fund capital expenditures on roads were highly variable during the study period, but clearly peaked during the oil boom years. In 1979, the state spent \$26 million (in 1995\$) General Fund dollars on roads. The next year, spending jumped to \$158 million, then to \$227 million in 1980. After dipping to \$87 million in 1981, spending climbed to a peak of \$249 million in 1984, before falling to \$64 million in 1985.

Although the decline in oil revenue affected State road construction expenditures directly, the primary impact was on the maintenance budget, which declined rapidly in response to the decline in oil revenue. The maintenance budget did not recover as oil revenue increased after 1990. The State's response to a tightening budget has been to limit the number of road miles the State maintains. This has been accomplished by:

- Transferring maintenance responsibilities (and future capital improvement responsibilities) to local governments when possible, and
- Limiting the number of new road miles for which the State accepts maintenance (and future capital improvement) responsibilities. This is done by limiting acceptance of Forest Service roads and by focusing on improvements to existing roads rather than constructing new routes.

Roads typically connect the communities of Southcentral Alaska's Railbelt. In other parts of Alaska, separation of communities by water (in Southeast Alaska), rough terrain, tundra and/or substantial distance has encouraged air transportation (and marine transportation in Southeast) at the expense of road development. With regard to federal funding, the Alaska Marine Highway System is considered part of the road system.

The federal highway program allocates federal gasoline tax receipts to states for construction projects. Alaska receives far more federal highway funds than it contributes to the highway trust fund and is one of two states with no existing State funded road program.

In part, the lack of a State program is due to circumstances surrounding statehood. The federal government was responsible for all roads in Alaska during territorial days, and the full catalog of roads was retained as eligible for federal funding upon statehood in 1959. The result is that Alaska does not have a combination of local, county, state and federal routes as do most other states. Many Alaska roads eligible for federal funding, including major corridors in Anchorage, would likely be classified as local roads in other states.

Alaska started a State-funded Local Service Roads and Trails (LSR&T) program in 1971. By 1976, bonds totaling \$25 million were issued to fund the program, which had a rural emphasis and was designed to "get Bush people out of the mud" by constructing or improving roads that were not included in the federalaid primary highway system.

The LSR&T program received a total of \$25 million in appropriations in 1978 and 1980, then began phasing out in 1982. Because this phase-out is counter to expectations of increased spending as oil revenue began to flow, an explanation is warranted. As oil revenue increased, each house of the legislature was allocated one-third of the capital budget.² Legislators chose to fund many projects directly rather than go through established departmental programs. According to memoranda from the mid—1980s, DOT&PF policy was not to seek additional funding for the LSR&T program in order "to avoid duplication of services now being provided by legislative grants and special legislative appropriations."

The program was resurrected in 1984 but was open to first class cities and was driven largely by population. Facing continued budget cuts as oil revenue declined, DOT&PF again began program phase out in 1986. By its final year (1988), the program had spent \$65 million on roads, trails and erosion control projects. The program covered over 400 projects in 95 percent of all Alaska villages.

² During the peak oil revenue years, the legislature developed a policy in which one-third of the capital budget was allocated to each of the legislative bodies and to the Governor. Within the legislature, individual legislators had allocations that they could direct as they wished. Many observers of the legislative process noted that the allocation system destroyed the deliberative and public processes. Despite its public policy shortcomings, some consider the process to have resulted in little waste or misallocation of money; they say it was simply a system that allowed legislators to claim individual credit for obtaining money for their districts. Others point to convictions and indictments of legislators as evidence of corruption and waste that characterized the use of oil money.

While it is arguable that the State-funded LSR&T program died because oil revenue *increased*, it is more accurate to state that funding was diverted (from the program but not necessarily from the types of projects funded by the program) during the boom years and was not replaced when oil revenue declined. The consequence is that the State no longer funds a program focused on rural roads and trails. One reason for the failure to reinstate funding for the program may be that projects that would have been candidates for LSR&T became eligible for federal aid in 1991.

2. Aviation

State general fund appropriations for airport projects increased during the oil boom and faded with declining oil revenue (see Vol.1, Parts 1 and 2). Many airport projects that used general funds (as opposed to State matching funds) were funded directly by the legislature. No significant appropriations of general funds in excess of the required match have occurred since the oil revenue decline in the mid—1980s.

Regarding operations and maintenance, the State owns over 100 airports and loses money on almost all of them. As for surface transportation, the primary impact of oil money is on the maintenance budget, which was put under pressure as oil revenue declined. The impact of budget pressure included delayed up-keep on facilities, less-timely snow-removal, and in rare instances reduced hours of airport operations.

Air transportation services in Alaska are generally provided by private sector businesses that operate at publicly owned airports and use flight services and navigational aids provided by the federal government. This partnership is the model that applies throughout the nation. While private airports exist in Alaska, most airports used for public transportation purposes are publicly owned.

Federal airport grants for capital projects are available only to public sponsors of airports. Receipt of federal airport grants is contingent upon agreeing to numerous assurances including promoting competition among service providers and allowing public and commercial use of airport facilities funded with federal grants. Revenue from landing fees, leases or other sources associated with federally funded projects can be used for airport activities only. There is little incentive for private contributions to meet matching funds requirements because airport revenue cannot be used to provide a return on private investment or even to return the principle invested.

As for surface transportation, public-use airport capital costs are generally funded primarily by the federal government while maintenance and operations expenses are the responsibility of the sponsor. In Alaska, the sponsor is generally the State, especially for airports serving small communities.

The primary source of capital funding for airports is an excise tax on ticket sales. Tax revenue flows into the federal Aviation Trust Fund and is then allocated to states. Federal funding includes entitlements, discretionary funding and special funding. Aviation funding for Alaska also includes a significant amount (\$10.7 million annually in recent years) in "supplemental funding" for airports in small communities. While the law (49 USC 47114(e)) clearly intends this special provision to be an alternative method of apportionment, Alaska has received funding under both "normal" and alternative methods.

Entitlement and discretionary funding can be pooled within several categories, so that funding "earned" by a state-owned airport may be spent at any other stateowned airport in Alaska that is eligible for federal funding in that category. Where the State's "pooled" money is spent depends upon need, as determined by the Department of Transportation & Public Facilities and the political process.

The sponsor is generally required to contribute 6.25 percent to each project. (Terminal construction has a higher match requirement.) Generally, the State contributes half the required match for projects at airports owned by municipalities.

Despite the recovery of oil revenues after 1990, continued pressure on operations and maintenance budgets has prompted discussion of turning airports (and responsibility for operations and maintenance costs) over to communities, especially communities with alternative modes of transportation.

3. Marine Transportation Infrastructure

State general fund expenditures on dock and harbor construction increased sharply with the rise in oil

revenues. In 1979, \$6 million in general fund money was appropriated for dock and harbor construction (in 1995\$). Spending in 1980 jumped to \$30 million and continued to rise to a peak of peak of \$63 million in 1984. With declining oil revenues in 1985, spending on docks and harbors dropped back to \$9 million. Spending has ranged between \$3 million and \$20 million since then (detailed expenditure data is provided in Volume 1 of this study).

Ports and harbors have no federal assistance program parallel to highway and airport funding systems. Port and harbor capital projects are submitted individually to the Corps of Engineers for potential approval. There is a 20 percent state match requirement for construction projects and 50 percent match for studies.

Traditionally, commercial marine traffic in Alaska moves by either private barge line or the Alaska Marine Highway System (AMHS) ferries. Barge transportation resembles aviation in that the government operates no carriers. However, while the government builds airports, barge terminal construction has been largely left to the private sector; Bethel has the only stateowned port in Alaska. The State has traditionally funded harbor projects in Alaska.

Barge terminals tend to be privately funded partly because barge companies generally have uplands requirements, are often used only by a single company and because the State spends so little relative to marine infrastructure needs.

As with airports, the State has considered turning harbors over to local governments because budget pressures leave the State with insufficient money for maintenance, repairs and replacement. Unlike roads and airports, the budget shortage could be addressed by increasing revenue rather than by reducing expenditures. Options to increase revenue so that spending could meet harbor needs include complying with existing regulations and modifying statutes to bring berthing fees up to market rates. Money could also be raised via bonding or by increasing the state marine fuel tax. Alaska's marine fuel tax of 5 cents per gallon has not changed since 1977, generates over \$7 million annually, and is deposited in the general fund. In contrast to the highway fuel tax (which generates less than the amount required to match federal funds), the marine fuel tax generates about five times more than the State spends on port and harbor improvements.

4. Common Elements to Transportation

Federal funds are the primary source of funding for transportation capital projects and determine how most of the State general funds are spent. Federal funding levels were unaffected by fluctuations in state oil revenue.

During the oil-boom years, general funds were available for many transportation (and other infrastructure) projects. While much of the money went through the DOT&PF, a substantial portion bypassed the departmental prioritization process and was appropriated directly to municipal governments.

When oil revenue declined, the State continued to match all federal funds available but virtually eliminated spending on projects that were not eligible for federal funding.

Despite the spike in State spending permitted by the oil boom, Alaska did not build excessive projects. Transportation needs had existed for years but there was insufficient funding to meet the needs.

DOT&PF does not fund resource development projects, which are loosely defined as projects that are needed in order to develop land or resources. An example is the road to the Red Dog mine in the Northwest Arctic Borough. DOT&PF will consider improvements to "resource development" projects that expand to serve general transportation needs.

The major impact of declining oil revenue has been declining maintenance budgets, especially in real dollars.

D. Housing

In considering the economic impacts of the oil industry in Alaska, housing impacts are important for several reasons. Most important, oil revenue to state coffers made it possible for the state to offer below-market mortgage interest rates. Cheap mortgages, coupled with rapid population growth stemming from expenditure of oil wealth, led to a housing construction boom unprecedented in Alaska's history.

In fact, the State of Alaska's housing policies were a significant factor in the state's economic boom, and then bust, during the period from 1975 through 1995.

Although a recession is not typically linked with improved quality of life, the economic carnage of the housing bust helped improve most Alaskans' quality of life with respect to housing.

In 1970, 50 percent of Alaska households lived in homes that they owned. By 1990, home ownership had increased to 56 percent of households. During the same period, the average number of rooms per person increased about sixty percent in owner-occupied housing to almost two rooms per person. In renteroccupied housing, rooms per person increased 31 percent. The proportion of owner-occupied housing units lacking complete plumbing facilities³ fell from 22.6 percent in 1970 to 8.7 percent in 1990. In renteroccupied housing, units lacking complete plumbing facilities fell from 7.7 percent in 1970 to 5.2 percent in 1990.

Part of the improvement in housing quality came from the excess housing supply created during the boom in housing construction. In 1990, only 81 percent of all housing units were occupied, compared to 89 percent in 1970. The huge surplus supply caused a crash in housing prices. On average, this allowed families to move up the housing scale.

The crash in housing prices had a real downside, however. Many homeowners saw the value of their homes fall to well below the balance on their mortgage. People that had lost their job during the recession were unable to make payments and simply walked away from their mortgages. Foreclosures rose to an all-time high. Residential construction companies went broke and many construction workers were forced to leave Alaska to search for work.

1. The Housing Boom

The 1980-1985 construction boom in Alaska was a product of the State spending of oil revenues. Large increases in operating expenditures produced big increases in employment opportunities. These opportunities—plus a recession in much of the rest of the U.S.—drew thousands of wage-seekers from outside Alaska. Together with employment multiplier effects, State spending produced rapid population increases. Demand for housing and support services caused residential and commercial construction to jump.

The construction boom was intensified by State spending for capital construction and housing subsidies. In total, the rate of increase in construction was one that could not be sustained. At one point, projections of State spending were based on continued rapid increases in the price of oil that would have pushed its price over \$100 per barrel. Events soon proved such projections to be naive.

The late 1970's were a time of unprecedented inflation in the U.S. In Alaska, the average annual change in the Anchorage CPI (for all items) was 9.1 percent during fiscal year 1975 through 1980. Housing costs ignited and rose at an even faster 14.7 percent rate during 1979 and 1980.

In this kind of climate, home ownership made sense not just as a way to minimize housing costs or improve a family's housing amenities, but as a financial investment. Where else could the average person borrow \$150,000 or more to invest in a red-hot market, except from a mortgage lender? Rapid appreciation in asset value, combined with the high leverage (95 percent loan-to-value mortgages were common) made housing an unbeatable investment opportunity.

Housing demand was also stimulated by an element of panic buying. As interest rates spiraled higher and home prices rapidly increased, many potential home buyers saw themselves being priced out of the home they hoped to own. Their incomes, though they might be rising, were not keeping up with housing costs.

In a climate of heavy demand, including elements of speculation and panic buying, housing subsidies provided a strong impetus to the creation of excess housing supply. A subsidy sustained basic housing demand by keeping the income threshold for qualifying for a mortgage loan near where it had been before interest rates skyrocketed. But, subsidies and questions about their continued existence also fanned the flames of speculative and panic buying. The resulting increase in housing demand was a one-time effect that could not be repeated, unless even greater subsidies were subsequently provided.

The state subsidies were targeted toward low and moderate-income housing, including mobile homes. Only the federal tax exempt interest subsidy applied to

³ Complete plumbing facilities include hot and cold running water and at least one indoor flush toilet and shower or bath.

mortgage amounts above \$90,000. Still, the significant subsidy on the first \$90,000 and the ability of higher income households to more readily qualify for a loan, tilted AHFC's average loan amount upward. The median value of owner-occupied housing in Alaska in 1980 was \$76,300, according to the U.S. Census. The average sales price on homes financed by AHFC in fiscal year 1981 was \$96,167. The housing boom covered a broad spectrum of housing prices, from lower-cost condominiums to better and bigger singlefamily residences. Only very low cost housing, supplied by existing homes rather than new construction, did not participate in the boom.

The State had established an interest rate ceiling of 10 percent on the first \$90,000 of an Alaska Housing Finance Corporation (AHFC) mortgage loan in 1980. For veterans, the ceiling was nine percent. The rates on the portion of a mortgage loan in excess of \$90,000 were tied to AHFC's cost of funds borrowed in the bond market. These rates generally were about one percent less than national mortgage rates, due to taxexempt borrowing. See the Volume 1 report for a more detailed history of AHFC's programs and subsidies.

AHFC's average mortgage rate during 1981 through 1985 exceeded the average rate on its mortgages from 1975 through 1980. Yet, in 1981, residential building permits more than doubled, reversing a steady decline from 1977 through 1980. Permits more than doubled again the next year in Anchorage. Statewide, new residential building permits peaked in 1983 at over five times the 2,230 permits issued in 1980. In Anchorage, the 1983 peak was almost nine times the previous trough in 1979.

The average Alaskan saw home prices zooming and their personal income increasing as high inflation persisted through fiscal year 1982. If Alaska home buyers had not been insulated from the national antiinflation policy of record high interest rates, far fewer families would have met the income qualifications for a home mortgage. Many more would have balked at the extraordinary monthly mortgage payments they would have faced.

Instead, in an inflationary environment, subsidies provoked an excessive spurt of homebuilding. The regular AHFC subsidy relative to national mortgage rates reached almost 6 percent in 1982. Subsidies also accelerated the increase in the price of housing, both new and existing. For many households, the decision to buy a home hinges as much on the amount of the monthly mortgage payment as on the price of the house. If the interest component of the monthly payment is reduced by a subsidy, the buyer may tolerate a higher monthly principal payment. Thus, home sellers and builders captured a portion of the subsidy in the form of higher housing prices.

There was a strong sense in the industry that condominium prices in particular jumped to \$80,000, the maximum that could be borrowed at a rate that was subsidized to as little as 6 percent for low-income borrowers under another AHFC program, the Home Ownership Fund (HOF) Program.

Housing was an important force in the construction boom that extended through fiscal year 1986. In 1979, before the boom began, residential property constituted 72 percent of the assessed value of all developed property. But, through 1984, 82 percent of the increase in the real value of developed property came from residential construction. The remainder, 18 percent, came from commercial construction.

The statewide full value of assessed real property' in 1995 dollars reached a peak in 1986 of \$38.2 billion. The real increase in value almost equaled the \$20.3 billion full value of real property existing in 1979.

2. The Housing Bust

What could sustain a construction boom so torrid that it roughly recreated a state's existing private capital stock in seven years? The answer to this rhetorical question is "probably nothing." The real estate market began to soften in 1984 and was showing danger signs in 1985. A market correction would have been likely even without a decline in state oil revenue. When the State capital budget fell in 1986, there was a lot of money in the State construction "pipeline" that assured continued spending for several years (at a slower rate). The collapse in oil revenue pushed the real estate market over a cliff, but the market was already on the edge of a catastrophic collapse.

⁴ These real property amounts include a minor amount for vacant property. Otherwise, they consist of developed residential and commercial property. They exclude tax-exempt property and oil and gas property.

In four years (1986 to 1990), the total value of real property in the state had sunk back almost to the level it was at before the boom began. One year later, in 1991, the real full value of assessed real property reached its nadir, at \$21.1 billion, a 45 percent drop in value from the peak in 1986. By 1995, real property values in 1995 dollars were still barely ahead of where they were in 1979 before the boom started, 16 years earlier.

Some of this loss of wealth was a loss of what had been only paper gains in the first place. Only those who bought during the boom suffered losses, either realized or on paper. Unfortunately, this included thousands of households across the state, many of whom walked away from their mortgages.

Regardless of changes in value, it is clear that large additions had been made to the residential and commercial capital stock. Total housing units in the state increased from 154,171 in 1980 to 232,608 in 1990. commercial capital stock. Total housing units in the state increased from 154,171 in 1980 to 232,608 in 1990.

With the increase in housing stock, it is clear that the decline in assessed values has been due to price decreases. The nominal dollar value of assessed real property fell 40 percent from 1986 to 1989. This corresponds with AHFC's experience in selling foreclosed properties during the fourth quarter of 1989. AHFC's average sales price on foreclosed property during that period was 45 percent below the average loan balance at foreclosure.³

The bursting of the housing bubble produced great bloodletting among mortgage lenders. AHFC saw its delinquency soar from 3.38 percent of its number of loans in 1983 to 14.73 percent in 1987. During the period 1983 through 1995, AHFC foreclosed on 12,885 loans. By comparison, the most loans AHFC had ever held at any one time had been 48,340.

³ <u>Alaska Public Debt 1989</u>, Department of Revenue, State of Alaska, March 1990.

Table I.D.1Full Assessed Property Value1975 to 1995 (millions of dollars)

		Real Property		Personal Property Statewide	
Jan 1	Statewide	Municipality of	Kenai Peninsula		
		Anchorage	Borough		
1975	\$4,331.70	\$2,422.40	\$272.00	\$1,042.30	
1976	5632.7	3025.6	363.3	1414.7	
1977	6886.7	3634	658.9	1720.5	
1978	8487.5	4386.4	979.9	1768	
1979	11011.8	5586.3	1429.8	2035.6	
1980	12552.6	6474	1523.7	2207.3	
1981	13722	6827	1764.3	2887.6	
1982	17400.1	9249.7	2100.2	3414.1	
1983	18858.8	9169	3020.1	4313.7	
1984	21646	11087.6	2293.1	4758.5	
1985	24943.4	13212.2	2445.5	4941.5	
1986	30201.2	16809.1	3046.2	5274.1	
1987	24757.9	11768.6	3012.3	4887.8	
1988	20187.2	9009.9	2612.9	4353.7	
1989	18090.1	8005	2364.4	4326.3	
1990	18091.1	7782.7	2340	4672	
1991	18710.4	8276.3	2308	4215.7	
1992	19668	9121.9	2360.6	4370.2	
1 99 3	20411	9545.1	2361.6	4418.5	
1994	21476.7	10099.5	2444.8	4695	
1995	22623	10576.7	2542.7	4301.1	

Notes: I. Full values from Alaska Taxable, Alaska Department of Community & Regional Affairs, various years.

		Real Property		Personal Property
Jan 1	Statewide	Municipality of Anchorage	Kenal Peninsula Borough	Statewide
1975	\$10,979.7	\$6,140.2	\$ 689.5	\$2,642.0
1976	12,888.3	6,922.9	831.3	3,236.9
1977	14,749.9	7,783.3	1,411.2	3,684.9
1978	17,154.4	8,865.6	1,980.4	3,573.3
197 9	20,296.2	10,296.4	2,635.2	3,751.8
1980	20,935.8	10,797.6	2,541.4	3,681.5
1981	20,989.5	10,442.8	2,698.8	4,417.0
1 98 2	24,783.2	13,174.4	2,991.3	4,862.7
1983	26,267.9	12,771.2	4,206.7	6,008.5
1984	29,018.8	14,864.1	3,074.1	6,379.3
1985	32,598.4	17,266.9	3,196.0	6,458.0
1986	38,243.4	21,285.2	3,857.3	6,678.6
1987	31,319.1	14,887.4	3,810.6	6,183.1
1988	25,404.4	11,338.4	3,288.2	5,478.9
1989	22,526.0	9,967.9	2,944.2	5,387.1
1990	21,718.9	9,343.3	2,809.3	5,608.9
1991	21,145.3	9,353.4	2,608.3	4,764.3
1992	21,401.7	9,926.0	2,568.7	4,755.4
1993	21,479.5	10,044.7	2,485.3	4,649.8
1 9 94	21,99 9.0	10,345.1	2,504.3	4,809.2
1 9 95	22,623.0	10,576.7	2,542.7	4,301.1

Table I.D.2Real Full Assessed Property Value1975 to 1995 (millions of 1995 dollars)

Notes: 1. Full values from <u>Alaska Taxable</u>, Alaska Department of Community & Regional Affairs, various years, adjusted to fiscal year 1995 dollars using the Anchorage CPI, All Urban Consumers, All Items.

Many people who lost jobs in the construction collapse could no longer meet their mortgage payments. Others wanted to sell their homes due to relocation or other reasons. State housing policies were created and implemented to absorb much of the burden of the crash on homeowners. These policies helped many home owners but many others still experienced financial difficulties during the 1986-90 crash or long after it was over.

The losses to households from the crash were in many cases quite onerous. But, in terms of total economic losses, households generally incurred a minor portion. Their losses, excluding paper profits, were usually limited to the down-payment of 5 percent to 10 percent of purchase price, plus a small amount of principal amortization. AHFC lost another 40 percent or more, four times the losses of the borrower.

AHFC created a number of refinancing, extension, and assistance programs for existing borrowers who wanted to stay in their homes. Those who wanted to sell their homes usually faced a sales price far below the amount they owed on their mortgage. AHFC pursued judicial foreclosures when it made economic sense. But, often the corporation allowed borrowers to relinquish title and turn in the keys with no legal obligation to pay deficiency balances (at least one key informant, however, reported that many people did know about or take advantage of the programs available).

AHFC could be so generous in part because various mortgage insurance arrangements and federal agency guarantees limited AHFC's losses on many mortgages in its portfolio. For fiscal years 1985 through 1995, AHFC's provisions for loan losses totaled \$185,487,000. Yet, AHFC's financial losses were minor in terms of \$12 billion economic loss in real property value between 1986 and 1989 (see Table I.D.2).

AHFC easily absorbed the losses because of its enormous equity capital. On June 30, 1989, AHFC's equity stood at \$1,386,546,000. The State had contributed over \$1 billion in capital to the corporation. Those contributions were made possible by oil revenue.

As a state agency, AHFC grappled with the housing crash from a political standpoint as well as a business one. Undoubtedly, some judgements that could have been obtained against borrowers would have been uncollectible and some collections would have been less than the costs of obtaining judgments and collecting balances due. More importantly, there was a political view that AHFC policies were responsible for the collapse and that AHFC was obliged to bail out borrowers and the housing industry. By deferring payments, providing assistance, and absorbing losses, AHFC provided another large subsidy to Alaska home buyers, the housing industry, and the economy in general.

AHFC also came under pressure from the housing industry—realtors, construction contractors, banks, and other mortgage lenders—to support housing prices by taking foreclosed properties off the market, or at least engaging in only "orderly" dispositions of the homes it held through foreclosure. AHFC was the focus of attention because as of June 1987, it held approximately 62 percent of all residential mortgages in the state.⁶ It was also the mortgage lender most susceptible to political pressure. AHFC resolved its policies in favor of the corporation and the economy taking their losses. But, by the time the debate was over and the development of the management capabilities to dispose of such a large volume of properties had taken place, the market had largely stabilized anyway.

The other secondary market mortgage lenders or guarantors, including the Federal National Mortgage Association (FNMA), the Federal Home Loan Mortgage Corporation (FHLMC or Freddie Mac"), and the Government National Mortgage Association (GNMA), also experienced loan losses. Their vast size and national diversification generally immunized them from serious harm.

An exception was the private mortgage insurer MGIC. Its losses caused it to file bankruptcy. The bankruptcy proceedings resulted in another corporation taking over its assets and liabilities, including AHFC's mortgage insurance claims.

The housing market in rural Alaska did not experience the degree of price appreciation or the collapse that hit urban areas. AHFC was not active in rural areas. But, similar programs were offered through the Department of Community and Regional Affairs (C&RA). In some rural areas, particularly those more tied to the cash economy, such as Nome, C&RA financing did result in a less severe housing boom and bust. But, in many of the smaller villages, despite the availability of advantageous financing, rural Alaska never eliminated a "financing gap" that has limited the supply of homes.

Decent, safe, sanitary homes are not generally affordable in rural communities. Because of limited incomes and small markets, the fair market value of homes—in terms of rental income potential—is about

⁶ <u>Alaska's Economy and Housing Market, Final Report</u>, Scott Goldsmith et al, Institute for Social and Economic Research, University of Alaska Anchorage, October 1987.

one-third the cost of construction. In addition, wetlands classification and land ownership by governments and ANCSA corporations limit the availability of private land suitable for building.

A significant portion of housing in rural Alaska was owned or subsidized by public housing agencies going into the 1986-90 crash. The Alaska State Housing Authority (ASHA), with HUD money and proceeds from ASHA bond issues, constructed much of the housing in rural Alaska. The State did not provide any significant funds to ASHA for its low-income housing programs. Only after ASHA merged with the AHFC on July 1, 1992 was any State oil money involved in low-income housing programs of the type ASHA formerly provided. Such programs continued to rely to a large extent on HUD and other non-State agencies and bond proceeds.

Evidence of the lack of a rural housing boom during the oil boom is provided by the development of the Red Dog mine, which coincided with the end of the oil boom. Because of low housing stock, some mine personnel commuted from Anchorage. In those towns or villages where surplus housing did develop, the psychological impact of the statewide housing bust exacerbated declines in housing prices and prolonged the hiatus in new construction.

In summary, the oil boom ended with no surplus housing stock in most rural communities. The oilboom period affected construction of state projects but had little impact on housing supply or price, except in those areas more closely linked to the cash economy.

3. Alaska's Banking Sector

In contrast to AHFC, the Alaska banking sector was devastated by the real estate crash. Alaska commercial banks had net loan losses of over \$400 million during 1985-90. They had aggregate net income losses for three years in a row, reaching over \$200 million in losses 1987. The result was a rapid consolidation of the industry that cut the number of banks almost in half. During the last half of the 1980s, four banks in financial distress merged with others as the result of negotiation. Six failed and were merged with assistance from the Federal Deposit Insurance Corporation (FDIC). The number of bank branches or offices in the state shrunk by 23 percent.

The banks' hemorrhaging undoubtedly stemmed more from commercial loans than residential loans. In 1986, their total 1 - 4 family residential mortgages totaled only \$347 million. This was a minor 11.6 percent of their total loans and leases. The banks' percentage of loans in residential mortgages over the period 1975-95 mirrored in inverse fashion the changes in AHFC's percent of the mortgage market. AHFC's share of the mortgage market rose and fell with the creation and phase-out of its interest rate subsidies.

The banks' delinquent loans, residential and commercial, reached a dollar peak of \$203 million in 1986 (6.8 percent), and a percentage peak of 7.6 percent two years later (\$166 million). Bank deposits peaked in 1986 at just over \$4 billion, before bottoming out at about \$3.4 billion in 1989. Loans fell much further—from \$3.1 billion in 1985 to \$1.7 billion in 1989. This dropped the loan to deposit ratio to 51 percent, the lowest recorded during the entire 1975 to 1995 period.

The consolidation left three main banks that had statewide branches. Only one of these had an interstate network. The two purely domestic Alaska banks were viewed by many as having extremely conservative management. Some felt that they were failing to lend to creditworthy business opportunities. One was even written up by federal regulators under the Community Reinvestment Act for failing to make sufficient efforts to make loans in the communities they served.

For banks with no diversification outside the state, a greater degree of conservatism could be expected. And certainly there were lessons to be learned from the financial cataclysm that had just occurred. But, probably the most important reason for a decline in new lending by banks was the tremendous excess capacity in commercial property and business activity created by the crash. There were simply few, if any, new development projects being undertaken.

Savings institutions in Alaska were hit even harder than banks. Their smaller size, lack of interstate diversification, and greater concentration of loans in 1-4 family residential mortgages—54 percent in 1984—made them more vulnerable than banks. The number of institutions plummeted from six in 1985 to 2 in 1989. They recorded an aggregate net loss of income for 1986-89 of \$121 million. However, their total assets of \$680 million in 1985, compared to \$4.9 billion for banks, make them a footnote to the slaughter.⁷

⁷ <u>Statistics on Banking, Historical 1934-1994, Volume II</u>, Federal Deposit Insurance Corporation, August 1995.

Year	Deposits	Net Loans & Leases	Loan to Deposit Ratio	1 - 4 Family Residential	1- 4 Family as % of Net Loans &	Loans Delinquent	Loans Delinquent
1975	\$1,250,032	\$ 692,381	55.4%	\$170,288	24.6%	NA	NA
1976	1,374,073	829,183	60.3	176,242	21.3	NA	NA
1977	1,518,727	1,008,524	66.4	197,594	19.6	NA	NA
1978	1,569,933	1,082,815	69.0	201,009	18.6	NA	NA
1979	1,564,010	1,052,355	67.3	175,522	16.7	NA	NA
1980	1,756,668	1,025,508	58.4	166,892	16.3	NA	NA
1981	1,924,186	1,094,878	56.9	169,816	15.5	NA	NA
1982	2,670,316	1,618,310	60.6	261,200	16.1	NA	NA
1983	3,166,300	2,161,200	68.3	303,800	14.1	NA	NA
1984	3,581,929	2,750,734	76.8	320,361	11.6	\$165,929	6.0%
1985	3,896,152	3,148,960	80.8	306,569	9.7	188,832	6.0
1986	4,065,322	2,988,874	73.5	346,775	11.6	203,497	6.8
1987	3,965,495	2,548,183	64.3	303,464	11.9	188,832	7.4
1988	3,747,807	2,197,509	58.6	350,188	15.9	165,929	7.6
1989	3,431,404	1,758,533	51.2	227,184	12.9	41,147	2.3
1990	3,494,089	1,929,260	55.2	279,493	14.5	63,908	3.3
1991	3,533,936	2,000,986	56.6	340,115	17.0	70,604	3.5
1992	3,603,546	2,112,025	58.6	403,766	19.1	36,263	1.7
1993	3,781,082	2,608,680	69.0	667,505	25.6	41,835	1.6
1994	4,043,987	2,717,539	67.2	561,336	20.7	45,726	1.7
1995	\$4,058,000	\$2,991,000	73.7%	\$606,000	20.3%	\$ 56,000	1.9%

Table I.D.3Condition of Alaska's Commercial Banks1975 to 1995 (000s of Dollars)

Notes: 1. 1975-94 figures from <u>Statistics on Banking, Historical 1934-1994, Volume II</u>, Federal Deposit Insurance Corporation, August 1995. 2. 1995 figures from <u>Statistics on Banking 1995</u>, Federal Deposit Insurance Corporation, April 1996.

E. The Arts

The State has directly contributed to the arts through two programs, the Alaska State Council on the Arts (ASCA) and the Percent for Art program. State funding for the arts has followed the ebb and flow of State oil revenues. State funding peaked in fiscal year 1983 at \$6.9 million (in 1995 dollars). By 1995, it had retreated to only 12 percent of that peak amount.

In the early years of the oil boom, the State also directly appropriated grants to various local art organizations or programs. Later, the State funneled all such money through ASCA. In addition, the State museum's budget and local government contributions to the arts have undoubtedly been more robust as a result of State spending and sharing of oil revenues.

ASCA's creation was not tied to the State's plethora of oil dollars, but its funding over the years certainly has been. The Percent for Art program has been more of a step-child of the oil boom. The State's feeling of wealth may have smoothed the passage of the State legislation creating it in 1975. Further, much of the construction spending from which the program got its share was tied to the availability of oil money in the State treasury.

ASCA receives appropriations of State general funds. ASCA distributes the State funds, as well as federal funds it receives, as grants to local arts organizations, programs, and individual artists. ASCA was created in 1966 to serve as a recipient for federal funding for the arts, available from the National Foundation on the Arts & Humanities. The Foundation was subsequently split into the National Endowment for the Arts and the National Endowment for the Humanities.

ASCA received a minor amount of grant contributions from charitable foundations. The amount of such independent grant contributions have never totaled more than \$15,000 to \$20,000 in any one year.

The difference between State and total funding is attributable entirely to federal funds received under different grant programs of the National Endowment for the Arts. These federal funds slowly increased in nominal dollars over the twenty-year period from about \$400,000 to about \$750,000. In real dollars, federal funding declined about 30 percent.

The Percent for Art program requires that one percent of State funds used for construction costs of office buildings, Alaska Marine Highway System ferry vessels, and other public facilities designed for substantial public use be spent for visual works of art located at, or as part of, the facility. The requirement for schools funded after September 1, 1977 is one-half percent. The percentage requirements apply to State funds granted to municipalities or other agencies for facility construction. No figures are available on the amounts spent under this program.

Table I.E.1Alaska State Council on the ArtsAppropriations, 1975 to 1995

	Nominal	Dollars	FY 1995 Dollars		
Fiscal Year	State	Total	State	Total	
1975	221,800	621,078	562,205	1,574,271	
1976	430,000	910,164	983,889	2,082,559	
1977	479,200	1,024,200	1,026,346	2,193,621	
1978	641,400	1,223,600	1,296,363	2,473,075	
1979	684,700	1,301,900	1,261,995	2,399,578	
1980	1,016,700	1,710,400	1,695,693	2,852,674	
1981	2,930,700	3,721,480	4,482,860	5,692,454	
1982	4,725,100	5,495,100	6,730,025	7,826,746	
1983	4,975,800	5,815,100	6,930,669	8,099,710	
1984	4,667,017	5,181,787	6,256,632	6,946,736	
1985	4,844,600	5,321,500	6,331,372	6,954,629	
1986	4,043,524	4,532,224	5,120,272	5,739,108	
1987	2,189,800	2,670,300	2,770,131	3,377,971	
1988	1,724,776	2,210,956	2,170,529	2,782,357	
1989	1,692,110	2,179,018	2,107,032	2,713,334	
1990	1,257,413	1,780,579	1,509,561	2,137,636	
1991	1,431,800	2,006,800	1,618,126	2,267,953	
1992	1,189,700	1,864,700	1,294,571	2,029,072	
1993	1,074,300	1,749,300	1,130,536	1,840,870	
1994	1,046,300	1,721,300	1,071,743	1,763,157	
1995	862,100	1,537,400	862,100	1,537,400	

Notes 1. Nominal dollar amounts provided by the Alaska State Council on the Arts.

2. Fiscal year 1995 dollar amounts adjusted by Anchorage CPI, All Items, All Urban Consumers.

A. Infrastructure

ł

The oil boom (1980 through 1985) contributed to placing Anchorage among the fastest growing cites in the nation in the early 1980s. Property values were also increasing rapidly, and the increasing wealth and population combined to promote demand for improved transportation, cultural, recreational and educational facilities.

The Sullivan Arena, Performing Arts Center, Egan Convention Center, library, museum, coastal trail, and numerous recreational fields and schools were built during the boom years. There were also major sewer, water, road and airport improvement projects in response to Anchorage's burgeoning population.

1. The Impact of Oil Revenue---the 1980 through 1985 Boom

There is no doubt that oil revenue contributed to Anchorage's building boom, and strong belief that some projects could not have been built without the sudden and massive availability of cash. Huge increases in property values increased the capacity to issue bonds, but a combination of the school debt reimbursement program and the availability of other state funds reduced the need to incur municipal debt.

If state funds had not been available, some projects may have been smaller in scope or delayed in favor of projects with a higher priority. Some may not have been built if individual bond issues had been required. From a political perspective, there were several groups supporting specific projects. With plenty of money to spend, along with a desire to make each constituent group happy, politicians found it difficult to say no.

No key informant could identify specific facilities (other than office buildings) that were built directly by oil producers. In general, oil companies contribute to the operations of nonprofit organizations; if they contribute to capital costs, they are usually just one of many donors.

There are several points that should be kept in mind as we look back at the oil era. While the oil money was important to development decisions, there was an attitude that the good times would continue with the impending construction of a natural gas pipeline. In addition, this was the opening age of "new federalism" in which responsibilities—but not necessarily funding for them—were shifted to the states. The municipality built trails, parks and recreation projects because there would have been little federal aid available for them. Perhaps most importantly, the projects were driven by the demands and desires of the citizens. Without oil money, population may have increased less quickly, thus reducing the demand for infrastructure. As it was, the facilities that were built all had constituencies, and the Municipality still had to set priorities.

There is no way to determine if bonds, federal aid or other sources of funding would have been sufficient to meet the demands of a smaller population with a less expansive view of the future. It is clear that municipal debt was much lower than would normally be associated with the rapid expansion of schools and other facilities. It is also clear that state oil revenue distributed to local governments took the place of issuing debt.

Despite the abundance of cash, there is little indication that money was wasted on projects that were excessive in nature or scale. Some facilities—the Eklutna water project and the Performing Arts Center—were identified as perhaps excessive in scale for the existing population, but not overbuilt when project life expectancy and population forecasts were considered.

City officials thought that the projects were generally well-conceived but not necessarily well-executed. Because there was a rush to build so many projects so quickly, there were some design flaws that were expensive and some mismatches of design firms and construction companies. For example, the Performing Arts Center was cited for poor planning and cost overruns related to poor project management, and still wasn't handicapped-friendly. The Sullivan Arena had design flaws that took \$25 million to fix. Also, there were some operating issues—the main library struggle with the branch libraries and the closure of the Alaska Repertory Theater, for example—that added costs or resulted in poor public perception of some projects.

However, the poor public perception does not reflect utilization of the facilities. All facilities are well utilized and no longer appear excessive. Sullivan arena revenues cover operating and maintenance costs. The Performing Arts Center generates about 40 percent of its budget through operating revenues and contributions, with the Municipality providing the balance of operating funds. Projects such as the coastal trail generate no revenue but are heavily used. Each facility built during the oil boom has a strong constituency, and even the most conservative informants believe that oil money allowed infrastructure to catch up to existing needs rather than get ahead of needs.

2. Effects on the Quality of Life

Several projects initiated in the boom years—the Performing Arts Center, Sullivan Arena, the library, coastal trail, museum, ski area, ball fields and ice rinks, to name a few—offered the people alternative (or additional access to) recreational and cultural opportunities. All was not positive—the Alaska Repertory Theater closed after the Performing Arts Center opened—but these opportunities generally improved the quality of life.

At a more mundane—but no less important—level, public service projects also helped make Anchorage a more livable community. Construction of several schools and expansion of the University of Alaska improved educational opportunities. Construction of shelters addressed needs of the homeless and runaways. Major road construction projects alleviated increasingly serious traffic congestion problems. Landscaping, sidewalks and bike trails improved neighborhoods.

Municipal government wanted a city that worked for people as well as for cars. While it would not be difficult to find people opposed to the growth that Anchorage struggled with, municipal leaders were proud of Anchorage's All American City status and increasingly cosmopolitan image.

3. Effects on Economic Development

The public meeting/performance centers and airport were frequently cited as projects that contributed to economic development as well as to the quality of life. The Egan Convention Center provided the type of facility required to attract national conventions and conferences. Similarly, the Great Alaska Shootout (a major basketball tournament that provides Alaska with national television exposure as well as attracting visitors) could not occur without the Sullivan Arena.

Airport development—particularly the opening of FedEx and UPS distribution centers—is an important part of the Anchorage economy. However, the linkage between oil revenue, airport development and economic development is relatively weak. Airport improvements did not depend on oil revenue (they used primarily federal funding), and much of the private development using the airport may be attributable to Anchorage's position on the great circle route from the Orient to the United States. In addition, the investment in private facilities took place after the boom, when lower labor costs made new facilities more attractive investments. On the other hand, passenger facilities have a stronger relationship to oil revenue (to the extent that oil money caused population to increase) and have contributed to Anchorage's ability to serve as a hub to rural Alaska and as a visitor destination.

Perhaps more important than any particular facility's contribution to economic development, the construction of facilities compounded into an oil-revenue-fueled construction binge that sustained a large workforce. Construction impacts no longer appeared to be temporary; the construction workforce created demand for additional housing and services. This feedback loop (or investment accelerator, in more technical terminology) contributed to the booming economy.

The rate of construction was not sustainable. When construction collapsed, the feedback loop reversed its effect and contributed to the recession that began in late 1985. While jobs were lost at a rapid rate (especially in the construction industry) and Anchorage real estate values dropped 40 percent in two years, population did not show the same dramatic rates of decline. As noted by Department of Labor economists, Anchorage made the transition from a "boom and bust" cycle to a more stable "service economy" with sufficient underlying strength to avoid collapse in the face of a major decline in one sector (construction).

A government paper written in 1988 argues that the oil price collapse began three months *after* the start of the recession and that declining oil revenue intensified the recession but did not cause it.⁸ Several economists noted that Alaska brought the recession upon itself; it was not caused by weaknesses in the markets for goods and services that Alaska sells to the rest of the world, but by State spending at an unsustainable rate and by State policies that encouraged overinvestment in housing.

Regardless of cause, the recession was intense but relatively short. Large scale construction declined throughout the remainder of the 1980s, but Anchorage property values began a slow recovery while employment recovered much more quickly on the strength of the service and trade sectors. The oil boom was a major stimulus to the development of the trade and service sectors. They had been traditionally a smaller portion of total employment than in other states and cities. The population growth during the oil boom created economies of scale and opportunities for import substitution that persisted after the boom. The Anchorage economy matured during the oil boom.

⁸ Erickson, Gregg, The Recession, the Real Estate Crash and Alaska's Economic Prospects, Division of Policy, Office of the Governor, March 1988.

In the 1990-95 period construction in Anchorage did not have an apparent connection with the oil industry or state spending of oil revenues. Through the late 1980s and 1990s trade and service sector development stemmed from tourism growth. The release of 1990 census data showing Anchorage's relatively high growth rate and high income levels spurred development by national retailers, including Walmart, K-Mart, Costco and others. More recently Anchorage has experienced a flurry of hotel construction activity.

The municipality—in fact, the state—is no longer so dependent upon oil revenue to sustain its economy. Overall employment growth through the 1990-95 period occurred while oil industry employmnet declined (see Volume 2, Part 3, Employment and Earnings). As evidence the waning dependence on oil, consider that oil revenue dropped about as fast and far in 1994 as in 1986, yet no recession followed that revenue decline. The economic stability in the 1990s may be attributable to a combination of budget reserves that help stabilize spending and to policy and spending decisions that no longer overstimulate the housing market or construction sector.

4. After the Boom

The rapid decline of oil revenue in 1986 put a definite end to the building boom that had begun to slow a year earlier. The revenue decline also raised concerns about the ability to maintain and operate facilities statewide and contributed to budget constraints in 1986 and 1987. Although the real estate crash and recession hit Anchorage very hard, the community did not face the degree of maintenance problems experienced in some parts of the state. While rural areas often lacked the tax base and the local knowledge to maintain and operate facilities and equipment purchased with state funds, Anchorage had both a large tax base and large, diverse labor force.

Still, Anchorage had its problems. Declining property values and a tax cap initiative constrained spending, so that road maintenance became an issue. Facility operations were not a serious problem, but maintenance was sometimes deferred. Financial problems would have been much worse if the municipal debt load had been higher.

Deferred maintenance remains an issue into the 1990s despite the increase in oil revenue and economic recovery. Several schools and roads need major repairs, but most building projects have been well-maintained.

The recession (1986 through 1989) did not end construction completely. Roads and schools were the major projects, but they used primarily federal funds and bond proceeds, respectively. In general, the facilities built during the boom have served their purpose well. The talk of infrastructure in recent years focused on replacing the jail and building new ball fields and parks.

The recession brought structural changes to the economy. Young, single males with high incomes dominated the construction workforce, which was cut in half over a very brief period. Unemployed construction workers tended to leave the state rather than work in other industries. This contributed to the real estate crash, which caused the banking sector to enter a tail spin. The effects of declining population and spending spilled into the service and trade sectors, but they were not hit as hard and soon recovered.

Some economists concluded that the oil revenue collapse contributed to the real estate crash and recession in Alaska, but that oil money was not the cause of the decline or of structural changes in the economy. The following factors support that point of view:

- The Anchorage real estate market began to soften in 1984 and vacancy rates were rising by 1985. Several builders were bankrupt before the end of 1985.
- The real estate crash and related financial institution problems were not limited to Alaska. This was the time of the national Savings & Loan crisis. The crisis had its roots in the (Tax Reform Act of 1986's) termination of several tax benefits for real estate. Previously, depreciation schedules, tax rates and "at-risk" and passive activity rules allowed real estate investments to provide adequate returns to investors despite a low or negative cash flow.
- The recession in Alaska coincided with economic recovery in most of the country. For many who came to Alaska during the boom and who lost their jobs in the crash, the timing was good to return to other states therefore there was a relatively quick exodus from Alaska, particularly in the construction workforce.
- Construction was overdeveloped and was the sector in which most of the job losses occurred. Although restaurants, hotels and some other businesses were "ahead of themselves" on the development curve, Anchorage's retail and service industries were still relatively immature. The trade and service sectors recovered quickly and continued to grow. This growth was not a "cause and effect" relationship; construction workers did

not take retail or service jobs nor did retail and service jobs replace construction jobs. The expansion of Anchorage's service and trade sectors followed a national trend.

- For most of those who did not lose their jobs during the crash, the primary effect of the recession was a paper loss on the value of their homes. This "wealth effect" may have contributed to reduced spending, but the quick recovery indicates to some informants that anxiety was a more important determinant of spending than was real estate value.
- The failure of Alaska incomes to keep pace with inflation is not limited to a short period. Real income of Alaskans has trended downward since 1980.

B. Public Services

While the State directed a large portion of oil revenue to infrastructure development, some oil revenue expanded State-provided services or increased assistance to local governments. In addition, there are strong linkages between infrastructure development and public services.

In Anchorage, public services were also influenced by property values, which swelled the municipality's tax receipts from 1980 to 1986, then declined rapidly. In general, Municipal employment expanded from 1980-1986, as municipal revenues and (State and municipal) spending grew. Anchorage had a "strong mayor" form of government, but created an executive team (cabinet) to improve its ability to cope with new demands on utilities, public safety, public services and finance.

As oil revenue declined beginning in 1985 and—more to the point—municipal property values tumbled in 1986 through 1988, Anchorage no longer had the revenue to maintain the status quo. Government employment ratcheted down through attrition and some layoffs. Anchorage began a period of economizing as it became apparent that cities would need to take care of themselves because State assistance and capital spending could not be sustained.

As the budget declined, there were many challenges with municipal relationships. Structural changes at the lower echelons—particularly with the municipallyowned telephone utility—led to struggles with unions and there were disagreements about where cuts should be taken. The Municipality created a high-level position to coordinate government affairs. Municipal changes are more difficult to link to oil revenue during the recovery period because a change in administration brought in a comparatively conservative mayor. While the economy turned around by 1990, municipal government didn't begin to grow until 1993.

To put the municipality's financial situation in perspective, consider that Anchorage survived the recession without implementing a sales tax. City government did economize, but was able to continue to provide services without using all available sources of revenue.

1. Education

Education is perhaps the service most affected by the oil boom and following recession. As noted in Chapter One, capital and operating funding for education were heavily influenced by oil revenue. From school-year 1975 (FY76) through 1980, Anchorage's student population decreased by nine percent (due to postpipeline job losses and out-migration) while funding increased by 52 percent. The increase in funding is attributable primarily to inflation, which was 50 percent during the period.

From 1980 to 1985, the student population increased by 15 percent while funding increased by 79 percent and inflation was 24 percent. The effect of oil revenue on education funding was significant, as emphasized by a ten percent (\$15 million) reduction in state aid during FY87 as oil revenue fell. The funding reduction put real per-student funding back to the 1980 level.

The foundation formula revision in 1988 left real perstudent funding only slightly higher than the 1987 level. In 1989, despite a reduction in student population and no adjustment for inflation, state funding increased by seven percent. This was followed by a 10 percent increase in 1990 with only a one percent increase in student population.

State aid was increasing rapidly in the face of low oil revenue. However, the increase was the result of declining property values rather than legislative intent. According to the foundation formula, required local contributions are subtracted from a school district's basic funding level to determine State aid. As Anchorage property values declined, required local contributions declined and were offset by identical increases in State aid.

The conclusion is that oil revenue influenced education policy and spending, but not always in a straightforward manner. Perhaps the most complex relationship is that State education spending (perhaps unintentionally) became counter-cyclical as property values fell. A two-year lag in reflecting property values in the formula delayed the impact of declining property values until 1989 and 1990. By 1991, student population and state aid were better aligned, increasing by three and four percent, respectively.

After 1991, increasing levels of required local effort (due to property value increases starting in 1989) caused State aid to increase at a slower rate than student population. From 1991 to 1995, student population increased by 13 percent while State aid increased by two percent.

Oil revenue has affected education funding not just through the level of appropriations in a given year, but also by shaping the foundation formula and by reflecting property values, which reflect the economy in general. The economy also influences population growth, which affects the number of schools required. The impact of oil revenue on school capital costs is more direct than the impact on operating costs.

In addition to the school debt reimbursement money discussed in Volume 1, Anchorage received school construction grants of \$17.1 million in 1983, \$1.7 million in 1989 and \$44.5 million in 1993. Those grants supplemented nearly \$350 million in bonded debt issued from 1975 to 1995.

2. Other Public Services

Municipal involvement in other services was generally less affected by the oil revenue cycle. Health care was historically provided by a military hospital, a Native hospital (both federally funded) and two private hospitals, one of which was built during the oil boom. There has been tremendous growth in the health care industry, some of which may be related to oil revenue.

Technological advances in Anchorage's hospitals were, in part, made possible by oil-induced population growth that provided economies of scale. Improved health care contributed to import substitution, which means that fewer people left the city to receive medical care. At the same time, airport improvements in rural communities allowed more people to go to Anchorage for medical care.

However, the Municipality was (and is) not directly involved in health services to a significant extent. Nor were health services in Anchorage affected directly and significantly by State expenditures of oil revenue.

The Municipality of Anchorage was also not a major player in housing. Until the mid-1980s, AHFC was the dominant force in the housing market. As AHFC policies and participation became less significant, the municipality's involvement increased, particularly for low-income housing. However, nonprofit organizations became the major players in the low-income housing market in 1990.

As noted in Chapter One, statewide appropriations for transportation infrastructure were greatly influenced by State oil revenue. Anchorage certainly had its share of projects during the oil boom. From a public service perspective, however, road maintenance (rather than road construction) is the issue of concern. Road maintenance remained adequate during the recession and into the 1990s.

Municipal employment declined from a peak of about 3,600 in 1986 to about 3,000 as the recession ended in 1990. Over half the jobs lost were at the Anchorage Telephone Utility. According to informants, the job loss did not cause significant deterioration of service.

Reported effects of oil revenue on the arts are inconsistent. Some individual organizations may have suffered after the boom and after the completion of the Performing Arts Center, but overall support did not diminish when the oil boom ended.

Chapter III: Kenai Peninsula Borough

Introduction

The Kenai Peninsula is south of Anchorage and separates Cook Inlet from Prince William Sound. Often considered "Anchorage's playground," the region is an economic force in its own right. Cook Inlet was an oilproducing basin before Prudhoe Bay construction began. The oil and gas industry not only provided jobs in the Kenai Peninsula Borough (KPB), but also contributed to Anchorage's economy by providing gasoline and natural gas at prices that encouraged business development.

The KPB's economy was (and remains) diversified, with commercial fishing, sport fishing and tourismrelated businesses well established before the oil boom. Population growth rivaled that of Anchorage, increasing 27 percent from 1970 through 1975. Anchorage population increased by 33 percent during the period. However, while Anchorage's population declined by about 15,000 upon completion of the Trans Alaska pipeline, KPB population continued to increase. From 1975 through 1980, KPB population increased by 19 percent.

KPB population increased at an annual rate of 10 percent during the oil boom years (1980-1985), compared to a four percent growth rate between 1975 and 1980 and a one percent growth rate for the ten year period between 1985 and 1995 (see Volume 2, Part 3, "Employment and Earnings"). As with the statewide economy, the economic growth during the boom years isn't attributable directly to high oil prices, but rather to the effect that high prices had on State revenue and spending. In addition, while Alaska was booming, the U.S. economy was experiencing a severe downturn. The migration of people looking to Alaska as a place to find a job accelerated the Alaska economy.

A. Infrastructure

1. The Impact of Oil Revenue—the 1980 through 1985 Boom

By one account of the boom years, money was figuratively "coming in faster than it could be counted." One official described an incident in which he received a note that requested an immediate response regarding how the borough would spend \$5 million to \$6 million that would be inserted in the State capital budget. There was little study of, or planning for, major projects and some decisions were made without much public or private discussion. The same key informant tempers that "spending spree" image by pointing out that, relatively speaking, the borough government did not receive a lot of cash from the State (with the exception of school debt reimbursement). Throughout the 1975 to 1995 period, the KPB's primary source of revenue was local taxation of the Cook Inlet oil and gas industry. Most tax receipts were used to pay off the local share of bonds for schools.

A significant amount of cash was available to cities within the borough. Several cities received state appropriations for infrastructure that (in nature or scale) were not driven by the market. For example, Homer received money for port development and Seward built a prison, major dock, and coal loading and ship repair facilities. In the opinion of key informants, these developments could not have happened without oil money.

There is agreement that most of the oil money was spent on basic infrastructure such as schools, roads and facilities that promote economic development. However, a number of projects were excessive in scale or poorly conceived economic development pipe dreams. Soldotna's Olympic sized ice arena was cited as an example of non-basic infrastructure, but informants point out that it is heavily used.

The Seward grain terminal and ship yard were cited as examples of a projects that may have been overly ambitious. However, informants point out that funding for the grain terminal was pulled before completion and that it became a coal loading facility.⁹ The shipyard in Seward was trying to compete with Ketchikan and Seattle, and closed because it was underused.

Some key informants emphasize that oil money wasn't wasted on "white elephants" but rather that the availability of oil money speeded development of projects that would have occurred in the future. When, if and how projects would have been built if not for the oil boom is speculation, especially with regard to the linkage between oil boom and population growth, and between population growth and the demand for infrastructure. However, one fact is indisputable: cities in the KPB ended the oil boom with substantial

⁹ Funding for the grain terminal was pulled when it became obvious that Alaska barley from State-subsidized agricultural developments could not be brought to world markets at competitive prices. The incomplete facility was converted to handle coal several years later.

infrastructure and little debt. Most cities within the KPB were able to garner enough State funding to remain debt free.

The borough government sold bonds that went beyond their practical bond capacity, mostly for school construction. Thanks to the school debt reimbursement program, the borough experienced no ill effects from its debt load. Key informants noted that borough bond sales were affected by politics. While school districts throughout the state were getting cash appropriations for school construction, KPB did not get cash because their representatives were in the minority. Given the rapidly increasing demand for school space, the alternative to direct grants was to sell bonds for construction and then be partially reimbursed by the State.

Other reasons for high construction costs for schools include 1) local control and 2) inability to predict school requirements accurately. As a second class borough, KPB did not have complete control of school facilities construction; the communities (more than the Borough) determined school size and amenities. The KPB has several communities with small schools that could have been consolidated to reduce school construction costs. In the early years, the State funded amenities (pools, auditoriums, etc.) that were expensive to build and maintain. The State tightened building requirements as debt reimbursement costs increased.

Regarding enrollment, Kenai had experienced several years of growth at a pace that required at least one new school per year. Given the lag between bond approval and the date a school can be ready for occupancy, it is no surprise that the KPB got ahead of the student enrollment curve when population growth slowed suddenly in the 1986 school year. A few schools were mothballed during the late 1980s until population began to increase and the schools were needed.

Oil money also funded projects other than the schools and economic development projects discussed above. During the five years just before the oil boom, less than \$7 million (in 1995 dollars) in general funds went to capital projects in the KPB. Over \$350 million (in 1995-value general funds) was pumped into capital projects in the borough from 1980 through 1986 (see Volume 1 for capital project spending details).

Of that \$350 million, one-third was for energy (a hydroelectric site) and 30 percent (nearly \$85 million) was for roads. Other major categories include docks' and harbors (\$23.8 million), parks and recreation (\$17 million), water and sewer (\$9 million) and aviation (\$7 million). Airport improvements can be attributed to the match required for the vast amounts of FAA money

available in Alaska. Kenai is an alternate landing site for the Anchorage airport and required upgrades to meet safety requirements.

2. Effects on the Quality of Life

The expenditure of oil revenue was seen as providing an opportunity to catch up on needed infrastructure as well as to build for the future. The disruption normally associated with rapid population growth was minimized in the KPB by improvements to schools, roads, hospitals and facilities that enhanced economic development and diversification. Key informants noted that transportation improvements offer not only direct improvements to quality of life through time savings and convenience, but also reduce the cost of living.

The Alaska Housing Finance Corporation (AHFC) was cited as having a more important impact on quality of life than did many of the direct construction projects. Oil money capitalized the program and permitted housing loan subsidies that changed the complexion of the state. AHFC unleashed the housing construction industry and generated affordable, quality housing.

3. Effects on Economic Development

Infrastructure developments supported the tourism and fishing industries in the KPB. Roads and airports were particularly important to tourism development. Improved access prompted strong increases in tourism, which in turn prompted additional infrastructure improvements. Docks and harbors also encouraged strong growth in water-borne tourism.

Docks and harbors also benefitted the fishing industry, but the growth in fishing was undoubtedly more closely tied to strong salmon runs and favorable market conditions than it was to infrastructure. Oil money was perhaps more important to the fishing industry as a source of financing private sector ventures than as a source of public infrastructure. Oil money capitalized the Commercial Fishing and Agriculture Bank and allowed the State to expand other fisheries loan programs. These sources of capital were extremely helpful to undercapitalized fish processors and harvesters.

To some extent, strength in the tourism and fishing industries probably lessened the impact of the oil revenue decline. Population in the KPB fell by 1.6 percent from 1985 to 1988, while Anchorage's population fell by 5.1 percent during the same period.

4. After the Boom

The recession ended the building boom, but the KPB

went through the recession in good fiscal condition. Several factors contributed to the borough's ability to weather the recession:

- The Kenai Peninsula Borough has a strong industrial tax base, especially in oil and gas production. This tax base propped up property tax receipts despite a substantial decline in residential property values.
- Bonded debt (other than for schools) was low because much of the money in the boom was cash appropriations from the State. The school debt reimbursement program was critical to the KPB. The borough was fortunate in that about 25 percent of the statewide debt reimbursement went to the KPB (which was home to about seven percent of Alaska's student population). School debt would have been an extremely heavy burden without the reimbursement program.
- The KPB is a 2nd class borough, which means the only major services are education and roads.
- The KPB reduced both capital and maintenance costs by building prototype schools. In the early 1970s, the KPB took over the school maintenance budget from the Board of Education. There are legal guidelines established for maintenance budgets, and long-term maintenance costs were reduced because KPB did not defer maintenance.
- State Revenue Sharing dollars were available to the KPB, but voters turned down a borough tax levy for road maintenance. Once the revenue sharing dollars were spent, there was no more money for road maintenance.
- Hospitals, emergency medical service and fire and police service are provided by service districts, so the KPB government is streamlined compared to 1" class boroughs. There are some disparities between service districts based on their tax base. For instance, the Soldotna Hospital is funded by Kenai, Soldotna, North Kenai, Tyonek and oil platform tax receipts, and a low mil rate can generate a lot of money. The Soldotna hospital has state of the art facilities. However, the Homer service district has a comparatively low tax base, and their hospital facility is quite a bit smaller and less modern than Soldotna's. Seward has little tax base and won't support a high mil rate. The city of Seward took the hospital over, but maintenance has become a divisive issue for the Seward community in the mid 1990s.

B. Public Services

As noted above, the KPB itself has very few powers over services. Most services (those other than education and some road maintenance) were provided by service districts.

During the recession, the KPB experienced budget pressure attributable to declining property values, especially residential property. Borough employment levels did not change significantly during the recession, partly because the borough did not provide a full range of services. As a 2^{nd} class borough, the public has to approve services and powers the borough would assume. Cash available during the oil boom (and disparity in communities' tax bases) combined to encourage formation of local service districts rather than expansion of borough powers.

As the recession hit, the mayor reduced the work week to four days, deferred or eliminated discretionary expenses and cut the 16-member assembly to 9 members. This significantly changed the representation by eliminating overlap between service districts.

Because the KPB contracted for road maintenance, they reduced contractual expenditures rather than the number of employees. The KPB also attempted to improve systems when possible. For example, KPB implemented one of the first graphic systems for tax assessments, which has been very effective and efficient.

Chapter IV: The Northwest Arctic Borough

Introduction

The Northwest Arctic Borough (NWAB) straddles the Arctic Circle to the East of Kotzebue Sound. Borough formation (in 1986) is attributable to the development of the Red Dog mine. As a home rule borough, the NWAB is responsible for education, taxation, planning and zoning. The state operates airports, provides social services (through contract) and provides police services.

The NWAB is the second largest borough in the state, yet has a population of fewer than 7,000. Over 90 percent of the residents are Inupiaq Eskimos. There are 11 communities in the borough. Three of them—Kotzebue, Kiana and Noorvik—were selected for analysis.

Kotzebue is by far the largest community, with nearly half the borough population living in the community. As the urban center of the borough, Kotzebue has the most developed private sector and cash economy. There is commercial fishing and processing in Kotzebue, and most of the federal, state and local government, school district, ANCSA Corporation, and health service jobs in the borough are in Kotzebue. Kotzebue developed as a trading center because of its access to the three major rivers that flow into the Sound. It remains the transfer point for ocean to inland shipping and is also the regional air hub. Though it has an urban character relative to the villages of the region, at least half the local livelihood is from subsistence fishing, hunting and gathering.

Kiana and Noorvik, the two other communities selected for analysis, are much smaller and have economies based primarily upon subsistence activities. Both are located on the Kobuk River 45 to 60 miles east of Kotzebue. Neither community has road links to other communities. Snow machine, small boat, plane and barge are the primary modes of transportation in the communities. As airports have improved during the past 20 years, most commodities other than fuel are flown in. Fuel remains the major item still shipped by barge.

There are few private sector jobs in either Kiana or Noorvik. Many residents find summer work at the Red Dog mine, in Kotzebue Sound commercial fisheries or as firefighters for the Bureau of Land Management/Alaska Department of Natural Resources. Construction projects offer another source of seasonal work. Although local government and the NANA Regional Corporation (the regional ANCSA corporation) pursue economic development opportunities, protection of the traditional lifestyle is an important development consideration. At the same time, employment and training of local residents is a priority, so residents can improve their ability to function in a cash economy while maintaining subsistence activities.

During the 1970s, the NWAB's population increased by about 100 people per year (less than two percent annually), reaching 4,800 by 1979. The growth rate jumped to about four percent during the oil boom of 1980 through 1985, then fell to less than one percent through 1990 and increased to about two percent during the early 1990s. Kotzebue and Kiana grew by about two percent annually during the 1970s, while Noorvik grew at only about 0.5 percent. Growth in Kotzebue was about three percent annually during the 1980s, with some of the growth as a result of migration from smaller neighboring communities. From 1990 through 1995, both Kiana and Noorvik grew more rapidly than did Kotzebue (detailed population data is in Vol. 2, Part3).

A. Infrastructure

"Major" projects in rural Alaska do not have the same meaning as in urban Alaska. The following comparison lends perspective to the discussion of infrastructure development in the NWAB. During the entire 1975 through 1995 period, general fund capital budgets affecting the NWAB were a total of \$235 million (in 1995 dollars). Anchorage's share of capital budgets reached \$350 million in general funds in a single year, and exceeded \$200 million in four of the six boom years.

There is also a huge difference in the ability of local governments to raise money. Neither the Borough nor any community in the borough has issued debt. Further, the Borough imposes no property or sales taxes. Both Kotzebue and Kiana impose sales taxes and the Red Dog mine makes payments in lieu of property taxes, but infrastructure development is strongly influenced by state and federal funding.

There are no roads connecting communities, so "infrastructure" generally refers to airports, sewer and water systems, local roads and trails, community facilities and bulk fuel storage tanks. From 1975 through 1977, less than \$1.5 million was spent on infrastructure in the NWAB. Most of that money was for a dock and senior center in Kotzebue. Kiana received \$20,000 in general funds for airport improvements and Noorvik received no capital funding.

Construction of schools and other buildings brought state spending in the Borough to over \$13 million in 1978. Additional airport improvements, local road improvements and energy appropriations kept spending over \$1 million in 1979. The relatively high levels of spending in 1978 and 1979 appear to be unrelated to oil revenue (see Vol. 1, Part 1).

The oil boom brought a massive increase in spending for infrastructure. Over half of all capital spending during 1975 to 1995 occurred during the 1980 to 1985 period. Some of the major categories are described below (all amounts are state funding in 1995 dollars).

Education accounted for one-quarter of the spending from 1975–1995, and half of that was during the oil boom. Kotzebue got \$16 million for schools during the boom, while Kiana and Noorvik continue to use schools that were built in the 1960s and early 1970s. Over \$22 million was spent on aviation, nearly all of it during the boom. All three communities of interest had airport improvements; Kotzebue and Noorvik received over \$3 million each and Kiana got \$400,000. Community assistance for various facilities, flood and erosion control, energy and sewer and water projects account for most of the remainder of state capital spending in the NWAB.

1. The Impact of Oil Revenue—the 1980 through 1985 Boom

Some key informants believe that little infrastructure would have been developed without oil money while others believe oil money simply permitted more rapid development of infrastructure that would have been funded by other means. Despite the apparent incompatibility of these opinions, further discussion uncovered some common ground.

Rural Alaska in general, and specifically the NWAB and communities within it, do not have the tax base or the financial strength of a cash economy to fund many construction projects. Therefore, little infrastructure development would occur if funding relied upon local financial effort. However, development occurred before the boom and would have continued—or accelerated—without the oil revenue increases of 1980 through 1985. The important points are:

- State and federal funding have driven infrastructure development throughout the 1975-1995 period; local financial effort has never been a significant factor.
- the state-funded Local Service Roads and Trail Program funded many rural erosion control and road enhancement projects before the boom years and probably would have continued to do so if the boom had not occurred.
- there was recognition that air transportation was critical to the health and safety of rural Alaskans and that rural airports needed to be further developed.
- sewer and water projects were also recognized as health and safety issues, and the state and federal funding for them were independent of oil revenue fluctuations.

Some projects—recreation halls and other facilities not related to health and safety, for example, probably would not have been built if not for the "excess cash" available during the oil boom.

Rural Alaska did not experience the full extent of the boom-bust cycle. Fewer projects of smaller scale (compared to urban areas) did not generate a construction workforce that anticipated an everexpanding economy. Projects were viewed as independent of each other and served the needs of the existing population rather than being designed in response to rapid population growth. There wasn't a population or housing boom in rural Alaska and consequently there was little reaction to the urban real estate crash. The rural infrastructure that was built during the boom was used in the same way (and by the same people) after the boom.

In short, there were no public projects funded with local debt or any source other than state and federal money. Although some projects used local labor, others used crews brought in by contractors. Several key informants noted that local jobs are important to the community and individuals, not only for the immediate cash they provide, but also because the training helps residents get other jobs.

It was also noted that rural representatives to the Alaska legislature carried considerable political clout. The "Bush Caucus" was successful in directing capital funding to rural regions, including the Northwest Arctic. Capital spending in the Northwest Arctic Borough, on a per capita basis, was impressive, even for Alaska in the boom years (see Volume 1 capital spending data).

Nevertheless, most of the investment in infrastructure was considered to be well spent. During the boom years, over one-quarter of state capital spending (in 1995 dollars) in the NWAB was for school construction, yet schools built in the 1960's are still in use. The fifteen percent spent on aviation during the boom is considered critical to the communities. Air is the major mode of transportation and many runways were dangerous before improvements were made. Another quarter of expenditures was for energy development, erosion control, roads and water and sewer systems. Projects of this type were considered necessary to bring communities up to minimal living standards.

Over two-thirds of the state investment in infrastructure during the boom are in the "essential" categories described above. There were no reports of excessive scale of those projects, but there was some concern that erosion control money could have been used more strategically and that projects were not engineered properly. A technique that worked in Kotzebue was applied in Noorvik, but the soils are quite different so that results were not as good as expected. The money available during the boom led people to expect quick fixes, but erosion control might be improved through long range planning and phased projects.

Grants for community facilities and other assistance received less enthusiastic endorsement. Agricultural projects administered by a non-profit association in the lower and upper Kobuk areas produced high quality vegetables, but the program died for lack of funding after 1986. This project was begun in 1978, before the oil boom.

Poor quality construction has made some facilities unsuitable for their intended use. For example, the recreation center in Noorvik is no longer open. The foundation was inadequate (poorly engineered and constructed) so the community now uses the center for storage. The Noorvik fire hall literally fell apart and is no longer functional. Heavy equipment purchased by Noorvik faced a similar fate.

Problems like those cited in Noorvik are not typical. In general, facilities built with oil money are still in use, but maintenance is frequently a problem. In some cases, maintenance issues were addressed with oil money. For example, the Noorvik city office building was built before 1980, but was weatherized and had the heating and plumbing systems upgraded. Before these improvements, the maintenance costs were prohibitive and there was some discussion of turning the building over to the National Guard and trying to find some funds to build a new building. The improvements reduced maintenance costs significantly and there are no longer problems handling maintenance costs.

Kiana, Kotzebue and other communities were more fortunate than Noorvik with regard to facilities and equipment. In general, facilities throughout the NWAB were appropriate in nature and scope, but maintenance has been a problem in many communities.

2. Effects on the Quality of Life

Improvements to air transportation were cited as having the greatest impact on quality of life in rural communities. Airport improvements enabled residents of outlying communities to take advantage of services available in Kotzebue, and in Anchorage and Fairbanks. Medical care for rural residents has improved immensely because of better air access.

Additionally, airport improvements have improved safety in general, reduced weather related problems and permitted larger planes to land. The improved air service reduced the cost of food and other commodities. Before airports were built or improved, all supplies were delivered in bulk by barge. The communities had a hard time storing these supplies. Only fuel comes in by barge anymore.

Other projects—recreation halls, fire halls, senior centers, vans for health assistance, improved sewer, water and electricity services, for example—improved the quality of life by improving safety and health, providing opportunities for recreational activities, increasing convenience and/or reducing the cost of living. Erosion control projects have protected public and private property.

From a social perspective, the oil boom provided opportunities to supplement the subsistence lifestyle with cash income. Communities used local help for construction projects when possible. Putting local people to work allowed them to learn the basics of construction while earning money. It also built a sense of ownership and knowledge that welfare payments are not the only route from a subsistence economy to a cash economy.

Key informants suggested that the impact of oil revenue on the quality of life could have been improved more if there had been more long range planning. Kiana and Noorvik city governments, however, were small and unprepared for the flood of money from the state in the 1980-85 period. The facilities built were generally useful, but could have been better planned and constructed.

3. Effects on Economic Development

Residents of the NWAB, and especially the small communities within it, continue to rely heavily on subsistence activities. However, as electricity, sewer and water systems and other amenities became viewed as necessities rather than as conveniences, the need for cash increased. Rural residents are highly dependent on federal and state programs and ANCSA Corporation dividends as a source of cash.

There are some seasonal jobs in fisheries, construction and fire fighting (and, more recently, in mining) but these jobs tend to be outside the small communities and are unrelated to oil development. Permanent positions tend to be in the school district, local government, and ANCSA corporations (including health care). These jobs also have little connection with the oil industry.

Key informants in the small communities noted that investments during the boom have not led to economic development or diversity in the communities. Other than fishing, there are few private sector jobs in small communities. Contrary to much of the Railbelt and Southeast Alaska, tourism in the small communities is virtually nonexistent.

Kotzebue has been more fortunate in terms of employment opportunities. Other than the Red Dog mine, Kotzebue has the only significant private sector economic activity in the borough. Kotzebue airport improvements contributed to tourism development and may have helped several businesses to develop. However, the airport improvements may have occurred without the oil boom.

Few projects during the boom can be classified solely as economic development projects. There was a proposal and apparently some funding for a sawmill project, but it was not built. Key informants did not know the history of the project.

Key informants do not see the Borough's economy as being closely related to oil. Although the oil boom resulted in construction of facilities that may not have been built without oil money, it produced no sense of an economy wide boom. Similarly, the crash had no major impact other than the end of a construction period. However, there was some belief that enough infrastructure had been built in these communities and that capital projects were not a real priority by the time the boom ended.

Simply stated, the economy did not experience a significant boom or a bust; it remained primarily a subsistence economy throughout the cycle. The Red Dog mine and formation of the borough offer further evidence of the NWAB's isolation from the oil revenue cycle.

The most significant economic development in the Borough is Red Dog mine. The mine is about 90 miles north of Kotzebue and holds some of the richest zinc deposits in the world. It is owned by NANA Regional Corporation and operated by Cominco, Inc. Its annual payroll is \$10 million to \$15 million.

For purposes of this study, there are several important points regarding mine development.

The Red Dog Mine prompted formation of the Northwest Arctic Borough. The borough formed in 1986, after the oil boom, because the mine offered a steady source of revenue. The oil boom did not provide sufficient incentive to form a borough. The mine allows the borough to operate without imposing property or sales taxes on residents.

Considerations in developing the mine included its potential negative social and cultural impacts. More specifically, creating jobs for local residents was a priority, but so were maintaining the ability of residents to live a subsistence lifestyle and minimizing the negative impacts of cash availability, such as alcohol consumption.

4. After the Boom

The primary long-term impact of infrastructure development in rural communities was not economic development, it was the necessity to generate cash to operate and maintain facilities. Opinions regarding the cost of maintenance—and the ability of communities to generate money for maintenance—sometimes vary. One point of agreement is that road and airport maintenance is not a problem for local governments. Road maintenance is a minor issue because there are few road miles and because snow machines are used heavily during the winter. Airports are operated and maintained by the State.

There is substantial disagreement regarding maintenance of other facilities. One key informant noted that communities seem to be doing a good job at

maintaining their facilities, but that it is very expensive to do so because fuel costs (for both heating and generating electricity) are so high. Also, even for buildings that are winterized, freeze-ups occasionally occur and can result in expensive repairs.

Other informants noted that some older buildings are not well suited to the climate. They also noted that the end of the oil boom reduced revenue sharing and municipal assistance funding. In response to reduced funding, Noorvik eliminated electricity in storage facilities, the recreation center and the day care center. These facilities have not been used as intended since the mid-1980s.

Noorvik appears to have a greater degree of difficulty with maintenance than do Kotzebue and Kiana. This may be partly attributable to lack of sales tax revenue in Noorvik.

The issue of maintenance costs did not suddenly appear at the end of the boom then fade with the economic recovery in the 1990s. The root of the problem is high fuel cost, and fuel cost has been high irrespective of oil revenue. The Power Cost Equalization program kept electricity costs in check for several years, but budget pressures have threatened the program since the mid-1980s. Without state support of electricity rates, Kotzebue and Kiana would join Noorvik in facing difficult choices as costs rise without an increase in revenue (additional discussion of the Power Cost Equalization program is in Vol. 1, Part 1).

There are many tales of improper maintenance resulting in system or facility failure in rural Alaska. While the stories are often true, lack of operating funding frequently contributed to the maintenance problems. For example, damage from freezing would be reduced if high fuel costs did not cause buildings to go without heat.

The process of electrification is typical of progress on maintenance issues. As generators were initially installed in several communities, electricity was not yet considered essential in many homes and systems may not have received the attention they required. The result was poor service and high maintenance costs. As people raised their expectations regarding standards of living, demand for electricity rose, as did the demand for reliable service. Breakdowns and power outages are no longer frequent because people are better trained and better understand how important electricity is to the community. Some communities have even established electric boards. Maintenance of utilities is now a high priority (see Volume 1 for additional discussion on the Power Cost Equalization program).

Rural economies were generally less affected by the oil revenue cycle than those of urban areas. Just as there was no significant population or employment boom as oil revenue increased, there was no significant bust when oil revenue declined. Part of the reason for stability in the NWAB may be the Red Dog mine, which began development just as the oil boom ended.

B. Public Services

There are two forms of government in NWAB communities. Traditional tribal governments were duplicated to some degree when the state effectively coerced communities to form municipal governments in order to be eligible for the Municipal Assistance and Revenue Sharing programs. These programs were the primary source of operating funds for local governments during the boom.

As Municipal Assistance and Revenue Sharing money decreased after 1986, some governments were hit harder than others. Borough formation coincided with the end of the boom and provided a replacement for State money. The Borough was formed so that it could impose property taxes on the Red Dog mine. Although no tax is actually imposed, tax authority allows the borough to negotiate payments in lieu of taxes. Eighty percent of the Borough's budget comes from the Red Dog Mine.

Borough staff provide planning services throughout the borough (except in Kotzebue, which does its own planning) but other services are limited by revenue. The borough government did not experience the oil boom and has had a small staff since its formation in 1986.

Kotzebue and Kiana have had few changes at the local government level, while Noorvik eliminated several positions in the late 1980s and early 1990s. Noorvik now has two police officers instead of four, the day care center was eliminated and some people lost their jobs, and city maintenance has fallen from five people to three.

Education is the top funding priority of the borough, and has been since the 1988 foundation formula revisions required local contributions by school districts in organized areas of the state. Neither the borough nor municipal governments play a major role in most other public services. Health care is provided through state and federal funding, and transportation maintenance is primarily a state function, particularly at the airports.

As noted in Chapter One, health care funding has been affected by oil revenue and by other factors. Oil money permitted the construction of a senior residence facility in Kotzebue and contributed to substance abuse programs. State funding for health care through the Revenue Sharing program declined as oil revenue declined. Airport maintenance in rural communities has not suffered as a result of the decline in oil revenue.

Utilities have been constructed with state and federal funds (with more money flowing in recent years for sewer and water projects) but are operated at the local level. The state has subsidized electricity for years, through the Power Cost Equalization program and its predecessors (see Volume 1 for additional information on the Power Cost Equalization program). Those subsidies survived the recession but have been under constant pressure and may soon be eliminated.

The federal government—through Housing and Urban Development (HUD)—has been a major player in the housing market. The AHFC was not heavily involved in rural housing during the boom. AHFC now plays a larger role in *financing* rural homes, but federal programs are far more important with regard to *providing* rural housing.

Federal programs have helped build about 250 homes per year throughout rural Alaska. The homes are typically leased (with a purchase option) to individuals, with lease payments based on the ability of the family to pay. Lessees are responsible for operating and maintenance costs, so that the location of new homes is determined by what people want and can afford as well as by the availability of land. Lease receipts are recycled, so that economic development contributes to the number of homes that can be built.

Appendix

List of Key Informants

Barker, Barbara, Alaska Housing Finance Corporation, Planning and Program Director Bowers, Paul, Director, Statewide Aviation, DOT&PF Cameron, Mark, Finance Director, Alaska Housing Finance Corporation Crawford, Larry, Past Anchorage City Manager (1978-81, 1990-98) Dennerlin, Chip, former Manager for Public Services & Intergovernmental Affairs, Municipality of Anchorage Donner, Jo, Research Analyst, Alaska Department of Labor Emerson, Lisa, Budget Chief, Department of Health & Social Services Fink, Tom, former Mayor of Anchorage (1988-94) Fried, Neil, Economist, Alaska Department of Labor Gillman, Don, past Mayor, Kenai Peninsula Borough Greene, Chuck, Mayor, Northwest Arctic Borough Hauck, Jim, Fiscal Analyst, Alaska Legislative Affairs Agency Holder, Tim, Coastal Management Planner, City of Nome (1981-86) Jeans, Eddy, School Finance Officer, Department of Education Keinheder, Jack, Senior Policy Analyst, Office of the Governor Kelton, Keith, Director, Division of Facility Construction & Operation, Department of Environmental Conservation Kinney, Ross, Past Chief Financial Officer, Kenai Peninsula Borough Kovark, Bruce, former Kotzebue City Manager McKinnon, Mike, Chief of Planning, Southeast Region, DOT&PF Morgan, Michael, Facilities Manager, Alaska Department of Education Ott, Martin, Chief, Planning and Administrative Services, Northern Region, DOT&PF Schaeffer, Pete, Director, Kotzebue IRA Council (past ten years) Scott, Mike, Kotzebue City Manager (1986-90, 1995-present) Skin, Glenn, Noorvik City Administrator Tolley, John, Chief, Planning and Administrative Services, Central Region, DOT&PF Wells, Jake, Noorvik Mayor (1995-present), City Administrator (1975) Westlake Sr., Larry, past Mayor of Kiana, current Vice Mayor

į

Economic and Social Effects of the Oil Industry in Alaska 1975 to 1995

Volume 2, Part 2

Oil Industry Philanthropy in Alaska

Table of Contents

A. Background and Purpose	
B. Scope of Work	
C. Report Organization	
CHAPTER I: OVERVIEW OF COMMUNITY INSTITU	UTIONS
SUPPORTED DIRECTLY BY THE OIL INDUSTRY	
A. Introduction	
B. Sources of Charitable Giving	
C. Company Guidelines	6
D. Trends	
1. The Arts	9
2. Social Services	10
3. Education	
4. Environmental Support	
E. In-Kind Contributions	
F. Summary	
CHAPTER II: MUNICIPALITY OF ANCHORAGE	14
A. Introduction	
B. Trends	
1. The Arts	
2. Health and Human Services	
3. United Way	
4. Crisis Centers	
5. Community Gifts	
6. Education	
7. Environment / Wildlife	
 Youth Development Recreation/ Leisure Activities 	
C. Summary	
C. Summary	
CHAPTER III: KENAI PENINSULA BOROUGH	24
A. Introduction	
B. Trends	
3 1. The Arts	
2. Health and Human Services	
3. Kenai Peninsula United Way	
4. Youth Development and Recreation	
5. Education and Community Programs	
6. Environment/Wildlife	
6. Environment/wildlife C. Summary	
C. Summary	
CHAPTER IV: NORTHWEST ARCTIC BOROUGH .	20
A. Introduction	
A. Introduction B. Trends	
B. Irends C. Noorvik and Kiana	
C. Noorvik and Klana D. Summary	
D. Summary	
SUMMARY: OIL INDUSTRY PHILANTHROPY IN AL	_ASKA

•

Appendix

Appendix A: Nonprofit agency Categories and Regions of Study Appendix B: Nonprofit Recipients

List of Tables

Table I.1	Statewide Oil Industry Philanthropy by Year (\$), 1980-1995	4
Table I.2	Regional Contributions, 1980-1995	5
Table I.3	All Regions Statewide Philanthropy, 1980-1995	7
Table I.4	Top 20 Nonprofit Recipients, 1980-1995	8
Table II.1	Anchorage Region, Oil Industry Philanthropy (\$), 1980-1995	14
Table II.2	United Way of Anchorage Campaign History	17
Table II.3	Oil Industry Gifts to University of Alaska Foundation	20
Table III.1	Kenai Peninsula Borough, Philanthropy, 1980-1995	25
Table III.2	Oil Industry Contributions to Kenai Peninsula United Way	29
Table IV.1	Contributions to Northwest Arctic Borough, 1990-1995	34

Introduction

A. Background and Purpose

The oil and gas industry has donated millions of dollars and its employees have worked untold amounts of time to support Alaska communities since the 1970s.

The intent of this report is to describe and analyze oil industry philanthropy statewide and on the local level. Part of the corporate responsibility of many publicly held companies includes financial and in-kind support of not-for-profit community-based programs and services where the companies operate and their employees live. This study describes the level of impact the industry has had on Alaska arts groups, social service agencies, education, youth and community programs.

The study looks at corporate giving statewide and in the Municipality of Anchorage, the Kenai Peninsula Borough, and the Northwest Arctic Borough communities of Kotzebue, Kiana, and Noorvik. These regions represent a broad range of socioeconomic environments. The Municipality of Anchorage is the headquarters of Alaska's oil industry. The Kenai Peninsula Borough has been the home of oil drilling platforms in Cook Inlet, natural gas and fertilizer plants, and oil refineries since the 1960s. The Northwest Arctic Borough is a traditional Inupiat Eskimo region along the Arctic Circle, where jobs are scarce, subsistence is a primary component of the economy, and the impact of oil development is invisible.

B. Scope of Work

This report is based on an analysis of financial data gathered from the major oil corporations operating in Alaska from 1975 through 1995, as well as interviews with key informants in the oil industry, nonprofit organizations, state and local government, and tribal entities. (See Appendix A). Case studies of recipient organizations illustrate the impact of the corporations' philanthropic giving on the nonprofit community as a whole. The case study method is frequently used to examine contemporary events and is especially useful when quantifiable data is limited. It was clear from the outset of this research that financial contribution data would be difficult to obtain from all corporations or their foundations for the entire study period. Data from most nonprofits also would be unavailable due to the lack of standardized accounting procedures, the everchanging management of those organizations, and the temporary nature of many nonprofits.

During the study period, BP Exploration (Alaska) Inc., ARCO Alaska, Inc. and Exxon Company, U.S.A. were the controlling owners of the trans-Alaska oil pipeline on Alaska's North Slope. Based on the size of lease holdings within the state, a total of 15 past and current oil producers were identified as significant players during the study period. The McDowell Group requested a list of charitable contributions for the 20year period from each of the following companies:

- Alyeska Pipeline Service Co.
- Amerada Hess Corporation
- Amoco Corporation
- ARCO Foundation
- BP Exploration (Alaska) Inc., (now BP Amoco)
- Chevron Corporation
- Exxon Company, U.S.A.
- Louisiana Land and Exploration Co.
- Marathon Oil Company
- Mobil Oil Corporation
- Phillips Petroleum Company
- Shell Oil Company
- Texaco Inc.
- Union Texas Petroleum
- Unocal

McDowell Group initially contacted the director of community relations for each company, requesting:

- dollar amounts and number of nonprofit organizations receiving donations from 1975 through 1995, and
- description of the institutions and activities supported.

The financial data received by McDowell Group varied according to description and number of years reported. In addition, some companies did not answer the request, had no contributions during the 20-year period in question, or did not begin activity in Alaska until the end of the study. Amerada Hess exercised its right not to disclose any information. The corporate spokespersons who responded to the request indicated the following difficulties in releasing the information:

- the company was not required to retain reports after 10 years,
- records were archived in a location unknown to current staff,
- company mergers occurred within the study period, making records from one or the other company difficult to obtain,
- accounting practices and computer programs had changed and the information could not be accessed electronically,
- company staff would provide data only in the aggregate to ensure confidentiality, or
- the company did not have the staff available to gather the information.

McDowell Group made several attempts to obtain the data from the companies and their corporate foundations. Requests for Internal Revenue Service forms 990 PF (private foundation) tax reports proved to be a fruitless and lengthy search for the proverbial needle in a haystack. Inter-library searches of corporate and foundation directories, and annual reports resulted in little information. During the study period some companies sold their lease holdings and pulled out of the Alaska market, while others merged. For example, in 1987 BP bought Standard Oil (Sohio) outright (already owning 55 percent). Even with the assistance of Alaska's BP Exploration, McDowell Group was unable to obtain detailed information regarding Sohio's contributions to Alaska nonprofits. Only a few Sohio newsletters, found in the Anchorage BP library, were available for anecdotal descriptions of Sohio philanthropic activities. The anecdotal information is insufficient to include Sohio contributions in the database, but the company's activity is described in the report. An Alaska newspaper search proved to be quite fruitful for other stories of philanthropy.

Most nonprofit contributions were reported by recipient organization and geographic location, and category and amount of contribution. Where location of the nonprofit was not available, attempts were made to distinguish the region. The regions of study were:

- Statewide
- Southeast Alaska
- Municipality of Anchorage
- Kenai Peninsula Borough
- Prince William Sound
- Matanuska-Susitna Borough
- Fairbanks and surrounding communities
- Interior
- Western Alaska
- North Slope
- Northwest Arctic Borough

The categories used for reporting contributions differed by company, making it difficult to classify the data. For example, BP reported nonprofit contributions to Arts, Health and Social Services, Education, Civic Affairs, and Environment. ARCO Alaska, Inc. and the ARCO Foundation categorized contributions as Arts and Humanities, Community, Education, Environmental, and Public Information. Some companies reported contributions by recipient, but did not classify the gift. To standardize the data into categories, McDowell Group used the grants classification system of the Foundation Center.' Some classifications have been combined in this analysis into seven broad categories: Arts/Culture/Humanities, Community/Civic, Education, Environment/Wildlife, Health/Human Services, Recreation/Leisure Activities, and Youth Development. (See Appendix B for definitions of each category).

A few companies did not specify nonprofit recipients, but categorized contributions by type. This resulted in an "unspecified organization" receiving amounts of money in most of the Foundation Center categories.

It is impossible to total the amount of contributions from responding companies for the 20-year study period. No information was available before 1980, and only one company reported contributions at that time. The preponderance of the data is from 1988 through

¹ The Foundation Center is an independent nonprofit clearinghouse for information on foundations, corporate giving, and related subjects for grant-seekers, grant-makers, researchers, policymakers, the media and general public. McDowell Group worked with the Center's San Francisco and New York libraries, its archive center at Indiana University library, as well as through the State of Alaska Library and the University of Alaska Anchorage consortium library.

1995. Where reported amounts were aggregated through 1997, contributions were averaged over the years.

All information reported by Alyeska Pipeline for the years 1982-1995 was unspecified by region and by kind of gifts. For some contributions, ARCO Alaska, Chevron and BP Exploration did not specify years and categories. The result was a large unspecified category of gifts. In addition, 44 percent of the total amount could not be designated to a particular region. Based on analysis of the remaining gifts, it is likely that most of the undesignated gifts went to Anchorage. More than 11.5 percent of the contributions could not be classified by type, but the majority probably would fall into health and human services, education and the arts, similar to those gifts that could be categorized.

Due to the limited nature and availability of data, key informant interviews were especially important to this study. Interviews were necessarily informal and exploratory, with several general questions guiding the discussions:

- What process and criteria were used to determine financial nonprofit support?
- What other types of support did the company lend to nonprofits?
- Do you have a sense of how corporate support has affected Alaska's nonprofit institutions?
- What types of programs and services did the contributions support? What were the secondary benefits? What projects, programs, productions would not have occurred without industry support?
- Have nonprofits experienced fluctuations in oil industry support? If so, how has that affected activities?
- How has Alaska's quality of life been improved by this support?
- Have Alaska nonprofits become too dependent on oil industry grants?

The study team conducted 66 interviews with key informants. Interviews with oil industry representatives helped determine the policy or process, or lack thereof, behind corporate benevolence, as well as various trends and fluctuations in giving. Interviews with nonprofit directors and board members determined the extent and impact of corporate financial or in-kind support, and a description of corporate and employee involvement in the nonprofit sector. As interview corroborated interview, the limitations of the data diminished in importance in terms of the overall story that can be told of corporate giving in Alaska. Much of the information presented here affects current philanthropy as well as past.

Some key informants preferred to remain anonymous, but allowed their comments to be used in the report. Their names are listed in Appendix B; attribution in the text is limited to their general title. Others quoted in the text gave approval to use their names.

C. Report Organization

Chapter one provides an overview of oil company philanthropy in Alaska. While any discussion of dollar amounts is necessarily limited by the quality of the corporate data, some trends are apparent. Chapters two and three discuss the recipients and trends seen in the Municipality of Anchorage and the Kenai Peninsula Borough, where industry involvement is most visible. Chapter four examines the effect of oil corporation philanthropy in the Northwest Arctic, which can best be described as indirect. Throughout each chapter, case studies provide an interesting story of the industry's relationship with Alaska nonprofits. Tables and a list of key informants are provided in the appendix.

Chapter I: Overview of Community Institutions Supported Directly by the Oil Industry

A. Introduction

Hundreds of Alaska nonprofit organizations have been the recipients of direct oil industry philanthropy since the 1970s. The amount or type of donations hinge on company philosophy, in-state profits, and/or the size of Alaska lease holdings. The corporations give cash donations, raise large amounts of money through the United Way employee match program, and make valuable in-kind donations, ranging from computer equipment to vehicles, to management and development (fund-raising) training. The largest contributors in Alaska have been ARCO Alaska, Inc. and the ARCO Foundation, giving more than half of the total reported. BP Exploration contributed about one-fourth of the total. Alveska Pipeline Service Co. ranked a distant third, followed by Exxon U.S.A., and Chevron. All other companies contributed less than 1 percent of the total reported.

McDowell Group was unable to collect complete financial data for this report, therefore the true amount of charitable donations from the oil industry is underrepresented. Trends, however, are apparent. From available information the study team constructed a database that indicates the same trends described by key informants. While this study reports dollar amounts to illustrate those trends, the reader should bear in mind that these amounts represent a fraction of the exact amount.

In the course of the McDowell Group's industry survey, Alaska's major oil and gas companies reported more than \$53 million in donations between 1980 and 1995 to arts groups, social service and community organizations, youth and recreational activities, education and the environment. (See Philanthropy by Year). It is estimated that the oil and gas industry gave at least \$60 million to nonprofits; perhaps as much as \$80 million. More than \$6.1 million, or 11.5 percent, of these donations cannot be classified by type. The total excludes contributions by individual employees under company employee-match programs such as United Way.

TABLE I.1

STATEWIDE OIL INDUSTRY PHILANTHROPY BY YEAR (\$), 1980-1995

Year(s)	Total
1980	165,491
1981	118,895
1982	1,004,884
1983	1,778,063
°°1984	1,458,283
1985	807,984
1986	894,429
1987	981,549
1988	1,888,465
1989	5,508,700
1990	6,294,663
1991	6,219,019
1992	7,494,832
1993	7,434,434
1994	4,791,681
1995	6,214,261

More than 44 percent, or \$23.4 million of the cash contributions reported to McDowell Group were unspecified by region. Nearly one-third, more than \$17 million, of oil and gas philanthropy went to institutions in the Anchorage region, and it is estimated that the preponderance of unspecified donations also were to Anchorage nonprofits. As the following table shows, statewide organizations received only about 12 percent, or \$6 million, and other regions garnered far less. For the most part, the corporations gave to the regions where their employees lived.

TABLE I.2

REGIONAL CONTRIBUTIONS, 1980-1995

Region	Total	Percent
Unspecified	23,444,892	44.2 %
Statewide	6,032,836	11.4 %
Anchorage	17,384,591	32.8 %
Kenai Peninsula	1,098,501	2.1 %
Southeast Alaska	1,361,432	2.6 %
Western Alaska	302,382	0.6 %
Fairbanks	2,000,754	3.8 %
Matanuska-Susitna	350,503	0.7 %
Prince William Sound	288,495	0.5 %
North Slope Borough	696,332	1.3 %
Interior	43,332	0.1 %
Northwest Arctic	51,582	0.1 %
Grand Total	53,055,632	100.0 %

In addition to a company's cash donations, oil-patch workers tend to be involved in their communities. Those who live in the Municipality of Anchorage and the Kenai Peninsula Borough are known for their volunteerism, participating in the community as members of nonprofit boards, coaching little league sports, helping at the charity of their choice. Some companies offer match programs to encourage individual employees to give time as well as money to the nonprofit of their choice. One company, for example, encourages employees to volunteer their time by promising to donate \$250 to an organization if an employee works 60 or more hours for that organization. Involvement of this kind extends a corporation's influence into a community.

Some nonprofits designate at least one seat on their board of directors for the oil industry. These board members provide a pipeline to cash contributions, often lend business and management expertise, and act as an advocate and liaison for the organization. In Anchorage, the annual United Way campaign is usually chaired by a well-known oil industry executive who brings management skills, name recognition, hundreds of employee contributions and a company match, as well as a challenge to other corporations to increase their effort.

During the 1975-95 study period, total North Slope

production remained high and the price per barrel varied, ranging from a low of \$13.12 per barrel in 1978 to a high of \$34.10 in 1981 in nominal dollars. A major oil price collapse of the mid-1980s was not consistently passed along to nonprofits. Organizations in their infancy, or those with poor management and a narrow-funding base, suffered the most or closed their doors at the time. Directors of well-established nonprofits reported more significant declines in industry support in the early 1990s, as companies restructured their Alaska operations. In 1999 as interviews were conducted for this study, benevolent dollars were steadily declining. With the price per barrel reaching an all-time low in fall 1998, nonprofit groups were expecting fewer and smaller grants from Alaska oil, at least through 1999.²

The preponderance of data reported here begins in 1989, the first year that contribution levels were available from BP. Using available data and interviews for previous years, certain conclusions can be drawn about charitable contributions from 1980 through 1988. Information before 1980 is strictly anecdotal, gleaned from interviews. Only Alyeska Pipeline Service Co. and the ARCO Foundation reported individual contributions by recipient before the mid-1980s. Major givers aggregated contributions by category after that time. Interviews and documentary research, therefore, became very important to analysis and interpretation.

B. Sources of Charitable Giving

Nationwide, billions of corporate dollars are given annually to charity, but comprise only a small percentage of the total support of nonprofit institutions. According to *Giving USA*, an annual report on philanthropy, individual giving is the largest source of funds collected by nonprofit organizations. In 1997, individual gifts and bequests accounted for 85 percent of an estimated total of \$143.46 billion to nonprofits.³ Corporations and corporate foundations contributed 5.7 percent of the total, compared to 4.8 percent in 1990. Other charitable foundations contributed 9.3 percent.

² The proposed BP Amoco and ARCO merger, announced in March 1999, could result in increased financial support of community organizations by 50 percent over the combined 1999 ARCO – BP Amoco level, according to the company. Advertisement, "An open letter to all Alaskans," *Juneau Empire*, April 6, 1999, 18. Paid for by ARCO Alaska, Inc. & BP Exploration.

³ Giving USA 1998, Arin E Kaplan, Ed., AAFRC Trust for Philanthropy.

The report indicates that corporate giving increased tenfold over 30 years and more than doubled for the same period when adjusted for inflation. Giving USA observes a trend toward strategic corporate support, in which corporations tie charitable gifts to programs and organizations that are related to their business. The authors of Giving USA also note that companies support nonprofits through marketing, public relations and advertising expenditures, in addition to charitable gifts and grants.

In Alaska, corporate donations comprise a small but important percentage of a nonprofit's budget. In only a few cases have corporate dollars become the major source of funding for an annual single program or activity. Depending on the organization, other funding sources include federal, state or municipal grants, noncorporate foundations, special fund-raising events, and individual contributions such as memberships. Until the mid- to late 1990s, the oil industry was the largest of all corporate givers in Alaska. When this began to change, ARCO Alaska, Inc. joined with the United Way of Anchorage and the Alaska Community Foundation to sponsor a series of workshops designed to help nonprofits expand their support base. As state oil revenue and direct contributions have decreased, nonprofits have been looking more to individuals for major gifts, planned giving, and endowments. As this study was underway, nonprofits were reporting an increase in corporate contributions from the telecommunications and banking sectors. *

C. Company Guidelines

In Alaska, oil companies have contributed most to nonprofits in communities where they have the greatest presence. One community affairs director described company policy as the "95 percent rule: It's to support community endeavors where our employees work and live." The other 5 percent may go to highvisibility programs in other communities, or programs with statewide impact. McDowell Group found that most companies reported contributions to specific locations, with the bulk of the money going to nonprofits in Anchorage, the corporate headquarters of the oil industry. Companies operating on the Kenai Peninsula funneled many of their donations to organizations there. Fairbanks and the North Slope also enjoyed support, and far less money was given to organizations in communities outside oil industry employment centers.

For many corporations, philanthropy is part of the corporate culture. It also helps foster good will in a community and promotes the company. In Alaska's young industry, policies for giving varied by company and ranged from well-defined to "politically correct" and self-serving. One former community relations director described a company's giving as "pretty much self-serving. The whole purpose was to position themselves in the community. Fortunately that also helped other people." Other companies reported large annual budgets set aside by the parent corporation to fulfill the requests of Alaska organizations.

A 1992 Alaska Business Monthly survey of 148 companies doing business in Alaska indicated that 92 percent gave charitable contributions because of "interest in the local community." The second reason was the "reputation of the nonprofit" (48 percent), and the third was to "enhance employee relations" (30 percent). Some companies noted that "increased visibility for their organization" was an important motivator.³

The survey also found that many companies did not have a clear plan for giving. As Alaska's oil industry matured, the number of requests for charitable dollars increased, while the amount available decreased. That prompted some oil companies to tighten their criteria for giving. In general, companies direct most of their grants to nonsectarian, nonpartisan, nonprofit organizations. Companies do not give money to individuals, nor for travel, and seldom for capital projects. Alaska corporations with grant-giving foundations such as ARCO, usually follow guidelines set by the corporate foundation.

Executive turnover in Alaska forced some companies to have a contributions policy, according to one community affairs director. "You've got senior management who come and go, so we have to have consistency in our giving," he said. For that company, corporate donations were made "to improve the quality of life in those areas" where company employees worked and lived. When prices, production and profits

⁴ Joy Atrops-Kimura, president, Alaska Chapter, National Society of Fundraising Executives, interview by author.

³ Geri Shafer, "Giving in Alaska," <u>Alaska Business Monthly</u>, December 1992, p. 25-27.

fell in the early 1990s, the company cut its philanthropy across the board, reducing programs equally. With declining prices and corporate layoffs in 1998 and 1999, the company described a similar strategy: an overall cut in 1999 of about 25 percent in corporate contributions and a few grants to be eliminated. Nonprofits eliminated from the recipient list were in communities where the company had little or no presence.

One corporate foundation dictated that the parent company reserve 1.5 percent to 2 percent of its yearly Alaska profits for grants within the state, based on the number of Alaska employees. The corporation was allowed annual in-state discretionary giving of at least \$1 million, which went out in contributions, other support, and memberships. Sometimes corporate giving in Alaska exceeded \$1 million. "They (Alaska executives) did what they wanted," said a former public relations director. "If it was something they wanted to do bad enough, they did it." An example was a \$300,000 gift for an Anchorage emergency shelter. "It came straight out of Alaska operating funds" rather than designated discretionary monies, because the Alaska operation was "over the top of its \$1million discretionary for that year."

The *Business Monthly* survey found that in nearly 70 percent of Alaska operations, individuals rather than committees decided which nonprofits would receive grants. About 30 percent had committees making these decisions.

Some committees review the funding requests as well as the nonprofit's mission and financial statements. If a nonprofit had a large endowment or other large funding sources, the grant request probably would be denied. According to one former committee chair, "If an organization had a \$1 million endowment, we would say, 'There are greater needs.' "

Companies also used what might be called "intangible" criteria to determine support: the effectiveness of the nonprofit, its visibility, employee involvement with the organization, the level of volunteer workforce, other corporate funding, success of individual fund-raising, and the organization's collaboration with other grantmakers.⁶

D. Trends

As Alaska's oil industry grew, the nonprofit community swelled, particularly in Anchorage, where oil money was more easily available. Development directors report that some nonprofit institutions became overly dependent and did not seek other types of support.

With the boom and bust of oil, less-established organizations folded, the result of inflated budgets, poor management, or the inability to raise funds from a variety of sources.

Health and human service organizations drew 27.2 percent of the donations to all regions, more than \$14.4 million. Education totaled 17.1 percent, or \$9.1 million, and the arts, 14.6 percent, more than \$7.7 million. Because much of the data available to McDowell Group was undetailed, it is expected that the 11.6 percent of the unspecified gifts would fall into the arts, education, and human services categories.

The following table summarizes the data collected from 1980 through 1995. The majority the donations fell between the years 1989-1995, making key informant descriptions about activity before 1989 very important. The descriptions presented in this report represent a cross-section of the nonprofit community and are critical to the analysis.

TABLE I.3

ALL REGIONS STATEWIDE PHILANTHROPY 1980-1995*

Organization/Type	Total	Percent
Arts/Culture/Humanities	\$7,736,547	14.6%
Community/Civic	6,612,395	12.5%
Education	9,077,960	17.1%
Environment/Wildlife	4,380,805	8.3%
Health/Human Services	14.432.058	27.2%
Recreation/Leisure Activities	1.576.127	3.0%
Youth Development	3,096,320	5.8%
Unspecified Type	6,143,421	11.6%
Grand Total	\$53,055,632	

*Represents only contributions reported to McDowell Group by oil company sources

⁶ Industry key informant, interview by author.

The 20 nonprofit organizations receiving the most contributions represent all nonprofit categories except community/civic and recreation/leisure activities. United Way of Anchorage, classified as health and human services, tops the list. Alaska Pacific University and the Principal's Scholarship Program, started by Sohio and continued by BP, are second and third. Due to the large amount of unnamed contributions, the largest category is unspecified. For a few years, the Nature Conservancy of Alaska, classified as environment, received large oil industry gifts, inflating the environmental category. No other environmental organizations received major donations, although the Bird Treatment and Learning Center of Anchorage ranked 16th among all recipients.

TABLE I.4 TOP 20 NONPROFIT RECIPIENTS, 1980-1995*

Organization	Category	Total
United Way of Anchorage	Health/Human Services	\$ 4,699,190
Alaska Pacific University	Education	1,130,500
Principals' Scholarship Program	Education	836,000
Nature Conservancy of Alaska	Environment/Wildlife	825,000
Alaska Center for the Performing Arts	Arts/Culture/Humanities	701,000
KAKM	Arts/Culture/Humanities	461,404
Imaginarium	Education	451,750
Anchorage Daily News/Newspapers in Education	Education	450,000
Boys and Girls Club of Anchorage	Youth Development	448,853
Alaska Department of Fish and Game Research Fund	Environment/Wildlife	384,100
Anchorage Concert Association	Arts/Culture/Humanities	373,220
Covenant House Alaska	Health/Human Services	367,850
Anchorage Symphony Orchestra	Arts/Culture/Humanities	364,500
Salvation Army (Anchorage emergency shelter)	Health/Human Services	300,000
Bird Treatment and Learning Center	Environment/Wildlife	286,300
Junior Achievement of Alaska	Youth Development	260,310
Anchorage Opera Association	Arts/Culture/Humanities	434,750
Boys and Girls Club of the Kenai Peninsula	Youth Development	211,550
Alaska Public Radio Network	Arts/Culture/Humanities	205,700
Unspecified Organizations		24,070,342

*Represents only contributions reported to McDowell Group by oil company sources.

1. The Arts

Alaska's quality of life, if described by access to the arts and humanities, improved dramatically during the oil boom years. Strong cultural programs were important to attracting employees who would be willing to stay in Alaska over the long term. One company's guidelines called for sponsoring "quality of life in key communities" where large numbers of company employees live. In the 1970s and early 1980s, oil company support of statewide arts was strong and good public relations. While the dollars have dwindled, the competition has not, nor has the process – the most visible programs generally attract the largest grants.'

The Alaska State Council on the Arts, created in 1966 to receive federal arts funds, facilitated the growth of local arts programs, passing along state and federal dollars. The Arts Council drew increasingly larger state grants in the early years of this study, swelling to \$4.98 million (in nominal dollars) in fiscal year 1983. With more money to spend, Alaska politicians were sensitive to the arts, passing legislation that created the art in public buildings and 1 percent for art and artists in schools programs. Statewide conferences on the arts were held annually. The Alaska Repertory Theater was formed as a resident professional theater company. Many corporate dollars went directly to local nonprofits across the state to help provide extra programs, tours and performances, as well as more publicity for arts companies and oil companies.

Arts Alaska started in 1976 as a nonprofit arm of the Arts Council and later spun off as a separate entity. Support of the organization illustrates the positioning some companies were wont to do as they explored for oil along the North Slope or other parts of the state. Between 1979 and 1981, an \$80,000 oil grant paid for more than two-thirds of a cultural folk dance tour of rural Alaska.^a The Aman Folk Ensemble visited villages as small as Nuiqsut and Kaktovik on the North Slope, and other communities from Unalakleet to Kotzebue, including corporate base camps. During one tour, the ensemble's 50 dancers, live musicians and ancient instruments were flown to rural destinations in a plane provided by an oil company. A member of the

⁷ Natalie Rothaus, former executive director, Juneau Arts and Humanities Council, interview. Arts Alaska advance team recalls "a lot of sensitivity at the time. I got the message I needed to be careful about what I said about the industry in these Eskimo communities ... We were careful we didn't get into politics. We just spoke positively that this (dance concert) would not have happened without the oil industry."

Arts Alaska managed tours of artists through 1987, called "Alaska Shows to Go." It reportedly attracted large corporate contributions annually, ranging from \$5,000 to \$30,000, primarily because it was a statewide organization." Donations began to decline about 1985 and the board decided in 1987 to cease tours and use an Arts Alaska endowment to support local arts programs.

About 1982, Juneau's Perseverance Theater began drawing oil dollars. The community theater built a statewide reputation, in part due to oil industry grants that ranged over the years from \$4,000 to \$70,000. The money allowed Perseverance to take productions throughout Alaska. A statewide internship program at the theater brought in developing artists from Fairbanks, Tok, Haines, Chevak, Port Protection, Toksook Bay, and Kiana, one of the villages in this study.

A bit of censorship was attached to these grants: family plays generally drew large amounts; productions that appeared to be less mainstream or risky did not. For Perseverance Theater, the boom and bust of corporate grants was more related to executive taste than to oil prices.¹⁰ As with many arts groups, industry contributions were important to the scope and size of Perseverance productions. Large contributions enabled the theater company to tour the state, provide support for interns and company members, and more significantly, demonstrate a strong base of support that helped attract funding from other sources.

A corporation's name, as well as its cash, is important to a cause. Major oil grants help attract funds from diverse sources, including other corporations, foundations, and government. As one professional fundraiser said, "I think of those (oil) dollars as leveraging dollars. Once you have the company logo, there's a credibility for leveraging other money." With

⁸ Nancy Harbor, president, Alaska Center for the Performing Art; former Arts Alaska employee; current member, Arts Alaska Board of Directors. Interview by author.

^{&#}x27; Ibid.

^{*} Merry Ellefson, acting production manager, Perseverance Theater, Juneau, interview by author.

a major grant from Alyeska Pipeline Service Co. in 1998, Perseverance Theater was able to leverage large matching grants from Fred Meyer Foundation and Dearing Films. The new money also helped unlock a substantial challenge grant from the City and Borough of Juneau."

Two very popular arts festivals in Southeast Alaska – the Sitka Summer Music Festival and Juneau Jazz and Classics – gained industry support in 1981 and 1988, respectively, and were still receiving funds in 1999. The Fairbanks Summer Arts Festival received its first oil company grant in 1983, and over the years had grants from ARCO, Alyeska, BP, Mapco (Williams), and Sohio. "They've been very loyal," said its founder, Jo Scott, who has raised hundreds of thousands of dollars in statewide support for the festival. "I get upset with people who criticize the oil industry too much. They certainly got us going."

Oil contributions to the Fairbanks festival, however, have decreased by half in recent years, with \$10,000 annual gifts reduced to \$5,000 by at least two companies. Industry grants comprised only about 5 percent of the festival's annual budget in the 1990s, Scott said. All three of these arts festivals attract renowned international performers, and participants and audiences from across the state. The industry gifts were just part of a broad and diverse funding base, and were important to leveraging other grants.

Over the years public radio has enjoyed corporate underwriting, but it did not always grow or shrink with the oil-driven economy. Underwriting reached a high in 1989, when four major oil companies gave grants, as large as \$80,000. In 1999, the oil industry ranked among some of its smallest underwriters, although oil was still a major source of all corporate dollars. APRN has had support from ARCO Alaska, BP, Exxon, Alyeska, Chevron and Shell, and an ARCO Foundation grant. APRN's coverage of the Exxon Valdez oil spill made the statewide network unpopular with Exxon." Information from Exxon and the network indicates no contributions to individual radio stations or APRN after 1989, although Exxon pledged substantial amounts to public television in Anchorage.

"Peter DuBois, artistic director, in newsletter to members, Perseverance Theatre, March 1, 1999. As oil prices crashed in the mid-1980s, even the most celebrated groups experienced a dramatic decline in funding. The Alaska Repertory Theater and Anchorage Arts Council soon went out of business, victims of the natural selection process. McDowell Group data shows the industry donated \$166,500 to Alaska Repertory Theater between 1980 and 1988, and nearly \$81,000 to the Anchorage Arts Council, amounts that are likely under-represented.

Depressed oil prices also signaled a loss of state government support to the arts. As oil revenues to the state decreased, the Alaska State Legislature cut programs and services. By FY 96, state general funds to the Alaska State Council on the Arts had been reduced to the minimum required to match federal grants. Where once single grants from the Arts Council reached \$120,000, the largest in 1999 was \$19,000. Funds for touring were practically nonexistent in 1999. "Now you can't even get money to send a string quartet to Bethel," said Helen Howarth, the council's executive director.

In the early 1990s, Alaska arts groups were hit with a double whammy, as corporate priorities began to shift from arts to social services.¹⁰ One company representative described the trend as a change in philosophy as oil profits fell: "We tried to focus more money where it would make the difference," i.e., programs that emphasized social services, education, the environment and the community. Some nonprofit directors did not believe Alaska's successful arts programs were hurt significantly by the change. Rather, patronage of the arts as a whole grew as marginal groups became healthier and access to cultural opportunities increased.

2. Social Services

The change in priorities reflected a nationwide trend in which the voice of advocacy was shifting toward education and more community-based concerns.⁴⁴ For this report, the multitude of community-based social service, medical and mental health programs have been lumped into the health and human services category. For all years, health and human services averaged 27 percent of the industry's philanthropy statewide;

¹⁰ Colleen Liebert, marketing director, Alaska Public Radio Network, interview by author.

 [&]quot;Oil companies shift priorities" by Jay Blucher, Anchorage Daily News, Sept. 9, 1990, p. F1.
 "Ibid.

education, 17 percent; and the arts, 14.6 percent. In 1989, arts and humanities received 17 percent of the corporate gifts from the oil industry; education, 18 percent; and health and human services, 22 percent. In 1992, the portion devoted to health and human services reached 32 percent, while the arts and humanities received 14 percent, and education programs, 19 percent, according to McDowell Group data.

In 1989, the largest portion of BP's and ARCO Alaska's philanthropy budgets went to social services, which ARCO called "community." Community services were to be directed toward the "disadvantaged" and to "provide accessible health care," according to a former community affairs director. Social services emphasized such areas as domestic violence and pediatric needs. Companies were beginning to look for "the root cause" of family problems, according to a company representative. In addition, "the company wanted to fund things like dental care for low-income kids, because that's the kind of stuff they were not getting." Food bank programs became popular, with money being designated for allergy prevention and diabetes nutrition programs for children.

The Food Bank of Alaska, an Anchorage-based collection agency, provides a good example of community social services. The organization distributes food to food banks throughout the state, and the local banks supply soup kitchens, shelters and other nonprofits in their region. The Food Bank of Alaska has drawn steady, although not large, support over the years. Every company reporting data to McDowell Group reported contributions to the statewide organization, as well as to local food banks. In the first three years of the 1990 decade, industry gifts to the Food Bank of Alaska averaged \$30,000.

The largest social service institution in Alaska is the United Way, an umbrella agency that collects funds for local nonprofits. A strong United Way signals a healthy nonprofit sector. United Way has had widespread oil industry support throughout the years, with employee contributions matched by corporate dollars. While the agency has chapters throughout Alaska's urban areas, the oil industry generally limits its gifts to the Anchorage and Kenai chapters. Each will be discussed later in this report.

3. Education

For the latter years of the study, 1989-1995, support for education varied from 14 percent to 21 percent of the annual total of oil industry giving.

Corporate grants seemed more likely to support educational opportunities than educational facilities. The ARCO Foundation, for example, generally would not support specific researchers or their projects, individual schools, or unrestricted grants to colleges or Academic programs, teacher universities. improvement, and services to help low-income and minority students were likely to gain sponsorship on the elementary and secondary level. On the university level, minority student achievement and retention programs, and disciplines related to "earth-resources industries" such as oil, attracted foundation dollars.15 Similarly, Unocal Foundation supported specialized areas of higher education, and Alaska Unocal guidelines recommended support of educational opportunities." While other companies lacked specific guidelines. McDowell Group found that most education dollars were directed to specific programs. Scholarship programs often specified that students major in oil-industry related fields.

4. Environmental Support

The shift in giving philosophy in 1990 – from arts to social services – was in response to a "changing civic need," according to oil industry representatives. They told the Anchorage Daily News that companies intended to provide more support for social services and other programs, not to decrease arts or other funding. And they were careful to decry any link to specific events such as the 1989 Exxon Valdez oil spill in Prince William Sound."

Environmental causes began to enjoy corporate support in the late 1980s with the "greening" of corporate America. In Alaska that heightened after the oil spill. Support for these programs jumped from just over \$26,000 in 1988 to \$754,642 in 1990, according to McDowell Group data. Part of that increase reflects the addition in 1989 of BP contribution figures to the database, and that company's sizeable contributions to

 ¹⁹ ARCO Foundation Annual Report 1993-1994, March 1995.
 ¹⁶ Unocal Foundation Annual Report 1993; also Memorandum to Contributions Committee (Unocal, Anchorage), March 19, 1993.
 ¹⁷Bhucher, "Oil Companies..." Anchorage Daily News.

the Nature Conservancy of Alaska in 1989 and 1990. However, contributions to environmental groups by Exxon alone went from \$7,000 in 1989 to a high of \$77,000 in 1991. Exxon's environmental philanthropy dropped to \$38,500 in 1995. For all companies, donations to environmental and wildlife causes increased from 1990 through 1995, but were still less than 8 percent for all years represented in the McDowell database.

For this report, the environment / wildlife category includes spring clean-ups, recycling projects, science centers and wildlife rehabilitation, among other things (see appendix). The Prince William Sound Science Center in Cordova was incorporated just weeks after the Exxon Valdez dumped 11 million gallons of crude in the Sound. The idea for the research center in the Sound had been in the making for months before the accident, and it quickly became the administrative home of the federally funded Prince William Sound Oil Spill Recovery Institute. Since the mid-1990s, the Exxon Valdez Oil Spill Trustees Council (EVOS) has funded about 80 percent of the Center's research programs.18 "Science of the Sound" education programs for children, developed in cooperation with the U.S. Forest Service, have attracted oil industry dollars since 1990."

The research program at the Science Center is considered a model. In its 10 years in Prince William Sound the Science Center has requested and drawn substantial support from the ARCO Foundation for its education programs. It has also received steady, though less, unrestricted support from BP. "We probably could not have run those (education) programs without that (oil money)," a Center representative told McDowell Group. Alyeska has given in-kind donations to the Center, including two trucks, "a wonderful donation to receive." Other inkind oil-company gifts include computers and oceanographic instruments. The Center at one time requested a small grant from Exxon, but was turned down. Expecting the same, the Center has not requested additional help from Exxon.

The Nature Conservancy of Alaska, a statewide environmental program, began attracting oil dollars in the 1980s. Industry support represented about 40 percent of Nature Conservancy's fiscal year 1999 budget, although the organization expected a 25 percent cut for fiscal year 2000, due to depressed oil prices. A Conservancy representative said the Alaska arm of this national organization has been allowed to grow because of corporate contributions. The Conservancy's list of corporate sponsors for FY 1999 indicates ARCO Alaska, Alyeska Pipeline, and BP Exploration as members of the "Chairman Circle," the category for contributions reaching \$10,000 or more. McDowell data indicates \$835,000 in oil company donations to the Conservancy since 1989. More than 60 percent was given by BP.

Conservancy representatives describe their alliance with the oil industry as that of a partnership, instead of the adversarial relationship many environmental groups have with oil. Its board of directors includes two corporate chairs and a board member from the oil industry. Alternatively, environmental groups are generally considered to be at odds with oil companies. One corporation's guidelines describe giving to environmental organizations as "building relationships with balanced-need environmental groups," and "promoting environmental education programs." As another company's representative said, "Environment always seems to be at the low end of the spectrum" when it comes to his corporation's financial support. "We couldn't support those who are suing us all the time."

E. In-Kind Contributions

Across the state, nonprofits compete for the same pool of money, whether it be corporate, individual or government. For the period of this study the majority of the corporate money given to nonprofits came from the oil industry. In Anchorage it was easier for nonprofits to appeal to the industry due to their proximity, but as the competition got tighter, these corporations became more discriminating in doling out contributions.

Companies often look for opportunities to give away used equipment. Such donations are considered inkind, but these become as important as cash to many nonprofits. Several nonprofit directors, when asked about company benevolence for this report, mentioned

¹⁸ The Exxon Valdez Oil Spill Trustees Council was created through federal and state mandate to manage the \$900 million settlement with Exxon.

[&]quot;Education programs include a hands-on "Discovery Room" at Prince William Sound Community College (since 1992), programs that travel to elementary schools in the region, and a summer science camp (since 1995).

TABLE II.2

UNITED WAY OF ANCHORAGE CAMPAIGN HISTORY

	Total	Amount	Total
Year	Industry Support*	from Major Oil	Amount
1980	\$900,000		
1981	970,000		
1982	1,200,000		
1983	1,320,000		
1984	1,300,000		
1985	1,540,000		\$ 3,745,978
1986	1,546,000		3,672,954
1987	1,975,000		4,332,495
1988	2,523,000		5,104,639
1989	2,591,741		5,354,843
1990	2,929,741		5,948,767
1991	3,021,279		6,422,616
1992	2,600,000		6,100,000
1993	3,103,787	\$ 2,509,555	6,300,000
1994	2,577,668	1,974,724	6,150,000
1995	2,507,742	1,803,636	6,050,000
1996	2,640,653	1,974,016	6,400,000
1997	3,004,833	2,174,417	7,000,000
1998	2,754,775	1,910,811	7,400,000

Source: United Way of Anchorage

*In 1993 United Way split the petroleum industry into two teams: Major Oil & Oil Support. The Amount from Major Oil indicates the amount of dollars contributed by the major production and refining companies. Total Industry Support includes oil production and refining companies as well as the service sector. Contributions from the service sector have grown since 1993.

Per capita the oil industry is considered to be the most charitable of all business and government sectors that contribute to Anchorage United Way. In the late 1980s to early 1990s, Alyeska reportedly had the highest per capita giving in the nation. In the late 1990s, ARCO and BP took that spot.²⁴ Anchorage oil company headquarters have been known for fund-raising duels to see which corporation could raise the most during the fall campaigns. Even during reorganizations or cutbacks, employees were challenged annually to reach deep into their pockets. Sohio's corporate newsletter, the Sohio Intercom, reported:

"Standard Alaska employees came through again, contributing \$260,000 to the 1987 United Way fund drive and easily topping SAPC's \$225,000 campaign goal...Employee response was overwhelming," said SAPC United Way Chairman Joe Liska. "Despite the unsettling times of yet another reorganization – employees still gave generously to this worthwhile cause....""

²⁹ " Standard Alaska tops United Way," Sohio Intercom, January 1986.

²⁶ McMillan.

When contributions began to decline in the 1990s, industry leaders met with Anchorage United Way officials to warn them. ARCO and the United Way then collaborated to help nonprofits become more efficient, better utilize their boards of directors, and expand their funding base. In 1999, retail business, professional groups, and Native corporations were the fastest growing sectors contributing to the United Way. "There's been a deliberate plan, a deliberate weaning of those (oil) dollars, even though by far they're (oil) the most generous of all the donors," McMillan said.

Many United Way organizations also qualify for state funds and municipal grants, and serve as referral agencies for people who need some sort of assistance. During periods of high grants and corporate contributions, fewer people ask for government assistance because there are more private organizations to help them, according to Anchorage Social Services Manager Jewel Jones. Those who do ask are often referred to a private agency. "If those organizations are not there, the folks are still going to be at government's door," so the impact is greater on municipal social service programs when state corporate grants are reduced, Jones said.

4. Crisis Centers

Human service agencies are often popular causes, particularly family crisis centers and shelters for abused women and at-risk youth. In Anchorage, women's crisis centers have steadily received grants from the oil industry, in varying amounts. From the mid-1980s to 1995, grants to Abused Women's Aid in Crisis, Standing Together Against Rape, and the Anchorage Center for Families varied from a high of nearly \$50,000 to a low of \$300, according to McDowell Group data.

Covenant House Alaska, which operates shelters and programs for at-risk youth, opened in 1988 and has steadily received grants from five oil companies, from \$100 to \$30,000. An annual grant from one corporation allows it to run a special summer program for teens. Covenant's board of directors includes members from the oil industry. "They've listened to where the gaps are and fund them. It's not only the cash they provide at times, but the expertise," said Covenant's executive director, Diedre Pharer. The oil companies are "an important partner in the scope of making the program work."

Homeless shelters and soup kitchens such as Bean's Café have attracted steady industry dollars over the years. ARCO in 1982 donated \$300,000 to help the Salvation Army purchase the McKinnell House for an emergency shelter in Anchorage. According to an Associated Press story, the contribution came at a time when the Anchorage housing crunch was "so acute that Mayor Tony Knowles is considering asking the Army to open surplus barracks to the homeless. Dozens of families are living in pickups and campers on roadside pull-offs in the area."³⁰

It also came at a time when ARCO Alaska had reached the top of its \$1 million in discretionary giving allotted by the ARCO Foundation. The money reportedly came straight out of ARCO Alaska's operating funds."

5. Community Gifts

The Community/Civic category of gifts includes chambers of commerce, economic development, visitor's bureaus, civic clubs such as Lions and Rotary, community volunteer programs, minority groups, and business and professional groups, among others. McDowell Group data indicates \$380,000 in contributions to Anchorage civic and community nonprofits, one of the smallest categories of corporate giving. One of the most prominent examples of giving within the city of Anchorage is the annual BP / YWCA Women of Achievement awards.

In its tenth year in 1999, the women's recognition awards started with a \$10,000 grant from BP Exploration. Fifteen women are nominated from the greater Anchorage community and honored for excellence in their chosen business, profession or volunteer activities. For several years, BP also paid for the printing of awards ceremony invitations and programs, then stopped printing and increased the annual grant to \$15,000, more than half the cost of the event. BP's president serves as corporate

³⁰ Associated Press, "ARCO gives \$300,000 to Salvation Army," *Fairbanks Daily News-Miner*, Sept. 13 1982.

chairman of Women of Achievement. A reception for the nominees is held in the BP office building.

The YWCA opened in Anchorage in 1989. BP has "been there from the beginning," said Executive Director Sharon Richards. No other corporations have matched BP's gifts." The Women of Achievement awards luncheon is the biggest fundraiser of the year. Businesses and corporations throughout the city purchase tables at the luncheon, and the number of guests averages more than 800. All proceeds go to operating expenses for other YWCA activities.

The Women of Achievement awards are an example of the importance of visible corporate support to leverage other sources of funding, according to the YWCA director: "In the world of nonprofits, if you appear to be successful that attracts other support, because you are a credible organization. Success breeds success," Richards said.

6. Education

According to McDowell Group data, the oil industry contributed more than \$2.8 million to education in Anchorage, including scholarships, educational conferences, literacy programs, parents' groups, Alaska Pacific University and the University of Alaska Anchorage, community schools, vocational training, libraries, and The Imaginarium. Overall, education represented about 16.5 percent of the total benevolent dollars spent in Anchorage.

Grants to educational institutions, such as Anchorage's public schools and universities, were often restricted to particular programs, key informants said. McDowell Group data shows few dollars directed toward individual schools or districts; rather the contributions were specified for science fairs and special programs. On the university level, the data shows Alaska Pacific University received more than \$1.13 million 1980 – 1992 from ARCO, BP, and Exxon. BP gave the lion's share, about 63 percent, and ARCO placed second. Some companies have taken advantage of the state's education tax credit law that allowed a tax break for gifts up to \$200,000 annually to two or four-year post-secondary institutions.³³

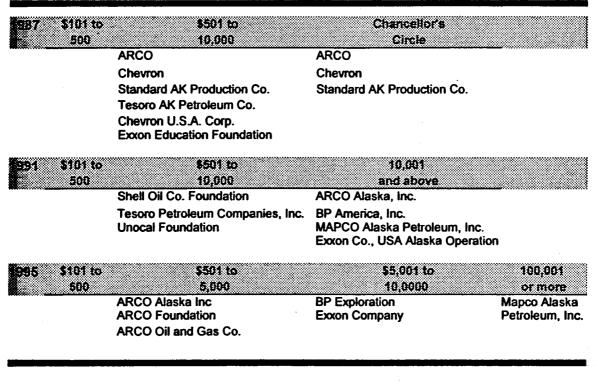
Contributions directed to the University of Alaska Anchorage were generally for specific one-time programs, with most of the contributions given through the University of Alaska Foundation, where corporations could designate how the money would be spent. UA Foundation annual reports show a broad range of giving, making a total impossible. ARCO Alaska and BP gave over \$10,000 in 1988 through 1992, and between \$5,001 to \$100,000 in 1993 and 1994. BP and Exxon gave between \$5,001 and \$100,000 in 1995. The ARCO Foundation gave separate grants in some of those years.

²² McDowell Group data shows no other corporate gifts to the Anchorage YWCA, although executive director Sharon Richards indicated other companies have given small grants.

³³ Corporations will receive a 50 percent Alaska tax credit for a \$100,000 gift to any accredited two or four-year post secondary institution; any amount over \$100,000 allows a 100 percent tax credit. The maximum tax credit is \$150,000, so a corporation cannot give more than \$200,000 in one year and still qualify for the tax credit.

TABLE II.3

OIL GIFTS TO UNIVERSITY OF ALASKA FOUNDATION



Source: Annual Reports, University of Alaska Foundation

Corporations also directed contributions to non-school based education programs in Anchorage, including The Imaginarium. The hands-on science center opened in October 1987 as oil prices and Alaska's economy plummeted, but the discovery center was not new in terms of community commitment. The "Core Four," as the founders were called, had researched the feasibility of a discovery learning center in Anchorage and rallied broad-based support. The center was incorporated in 1985.

Anchored by the ARCO Foundation, the oil industry "more than any other industry, got The Imaginarium going," said Chris Cable, the center's director. BP joined in 1989, Exxon and Unocal in the early 1990s. Alyeska was the first sponsor of Trick of Treat Town, an alternative Halloween celebration held by The Imaginarium. According to interviews, oil service companies have also contributed to The Imaginarium. About 40 separate businesses now donate to the center, and most of those are related to the oil industry. The Imaginarium offers educational programs companies can easily sponsor. "We're an easy sell, because we're technology based and kid-based," Cable said. Over the years ARCO has "adopted" 10 of Anchorage's poorest elementary schools, paying for The Imaginarium to take programs into the classroom "to get kids excited about science."

In addition to cash contributions, the center has enjoyed in-kind contributions from Anchorage companies. "You hear about the big checks but you don't hear about the printing, the conference rooms, the pieces of pipeline, graphics support and other services," Cable said. One oil company has donated less cash but more in-kind services. As the dollars decline, the challenge for The Imaginarium and other nonprofits will be to find ways to maintain or grow their programs. In the late 1990s, oil companies were targeting contributions more to special projects than general operating funds, and the amount of money was diminishing. "The trend is they want more accountability for the money they give and we get less each year," Cable said. "Those contributions are there, but every year they go down a little more and a little more and a little more."

About 70 percent of The Imaginarium's budget comes from memberships, the rest from corporations, charitable foundations, and individuals. At one time 30 percent to 40 percent of operating dollars came from oil; in 1999 it was about 5 percent to 10 percent.

7. Environment / Wildlife

Alaska's long winters melt into litter in Anchorage and other urban centers. Across the state the oil companies join with community groups to clean up their towns, to the tune of several thousand dollars each year. During the study period, BP Exploration was the chief industry sponsor of the Anchorage Chamber of Commerce Clean Up, according to McDowell Group data. The company also gave a sizeable amount to the Anchorage Waterways Council for its annual creek clean up.

Spring cleanups, litter prevention, recycling and landscape projects fall into the environment / wildlife category. The Alaska Zoo, bird treatment centers, and natural resource conferences also fit this category. Environmental and wildlife programs in Anchorage drew just over \$1 million during the 20-year study. The bulk of those donations did not go to groups that might want to prevent oil development at some time, but those with an agenda removed from most of the environmental issues affecting exploration and development.

The nonprofits receiving the most in this category were Alaskans for Litter Prevention and Recycling (ALPAR), the Alaska Zoo, and spring clean-ups. The Bird Treatment and Learning Center, a nonprofit that rehabilitates sick and injured wild birds, became a popular cause in the 1990s, receiving almost 33 percent of Anchorage environmental dollars, according to McDowell Group data. The bird treatment center was incorporated in 1989, just after the Exxon Valdez oil spill, but it had been a working group for a year before the accident. BTLC did not work on any oiled birds, nor receive any oil company donations until 1991, according to director Barbara Callahan.

Contributions to the center come from the ARCO Foundation and BP, which gave \$50,000 each for two years to help BTLC purchase land for a Potter Marsh nature center, Callahan said.⁴⁴ The gifts represented about half of the amount needed for the land. ARCO has continued to give substantial amounts to be used as operating funds. The center has cared for about 1,100 birds each year since it opened, and reached about 28,000 people in the greater Anchorage area with its educational programs about birds in their habitat. The 1999 chairman of the BTLC board of directors was a senior biologist at ARCO.

BTLC is housed in the same building as the Alaska office of the International Bird Rescue and Research Center, of Berkeley, Calif. The international center has contracts with Alaska Clean Seas and Alyeska Pipeline to provide a regional response center in Anchorage, as part of the oil companies' oil spill contingency plans. Alyeska reportedly donated about \$5,000 each year to the IBRC. The research center also has contracts for service with Alyeska.

In 1989, \$62,000 was spent in Anchorage to help groups improve the environment or care for wildlife, money that was generally pledged the previous year. When companies announced in 1990 that more money would go to environmental causes, contributions increased to \$239,750 the next year. An \$82,000 decrease in 1992 was followed by a similar boost, then environment/wildlife corporate oil gifts fell to \$68,500 in 1994, according to McDowell Group data.

8. Youth Development

Anchorage youth have reaped more than \$1.2 million in oil company contributions over the years, about 7 percent of the total for the 20 years of study. The youth development category encompasses scouting and 4-H programs, Boys and Girls Clubs, Big Brothers and Big Sisters, and Civil Air Patrol, among other groups. The largest amount went to the Boys and Girls Clubs and was reportedly given by Sohio. McDowell Group was able to obtain only anecdotal information regarding Sohio's contributions in Alaska, so the company's contributions are not included in the database. (See Introduction). Sohio reportedly gave Boys and Girls clubs over \$500,000 from 1979 through 1986.³³ Even without Sohio, Boys and Girls Clubs of Alaska comprised 40 percent of the Youth Development

²⁴ These amounts are not consistent with information reported to McDowell Group by ARCO and BP.

³⁵ "Standard Alaska contributes \$100,000 to Boys and Girls Club," <u>Sohio Intercom</u>, April 1986.

category.^{*} Scouting groups were also popular, including Cub and Boy Scouts, Brownie and Girls Scouts, and Campfire Girls. These organizations drew 33 percent of the gifts in this category. Again, the study team believes the amount of benevolence to youth groups is actually much higher. Many adults were scouts as youth, have their children involved and volunteer their time as scout leaders, so these programs tend to be popular.

The business youth organization, Junior Achievement, was the third largest attraction among Anchorage youth groups, receiving 23 percent of the \$1.2 million given to Anchorage youth development organizations, according to McDowell Group data.

9. Recreation/ Leisure Activities

Anchorage youth also benefit from the numbers of recreation programs the industry has sponsored over the years. Donations to recreation and leisure activities were less than 2 percent of Anchorage philanthropy, about \$293,000, McDowell Group information shows. The money helped sponsor everything from the Special Olympics to dog mushing and Charlie's Classic Cars. The category includes public schools and university athletic programs, booster clubs, little league, parks and playgrounds, fairs, and recreation programs for the disabled.

Aside from a one-time gift of \$20,000 to the Anchorage Organizing Committee for the 1992 Olympics, donations in this category were generally in the \$100 to \$500 range. The largest gifts -- \$10,000 annually between 1988 and 1995 -- went to the Alaska Sled Dog Racing Association for the Exxon Open race.

Special recreation programs for the handicapped, including the Special Olympics, Challenge Alaska and Alpine Alternatives, gained the largest block of support at 35 percent. The Foundation Center primarily codes sports activities for the mentally and physically challenged as recreation, and secondarily as human services, the category used for other programs for the disabled." Like scouting and other youth programs, recreation programs are sponsored in part because many little leagues, swim clubs, gymnastics and other teams may have oil company dads and moms as coaches, and sons and daughters as competitors. Recreation is also leisure time, and Americans are often known as armchair athletes, making the Great Alaska Shootout, hockey and baseball teams certain to attract sponsorship.

Even money from well-known oil corporations cannot guarantee the teams or athletes will win. Some gifts proved to be an embarrassment to the supporting company. Take for example, \$100 to John Suter, the Iditarod poodle race. He not only lost the race but lost some of his dogs, who certainly were not bred to be racers. That gift was one the sponsoring company would just as soon forget, according to its public affairs director.

C. Summary

Between 1989 and 1995, the years that McDowell Group data is most complete, contributions to Anchorage nonprofit groups ranged from a high of \$2,968,982 in 1992 to a low of \$1,032,709 in 1994. The low came at a time that work forces were being reduced at the two largest companies, BP and ARCO, as well as Alyeska Pipeline. With production at Prudhoe Bay in steady decline, the face of Alaska's oil industry was once again changing.

Because McDowell Group data is incomplete for the years preceding 1989, it is impossible to paint a complete picture of Anchorage nonprofit groups' ability to weather the 1986-'87 recession. Interviews and newspaper articles indicate some nonprofits skidded to a halt during those years, as did Anchorage construction and other segments of the economy. While industry newsletters still boasted of substantial contributions, most of that money was pledged well before oil prices plunged. Sohio, for example, said it spent nearly \$1 million in Alaska philanthropy in 1987, much of it in Anchorage.³⁰ ARCO Foundation grants dropped about \$80,000 statewide from 1986 to '87, with a corresponding decline in Anchorage.

^{*} Established in Anchorage in 1966 as separate organizations, the Boys Club merged with the Girls Club in 1985.

ⁿ Jean Johns, librarian, San Francisco Library, Foundation Center. Also, Margaret Webber executive director, Alpine Alternatives, Anchorage.

³⁰"Standard Alaska is more 'involved' than ever," *Sohio Intercom*, February 1987.

Some experts in the nonprofit world considered the 1986 crash sort of a leveling-off period for nonprofits. Organizations that had a solid mission and widespread community support were able to absorb the cuts. Some nonprofits used this time as an opportunity to broaden their funding base and make changes. Companies that toured the state with grand performances stayed in Anchorage; others scaled down the size of their productions. The survivalists had well-established, well-managed and distinctive programs. Others may have offered duplicative services, been poorly managed, and/or been too reliant on oil revenue, whether from state grants or company giving. Those organizations became the victims of nonprofit natural selection.

Trends in giving in Anchorage were typical of the rest of the state from 1989-1995. The largest amounts went to health and human services, with arts, culture and humanities in second place from 1989 through 1991, when education began to draw more dollars as the industry shifted its grant- making priorities.

Chapter III: Kenai Peninsula Borough

A. Introduction

Alaska's first exploratory oil well was drilled in Cook Inlet in 1898. Fifty-nine years later, Atlantic Richfield discovered oil at what became known as the Swanson River Oilfield. Union Oil Company later found a large gas field at Kalifonsky Beach and Amoco discovered the first gas offshore at Middle Ground Shoals. The first refinery in Alaska was built at Nikiski in 1962 by Chevron (Standard Oil of California). Incorporated in 1960, the Kenai Peninsula was home to Alaska's oil and gas industry long before Prudhoe Bay became the center of activity. Commercial and sport fishing, and tourism are also important mainstays of the local economy.

The names of Kenai's industry players changed during the years of this study, but included Unocal, Marathon, Phillips Petroleum, ARCO Alaska, Shell and Chevron. Tesoro-Alaska Refinery Corporation has had major impact on Kenai communities, but is not included in this study, because it does not own or operate crude well. Tesoro supplies gasoline and other petroleum products to markets throughout the state, and has some foreign exports.

At the time of the research, Marathon had shifted its focus from oil production to natural gas and owned 30 percent of the Kenai liquefied natural gas plant. Phillips owned 70 percent. Unocal had a fertilizer and a natural gas plant in the borough and oil platforms in Cook Inlet." Chevron and Shell had left the region. Three independents, Anadarko Petroleum Corp., Union Texas Petroleum Corp. and Forcenergy, Inc. were the newest operators in Cook Inlet Basin." Union Texas Petroleum Corp., and Forcenergy, Inc. were not part of this study.

The Alaska Department of Labor estimated the population of the Kenai Peninsula Borough in 1997 at 48,098. The cities of Kenai and Homer were the

largest communities." KPB's population grew 61 percent from 1980 to 1985, the oil boom years. (See Volume 2, Chapter III). From 1980 to 1995, annual employment in the oil and gas industry ranged from 1,163 in 1983 to 1,619 in 1990." Kenai had high unemployment during the recession, but an overall healthy economy helped the nonprofit sector grow over the years, especially after a United Way chapter was established in the borough. Local taxation on the industry was the primary source of KPB revenue throughout the 20-year period of this study.

B. Trends

Slightly over 2 percent of the \$53 million in industry philanthropy reported to McDowell Group went to the Kenai Peninsula Borough during the study period. Most of the information collected from participating companies represents only the last five years of the research, 1990 to 1995. ARCO and BP were not operating in the region during these years, but a number of employees lived in the Kenai and were involved in their communities. Their employee match contributions went to Kenai, and they used their company names when employee groups were involved in Kenai area activities. When ARCO pulled out of the region, its contributions did not seem to drop off, Kenai industry observers say.

For the companies still operating in the Kenai, corporate donations were made for the most part where company employees worked and lived — in the communities on the Peninsula. While those companies have given to many Peninsula nonprofits, McDowell Group found that communities closest to the oil rigs, refineries and gas plants — Kenai city and Soldotna received most of the funds. Much of the generosity was in the form of services and in-kind contributions.

³⁹ Unocal also had lease holdings in the Kuparek and Endicott fields.

⁴⁰ Kenai Peninsula Borough Economic Development District, Inc.

⁴¹ Kenai city population in July 1997 was estimated at 6,971; Homer at 4,126. Alaska Department of Labor, *Population Overview*, 1997 Estimates.

⁴² Alaska Department of Labor statistics, reproduced in employment summary, Kenai Peninsula Borough Economic Development District.

Corporate philanthropy was not always purposefully designed at the smaller, local companies. Gifts were often made at the recommendation of an executive instead of a grants committee. The major guideline was that donations stay on the Peninsula. Phillips Petroleum Company, operating in the Kenai since 1968, attempted to keep all of its donations within the Peninsula, where 52 employees and their families lived. With headquarters in Anchorage and operations in the Kenai, Marathon sponsored nonprofits in both communities, although most of its workers lived in the Unocal's administrative offices were in Kenai. Anchorage and its major operations were in the Kenai region. The company insisted that contributions stay within the Kenai or greater Anchorage area. About two-thirds of the company's employees lived in the Kenai, and gave their volunteer time to local nonprofits. They wanted company contributions to stay in the communities were it would get the "most bang for the buck," said Unocal's public Affairs consultant, Roxanne Sinz. Local contributions were generally less than \$1,000 and did not have to be approved by a distant corporate office. Contributions over \$1,000 were made through the Unocal Foundation.⁴⁰

Anchorage grant requests were more competitive and funding decisions were made by a committee of employees who worked at the Anchorage office. Kenai executives appeared to have more autonomy. When guidelines were adopted for local giving, funds were allocated only to individual organizations that did not get United Way support, since the company already supported the annual United Way campaigns in Kenai and Anchorage. Like other corporate donors, Unocal required that the company receive recognition for its "corporate citizenship" from the nonprofits it supported. Kenai communities were so small that the company funded the majority of requests and had little trouble gaining recognition for its assistance, according to Sinz.

TABLE III.1 KENAI PENINSULA BOROUGH PHILANTHROPY, 1980-1995*

Organization/Type	Total
Arts/Culture/Humanities	\$ 36,991
Community/Civic	49,793
Education	66,402
Environment/Wildlife	178,800
Health/Human Services	506,088
Recreation/Leisure Activities	37,745
Youth Development	222,682
Grand Total	1,098,501

*Represents only contributions reported to McDowell Group by oil company sources.

Information from the Kenai companies was only available for the 1990s; for all companies giving to Kenai, McDowell Group was able to collect data for only 10 years. The local companies were known for their manpower and in-kind contributions, among Kenai's nonprofits. According to interviews, the oil and gas companies were very much a part of the Kenai, especially in the city of Kenai which was closer to their base of operations. Rather than be some "huge offshore industry," these companies helped create a "sense of community." They were seen by many as the backbone of the region, whose employees became personally involved in the towns in which they lived.

1. The Arts

Unlike industry benevolence statewide and in Anchorage, the arts, culture and humanities groups ranked last among Kenai area nonprofits receiving oil industry funds. Donations to the arts did not even appear in the data until 1988. For the 20-year period, arts and humanities programs received only about 3 percent of the \$1.1 million in KPB philanthropy, according to data collected by the study team. Much of this was headed toward Homer, a community on the southwestern regional side of the Peninsula that has become known as a center for the arts.

Under the umbrella of the Alaska State Council on the Arts, the Homer Arts Council was one of five local councils in Alaska with a paid director (although

⁴⁹ Memorandum, Contribution Committee Guidelines, Unocal, March 19, 1993.

volunteer staff). The Council helped support and work with local arts groups, and sponsored programs of its own, including an annual concert series; the *Nutcracker Ballet*; writing, poetry, visual art and dance workshops. The Council also provided year around programs for children and scholarships to arts camps.

Most of Homer Arts Council revenue is earned through gate receipts, fund-raising, and annual memberships, Less than 10 percent comes from corporate sponsors, including ARCO and BP. Both companies have an employee match program, periodically providing the Homer council with "a nice little bonus," according to director Joy Steward. The Alaska State Council on the Arts provides 15 percent of Homer's operating budget, made possible by state revenues generated from the oil industry. Incorporated in 1975, the Homer Arts Council received annual grants from ARCO. These were cut in half in 1991, as the company was increasing grants to health and human services. Chevron also contributed regularly until it pulled out of the Peninsula, and BP made contributions beginning in 1990, Steward said. The Homer Arts Council never asked Exxon for support.

BP and ARCO also contributed to Homer's Pier One Theater. Interestingly, the McDowell data shows no contributions to the theater or council from Marathon, Phillips or Unocal, that operate 90 miles to the north. Steward finds it "harder to knock on doors when there is no office nearby" to ask for financial support. A handful of ARCO and BP employees who live in Homer and were active in the community, helped direct contributions to Homer nonprofits, she said.

Gifts from Unocal, Marathon and Phillips Petroleum were delivered to arts groups in Kenai city, closer to their operations. Information collected by McDowell Group indicates that less than \$6,000 went to arts groups in the city of Kenai. The Kenai Arts and Humanities Council and the Kenai Potters Guild are all-volunteer organizations, and probably receive inkind services as well as some small cash contributions. While few cash donations appeared in the data offered to McDowell Group by local companies, their personnel were involved in arts, often as volunteers or performers. Both Kenai and Homer have public radio stations, but memberships were left to individual employees. Only two companies made corporate donations to the stations. It was unclear if these were actually memberships or in the form of underwriting.

Most of the money spent on arts and cultural programs in the Kenai for the 20-year period likely came in the form of grants from the Alaska State Council on the Arts, fueled by oil tax revenue. In 1985, for example, Homer was the site of hearings on the state arts council's long-range planning process. In the days of statewide arts tours, the region was often on the touring circuit. And, like many communities in Alaska, some of the towns on the Peninsula have benefitted from the state's artists in schools and art in public building's programs.

2. Health and Human Services

More than half a million dollars flowed into health and human services, including United Way, in the Kenai Peninsula during the 20-year study period. The oil and gas industry provided the most support for this type of program for all the years of philanthropic data collected by McDowell Group. ARCO and BP Exploration were the major donors to all nonprofits throughout the region, but their money was not easy to get -nonprofits had to write formal grant requests for it. Smaller amounts of cash, equipment and volunteer services were more quickly available from companies operating on the Peninsula.

Outside of Kenai Peninsula United Way, the organization collecting the most cash was the Kenai Peninsula Food Bank, which served other nonprofits throughout the region. According to McDowell Group information, nearly 24 percent of contributions to Kenai social service groups went to the food bank, most of it from ARCO, with BP second in the running. Smaller donations came from Exxon, Unocal, Marathon, and Tesoro. Over the years, the food bank also received used vehicles from two companies, which the agency "certainly could not have afforded," said its director, Peggy Moore.

Though cash contributions to the food bank were high compared to other social service organizations, only a

small part of the food bank budget came directly from corporations. About 20 percent was from United Way, which collected large amounts every year from the oil and gas industry. Unlike many social service agencies, the food bank received no money from the state, except as reimbursement for a lunch program for low-income families. More than 30 percent of its income was from handling fees and dues paid by the organizations receiving the food.

Located in Kenai city, the food bank distributed food to about 60 organizations from Homer to Hope, including Native tribes, churches, the Salvation Army, women's shelters, children's camps, Boys and Girls Clubs, and others. Much of the food collected by the Kenai bank came from the statewide food bank in Anchorage (see chapter 3). The Kenai Peninsula Food Bank also ran a free daily soup kitchen, sometimes frequented by industry employees, who donated to the collection plate.

The food bank felt the pinch of oil company belttightening over the years, with deferred maintenance on the facility as a result. But the generosity of the oil and gas industry had "been absolutely critical" to the agency since its inception in 1988. The companies "played just a huge role" in what KPB nonprofits have been able to do, Moore said.

Kenai Peninsula women's shelters, senior citizen centers and hospices were also popular recipients of oil industry philanthropy. Together, these agencies received 39 percent of the dollars earmarked for health and human services. While they ranged in location from Seward to Homer, those serving the largest populations – Kenai city and Homer – received the most. McDowell Group found that BP and ARCO distributed their support throughout the Peninsula, while local companies kept their contributions closer to their operations in the city of Kenai. These agencies also received services in lieu of cash contributions.

Some nonprofits appreciated the help as much as the cash. A former director of the Kenai Senior Center said she seldom asked for cash, knowing the Kenai oil companies were "hit up all the time." The senior center often received cash and services, and it was the service she appreciated the most: clearing brush behind the facility; sweeping the parking lot; lending, setting up and taking down the tent for the annual July 4th barbecue; repairing the barbecue pit, and numerous other things senior citizens often find it hard to do. "I would far rather ask for help than money," she said.

The senior center started in 1971 in a trailer donated by Phillips Petroleum. It served about 370 people its first year. By 1998, more than 1,220 senior citizens were visiting the center each year for meals, wellness clinics, social activities and volunteer programs. The center also offered Meals on Wheels for shut-ins. The Kenai municipal government provided the facility, vehicles, and utilities. Most of its revenue came from federal, state and municipal grants, and the United Way; direct contributions from the oil and gas industry comprised less than 10 percent. But this was a very important percentage, because it provided events that would have been difficult for the center to put on each year, such as the annual Thanksgiving dinner and Valentine's Day breakfast, and ongoing services.

About 30 miles down the road in Soldotna, the experience has been different. The Soldotna Senior Center seldom asks for contributions because of its location. In response to requests, it has received small grants from ARCO and BP, but the center is off the radar screen of local oil operators. The center does receive United Way funds.

3. Kenai Peninsula United Way

Kenai Peninsula nonprofits share the wealth of United Way campaigns in both Kenai and Anchorage. Thousands of dollars collected by the Anchorage United Way are earmarked for Kenai by oil-patch employees who choose to live on the Peninsula but work elsewhere.

A Tesoro executive started the Kenai Peninsula United Way in 1985. It is now the umbrella organization for 26 agencies, ranging from Boys and Girls Clubs to Senior citizen's centers. Kenai area oil and gas companies are one of the largest contributors to the Kenai United Way – averaging about \$150,000 in contributions annually. Without industry contributions, Kenai nonprofits would be "hurting...The oil industry does a tremendous amount during United Way's sixweek campaign. Even the agencies that are down on oil realize that industry giving is vital to their organization" said United Way Executive Director Helen Donahue."

Campaign pledges from oil and gas companies ranged from 31 percent to 70 percent. The corporate match to employee contributions has fluctuated with the region's oil-driven economy. For example, Tesoro in 1998 reportedly paid 75 cents to each employee's \$1, rather than its previous dollar per dollar match. Still, the Kenai United Way received substantial direct support from Tesoro that year. Though ARCO and BP did not have operations on the Kenai, the Kenai United Way raised sizable amounts from both companies that generally were matched dollar per dollar.

⁴⁴Donahue was Kenai United Way director at the time of the interview for this research, but has since retired.

Үеаг	Campaign Goal	Raised	Oil Company Contributions	Percent
1988	\$ 260,000	\$ 329,000	\$ 103,563	31 %
1989	320,000	357,000	206,041	58 %
1990	350,000	408,000	283,327	69 %
1991	420,000	458,000	281,424	61 %
1993	n/a	n/a	n/a	n/a
1994	n/a	n/a	n/a	n/a
1995	n/a	n/a	303,166	n/a
1996	425,000	420,000	293,463	70 %
1997	425,000	445,000	310,295	70 %

OIL CONTRIBUTIONS TO KENAI PENINSULA UNITED WAY

Source: Kenai Peninsula United Way.

Local oil and gas industry employees sit on the 13member Kenai Peninsula United Way board. Their expertise has been helpful and made fund-raising easier over the years. As liaisons to the firms, the board members make the United Way presentation to employees at the start of the annual campaign; payroll deductions have made employee contributions effortless.

The United Way is the largest agency on the Kenai Peninsula. Industry donations have allowed it to serve more Kenai nonprofits, some of which do not receive additional corporate dollars. While most of the nonprofits also get state funds, without oil contributions to United Way, the Kenai Peninsula "would have more domestic violence, more food bank recipients, more kids in trouble," Donahue said. All of the United Way agencies would be affected. As for the industry's overall impact on the Kenai: "They (oil and gas companies) bought houses, buy groceries, are Kenai's biggest employer. We would survive" but it would be tough in the Kenai without them.

4. Youth Development and Recreation

About 20 percent of total industry philanthropy on the Kenai went to Youth Development, including Boys and Girls Clubs, Cub and Boy Scouts, Brownie and Girl Scouts, Campfire Girls, 4-H clubs, and Junior Achievement. Ninety-five percent of that went to Boys and Girls Clubs, according to McDowell Group information. ARCO again led the pack, with Phillips Petroleum second. The Kenai clubs "would not have come into existence without the support of the oil companies," said Suzanne Little, the clubs' executive director. At one time 70 percent of the clubs' operating funds came from oil; in 1999, corporation dollars comprised 9.3 percent.

Most of the clubs' oil dollars were undesignated, which Little called "the best kind of money in a nonprofit world." The operating funds allowed the clubs to run after-school centers in Kenai and Seldovia for youth ages 6 to 18. The industry also maintained seats on the clubs' board of directors. Six percent of the clubs' revenue was from United Way, and other revenue came from fund-raising activities, grants, and program fees. The club diverted a large portion of the oil dollars to scholarships for youth who could not afford the fees for the programs and sports leagues in which they wanted to participate. More than \$14,000 in scholarships were provided each year.

Companies operating on the Kenai usually made contributions to youth development organizations that were close to home. As part of company policy, Unocal gave only to Kenai scout troops, 4-H, Junior Achievement and other clubs, and did not support those organizations in Anchorage where there were simply too many of them.⁴⁵ Phillips Petroleum likewise contributed only to local programs.

Recreation activities provide other examples of contributions that stay in the community. Little leagues, swim clubs, basketball camps, hockey, Special Olympics, and flyfishers, among others, drew about \$38,000, or 3 percent of Kenai philanthropy, according to McDowell Group data. This category captured most support from BP Exploration, but none from ARCO. Some of BP's sponsorship appeared to be employee match gifts to favorite organizations. Unocal gave the most of the local companies, followed by Phillips and Marathon. Again, since so little data was available from Marathon before 1993, any comparison is problematic.

5. Education and Community

Six percent of industry contributions in the Kenai went toward education. Almost half the education contributions went to the Kenai Peninsula School District and individual schools. While the scales appear tipped toward ARCO and BP, due to one large ARCO gift to the University of Alaska at Kenai and some large BP contributions, Unocal's donations showed the commitment the company has made to keep its dollars on the Kenai Peninsula.

Community and civic organizations captured 5 percent of nonprofit gifts, nearly all from local companies. Chambers of commerce, salmon derbies, the Elks and other fraternal orders make up this category, among other groups. Just under \$50,000 went to these nonprofits between 1989 and 1995, according to McDowell Group information.

6. Environment/Wildlife

One large \$150,000 gift to the Kenai River Conservancy project so skewed the environment category that it ranked third on the philanthropy scale. All other donations to Kenai environmental organizations totaled \$28,800 over a 10-year period. Land trusts, natural history societies, Trout and Ducks Unlimited, and Kenai River habitat projects rounded out the list. Though areas of the Kenai were affected by the Exxon Valdez oil spill, the McDowell study team found just one Exxon contribution to this category, a gift to the Homer Society of Natural History.

C. Summary

With about 8 percent of Alaska's population, the Kenai Peninsula Borough received an estimated 2 percent of the industry's contributions to Alaska nonprofits. ARCO and BP continued to be the largest givers, though neither had holdings in the region for the latter part of the study period. BP and ARCO employees who lived in the region were instrumental in diverting dollars to their favorite hometown nonprofits. Local companies – Unocal, Phillips Petroleum, and Marathon supported Kenai nonprofits through cash and --services. Their employees were also very active in the community, particularly the city of Kenai. Growth in the KPB nonprofit sector "would have to be as a result of oil, because a lot of people who support nonprofits work for oil or have some connection and their contributions have helped the expansion of services," said KPB Mayor Mike Navarre.

Soldotna Rep. Gary Davis believed that some Kenai nonprofits would not be in existence without seed money from oil and gas companies. "When it was realized that large donations might be available, people started working to get the programs off the ground," he said.

As in Anchorage, the Kenai companies are often the first to be asked by nonprofits for financial assistance and volunteers, but "they've been there for them," Davis said. If company contributions and services

⁴⁵ Roxanne Sinz, public affair consultant, Unocal . Interview by author.

were to dry up, he said, most of the nonprofit agencies would not operate as well.

It's worked both ways. Giving money and time to nonprofits has been good public relations for the oil and gas companies operating in the region. "(P)eople realize they're part of the community and not here to take the oil and run," Davis said.

Navarre, a long-time Kenai legislator who was elected KPB mayor in 1996, put it this way: The oil and gas business is "not viewed as Big Oil in Kenai. The people who work for these companies live in the communities, they go to the churches, volunteer for the nonprofits, coach little league. (Oil company) employees are a big part of the community."

Chapter IV: Northwest Arctic Borough

A. Introduction

Cut by the Arctic Circle, the Northwest Arctic Borough is home to less than 7,000 people; most, Inupiat Eskimo." Kotzebue is the regional center and the largest of 11 villages, with nearly 3,000 residents. About 10 people live in Candle, a remnant of a bygone mining days.

The Inupiat here were incorporated into the NANA Regional Corporation in 1971 under the Alaska Native Claims Settlement Act. Many of the Inupiat people straddle two cultures: the traditional, subsistence Eskimo culture that depends on the land and its bounty, and the Western consumer economy that depends on cash, commerce, and jobs. The Northwest Arctic is the second largest borough in the state, spread out over 36,000 square miles. State economists describe this vast region as "one of the most economically and culturally unified political subdivisions in the state." No other borough has a larger concentration of Native Alaskans. The Northwest Arctic also has higher unemployment and lower incomes than most of the rest of the state. The public sector - government and the school district -- is the largest employer in the region; Maniilag Association, a regional nonprofit social service agency, is the second largest employer. NANA is the fastest growing private-sector employer, and accounts for one in five jobs in the borough.

Zinc, not oil and gas, leads the mining industry here. The Red Dog Mine, a joint venture between NANA and Cominco Alaska, Inc. is the world's largest zinc concentrate producer. The Red Dog is the single largest employer in the Northwest Arctic Borough; a majority of its employees are NANA shareholders. Most of the work force is on a two-week schedule at the mine, with one week off. Three Northwest Arctic villages were included in this study of philanthropic giving: Kotzebue, Noorvik and Kiana. Noorvik, on the bluff of the Kobuk River, was incorporated as a second class city in 1964. Just under 600 people lived in Noorvik in 1998; its population was 531 in 1990. Kiana, incorporated in 1969, was smaller, having grown from 385 in 1990 to 402 in 1998. In communities outside Kotzebue, few opportunities exist for full-time employment. In Kiana and Noorvik, work was limited to a few jobs in the local school, city government, the local store, or Maniilaq Association. A few workers commuted to Red Dog.

Oil industry employment in the region was generally limited to support services run by NANA Regional Corporation's business ventures on the North Slope and in Anchorage. The corporation employed some shareholders from Northwest Arctic villages that travel to the Prudhoe Bay sites on a two-week on / off work schedule.

The private-sector economy in the Northwest Arctic Borough was growing, but the region's third-sector (nonprofit) economy was tiny compared to other parts of the state. Maniilaq Association was the largest nonprofit, providing services across the region that in urban communities would be the business of several nonprofits. Other nonprofits were connected to NANA.

If this philanthropic study included gifts from the entire mining industry, most contributions to the Northwest Arctic would come from the Red Dog Mine, according to McDowell Group interviews. Industry support in the NANA region comes from the Cominco-operated mine, and there is little from oil. But state oil revenue made it easier to build the Red Dog Mine. The State of Alaska, through the Alaska Industrial Development and Export Authority, authorized the issuance of over \$103 million in bonds to build a road and port facility at the mine site. A new fund was created within AIDEA to

⁴⁶ Alaska Department of Labor, Alaska Economic Trends, January 1998.

[&]quot; Ibid.

support the building of the road and port project. Due to Alaska's oil wealth and its excellent rating on the bond market, the bonds were relatively easy to issue.⁴

The oil industry reported \$51,582 in contributions to the Northwest Arctic Borough for the years 1985 to 1995, about .1 percent of statewide total. While oil industry gifts to the region are likely under-represented due to limitations of the data collected for this study, interviews indicate very few oil dollars were channeled here. The borough simply was "not on their radar screen."

B. Trends

When Maniilaq's Tiepelman was asked about oil industry giving in the Northwest Arctic, he said, "That's pretty easy. We didn't get anything."

Only 15 contributions appear in the McDowell Group's total of \$51,582 philanthropy to the Northwest Arctic Borough. Exxon was the most consistent contributor to Maniilaq Association between 1989 and 1993. Maniilaq is the primary social service provider for the Northwest Arctic, conducting both in- and out-patient alcohol and drug abuse programs and public health nursing in Kotzebue and the villages. It also runs a facility for the developmentally disabled, a women's crisis center, and the Kotzebue Senior Center. Maniilaq operates the Kotzebue Regional Hospital on contract with the Indian Health Service. Primarily funded by state and federal grants, Maniilaq Association's annual budget is about \$34 million. Grants from Exxon were used to fill a gap in the Kotzebue Senior Center's state funds for elders' home care, including hot meals and other services that allow

elders to live in their home as long as possible.³⁰ Both BP Exploration and Exxon contributed scholarship monies to the Robert 'Aqqaluq' Newlin Sr. Memorial Trust, a NANA Crop. nonprofit. Two contributions in the arts and culture category went to the NANA Museum of the Arctic in Kotzebue, and a third to KOTZ-FM public radio, which serves the region.

* Marie Greene, former director, Maniilaq Association; currently NANA Regional Corp., interview by author.

Three donations went to community programs in Kotzebue. None of the grant money was directed at activities or programs in Kiana or Noorvik, although the villages could benefit from borough-wide grants to Maniilaq, the radio station, or for college scholarships.

⁴ Valerie Walker, Deputy Director, Finance, AIDEA.

[&]quot; Interview, Dennis Tiepelman, director, Maniilaq Association

TABLE IV.1

CONTRIBUTIONS TO NORTHWEST ARCTIC BOROUGH, 1990-1995*

Year	Organization	Category	Amount
1990	KOTZ-AM	Arts/Culture/Humanities	7,500
1995 1989	Kotzebue Alumni Association Kotzebue Trade Fair	Community/Civic Community/Civic	500 1,000
1990	Kotzebue Trade Fair	Community/Civic	1,000
1989	Maniilag Association	Health/Human Services	4,000
1990	Maniilaq Association	Health/Human Services	4,000
1991	Maniilag Association	Health/Human Services	4,000
1992	Maniilag Association	Health/Human Services	2,000
1993	Maniilag Association	Health/Human Services	2,000
1995	NANA Foundation	Education	15,000
1989	NANA Museum of the Arctic	Arts/Culture/Humanities	2,000
1990	NANA Museum of the Arctic	Arts/Culture/Humanities	2,000
1993	Robert 'Aggalug' Newlin Sr. Memorial Trust	Education	2,000
1994	Robert 'Aqqaluq' Newlin Sr. Memorial Trust	Education	2,000
1995	Robert 'Aggalug' Newlin Sr. Memorial Trust	Education	2,000

*Represents only contributions reported to McDowell Group by oil company sources.

Newspaper articles and key informants indicate other benefits to the Northwest Arctic from oil industry gifts. Key informants recalled that Exxon helped sponsor a reindeer research trip to Russia when the region was acquiring reindeer herds. In the 1970s, NANA held an oil and gas agreement with Chevron, which required Chevron to donate money to NANA scholarships. Since then, many of the agreements NANA has put together with industry were set up to require some sort of corporate donation.³¹

In the early 1980s, a statewide Alaska Public Radio Network program called "Neighbors" was underwritten by BP, with some segments produced at KOTZ. The station, however, never realized any contributions for its work. Northwest Arctic athletes realized some benefits from ARCO, when in 1984, it was a prime sponsor of Heartbeats of Alaska, the Eskimo game and dance competition. Northwest Arctic youth also participated in the ARCO Jesse Owens games held annually in Kotzebue, Anchorage, Fairbanks and Nome. Some athletes went on to compete in the national games in Los Angeles, for the national competition courtesy of ARCO Alaska. ARCO canceled the games indefinitely in 1994.

Northwest Arctic students attending the University of Alaska Fairbanks find the NANA House on campus a comfortable bit of home. One key informant recalled some contributions to NANA House, a place where students can go for Native food and camaraderie. Other educational dollars began flowing n the late-1990s from Alyeska Pipeline Service Co. to the Kotzebue IRA for scholarships to students wanting to study in oil-related fields. The NANA Corporation's Aqqaluq Trust also gets scholarship funds from Alyeska with the same caveat.

Since 1996, ARCO and Exxon have supported the Aqqaluq Trust's Camp Sivunniugvik – an Inupiaq culture summer camp for youth about 25 miles outside Kotzebue. Exxon also has contributed to the summer jobs program sponsored by the Aqqaluq Trust. BP

⁵¹ Pete Schaeffer, president, Kotzebue IRA, interview by author.

Exploration has donated some funds, but the Trust has not been aggressive in finding corporate contributions. Only about 2 percent of the Trust's support comes from oil, and while the money is appreciated, it has had little effect on programs funded by the Trust, according to its director.

Community leaders say the major benefits from oil are indirect. The region benefits from state grants such as municipal assistance and revenue sharing, and NANA Corporation's partnerships with oil production and support companies that provide jobs and profits for shareholders. NANA shares its profits from these ventures in annual dividends.

Pete Schaeffer, president of the Kotzebue IRA, put it this way: "For the most part, we're a ways away from the pipeline."

Oil industry giving to rural nonprofit organizations has primarily been confined to the pipeline corridor, starting at the North Slope. Nonprofit associations closer to the wellhead were the recipients of nearly \$700,000 in charitable giving, 1.3 percent of the statewide total. The actual amount that went to these North Slope Inupiat Eskimo villages was likely much larger than the data indicates.

Oil drilling in Prudhoe Bay was underway long before any contributions to the North Slope appear in the McDowell Group database. The first \$45,000 went to the Alaska Anthropological Association in 1985 for an archeological dig on Pingok Island. But in the late '70s, statewide arts groups were touring the North Slope, courtesy of oil companies anxious for good relations with the Eskimo people most closely affected by exploration and extraction. Since that time, village Inupiat dance groups, choirs, North Slope schools, sports teams, public radio, the Mothers' Club of Barrow and many others have received annual donations.

Some contributions to North Slope nonprofits indirectly benefit the Northwest Arctic. Examples include grants to the Inuit Circumpolar Conference and the Alaska Eskimo Whaling Commission, with members from the Northwest Arctic. These Native organizations rally political advocacy throughout the Arctic region, lobbying on federal and state issues on subsistence, language, Native policy, and environmental issues stemming from oil company exploration and drilling in Native regions.

Other indirect contributions include the World Eskimo Indian Olympics. BP Exploration helped sponsor the games in Fairbanks from 1989 – 1995, in which Northwest Arctic athletes participated.

C. Noorvik and Kiana

Most of the money to the Northwest Arctic flows through NANA Corporation or other regional entities and filters down to the communities. There have been few or no direct contributions to Noorvik and Kiana. Key informants ranging from city managers to school secretaries recalled no oil industry contributions of any kind to these small communities. Money did not pass through the city or the schools. Even traveling basketball teams went without oil company sponsorship. But small rural Eskimo villages are not likely to have organized nonprofits clamoring for cash donations. Even where agencies do exist, sophisticated fund-raising activities do not.

The Noorvik Native Community, the only nonprofit in the village at the time of this research, received a grant from ARCO in 1998. The money was used to match funds from the Alaska Department of Commerce and Economic Development for a summer youth employment program. Council leaders applied for the funds when they received a letter from the company stating that tribal grants were available. Their success spurred them to try for a 1999 grant. Before the letter, the "tribe wasn't really given an opportunity" to apply for oil industry grants, according to its manager. In truth, the tribe didn't realize such funds were available.

The common reply when Kiana key informants were asked about oil company contributions: "I haven't heard of any." Villagers were not aware of the sophisticated world of grantsmanship. As Willie Hensley, former NANA Regional Corp. president, said: "It takes a lot of aggressiveness on the part of a village to go after it (oil money). They don't even know how."

Though the Kiana Traditional Council also ran a

summer youth employment program, it received only a state grant; the possibility of corporate grants seemed farfetched. Some Kiana students may have received scholarships. A key informant recalled that at least one student won a college scholarship funded in part by an oil company.

D. Summary

The Northwest Arctic is not without its own oil production potential. Several companies bid for Chukchi Sea oil leases, but met with resistance from many Inupiats who did not want drilling in the region. Despite the economic impact oil production could have, they opposed drilling, concerned about the impact it would have on the environment, marine mammals, subsistence, and their culture. During this time a succession of public relations advertising appeared in the *Arctic Sounder*, the local newspaper. Most of the ads were paid for by the Alaska Oil and Gas Association. The study team, however, found no evidence of increased grant making.

Over the years several companies, including Chevron, Shell Western, and Texaco, explored the region. Some scholarship funds grew out of agreements between Chevron and local entities, and a few workers volunteered at KOTZ public radio. Shell Western reportedly did little to promote itself. According to key informants, the company leased office space but never used it, and hired a few people locally as expediters. Once company officials took a group of residents to the platform. Shell Western "was in and out of Kotzebue, and not around very long," said one informant. Long enough to gather opposition but not long enough to turn on the spigot of generosity.

The Northwest Arctic Borough is too far off the beaten path to attract many contributions. Most here believe oil companies "don't figure they're going to get any marketing or PR out of it," so they send their gifts to Alaska's urban centers and the North Slope, where more people are likely to see the effect of Big Oil.

Since the pipeline days, the NANA Corporation has actively pursued contracts with the oil industry. But these have not resulted in cash contributions to NANA villages or their nonprofits. Rather, the agreements have "translated into employment. It's provided a livelihood for a lot or people," Hensley said. NANA subsidiaries, the Red Dog Mine, and NANA partnerships accounted for about 2,000 direct jobs and another 1,000 secondary jobs in 1996, according to McDowell Group research. Some shareholders that live in the Northwest Arctic Borough have worked in these jobs, but the greatest benefit has probably been in shareholder dividends. Between 1990 and 1998, \$12.4 million in dividends were distributed to shareholders living in the NANA region.³²

While direct grants have been minimal, oil has improved the quality of life in the Northwest Arctic. Villages now have schools, thanks to the state's oil revenue. State and federal funds have helped build water and sewer systems in some communities. Electricity, telephone, even television were all brought to the villages when state government coffers were bulging. Village power rates are subsidized. Residents receive Permanent Fund Dividend checks and larger NANA dividends.

As production waned, profits fell and Alaska oil companies restructured, state funds to rural Alaska have decreased and the Northwest Arctic will feel some pinch. Key informants do not tie the Borough's economy to oil; they say the Red Dog Mine will have a greater effect. Like many Alaska Natives in rural Alaska, the residents of the Northwest Arctic were more concerned about the bounty of the land and survival of the subsistence lifestyle and culture, than the bounty that could come from oil industry philanthropy.

³² McDowell Group, *The Economic Impacts of NANA Regional* Corporation, May 1998.

Summary: Oil Industry Philanthropy in Alaska

Despite extensive efforts to quantify oil company philanthropy throughout the 20-year study period, complete data was not obtainable for most years. Records supplied by the oil companies specifically reference \$53 million in grants spread over the years of 1980 to 1995. A little more than half of this amount can be associated with specific grants. (See Appendix A). The remainder was reported by the companies in aggregated form, either grouped by type of grant (arts, education, etc.) or, in some cases, simply as a lump sum covering a period of years. Although these limitations are significant, the study team believes that the information available gives a good indication of the types, sizes and regional distribution of grants made by Alaska oil companies during the 20-year study period.

The State of Alaska reaped \$62 billion in revenues from 1978 to 1995 from oil that was worth \$300 billion in 1995 dollars. From 1975 to 1995, the oil and gas industry gave at least \$60 million and perhaps as much as \$80 million to the charities and nonprofit institutions that helped improve the humanitarian and cultural quality of Alaskans' lives.

During the period of oil development, oil company approaches to philanthropy in Alaska changed and evolved. Fluctuations in the overall amount of giving roughly follow the fortunes of the industry worldwide. However, trends also reflect evolving philanthropic strategies that saw less money distributed at the discretion of individuals and more to meet corporate priorities. Finally, growth in Alaska's nonprofit sector created pressure to stretch philanthropic dollars.

To an extent, corporate giving reflects corporate culture. Alaska's oil companies have been part of a national trend toward more and more sophisticated grant-making. While the desire to be a good neighbor remains a significant motivation for corporate donations, more and more companies recognize that philanthropy may also be a means to an end. Philanthropic strategies have implications for human resources, marketing, governmental affairs and other corporate operating departments. In the words of a Lockheed Corporation executive, "Giving money wisely is as hard as making it." Alaska's oil companies have been faced with thousands of requests over the years for a bit of their cash; their decisions have become big business. ³³

Oil company philanthropy looms particularly large in Alaska. Unlike many regions of the country, Alaska's industrial sector is primarily resource-based. Industries such as financial services, pharmaceuticals and consumer products, which have had a large charitable impact on other states, are relatively unknown here. Further, the large private foundations such as the Ford Foundation, the MacArthur Foundation and the Pew Charitable Trusts are not particularly active in Alaska. Elsewhere, private foundations have had more effect on the types of social programs undertaken by the nonprofit community.

Over the years, nonprofit organizations turned oil company donations into a huge range of social benefits. For many of these organizations, changes in support levels have created challenges, but most acknowledge that funding uncertainties are a fact of nonprofit life. While some organizations were unable to adapt to decreases in oil company support, many others were able to diversify their funding and become stronger.

Study data indicates that charitable contributions were likely lower for several years after the 1985 drop in world oil markets. However, data is too incomplete to draw firm conclusions. ARCO restructured its charitable foundation in 1984-85, reducing staff and cutting grant-making by approximately 50 percent nationally. During the same period, the number of ARCO employees fell by 46 percent. Some grant funds were not lost, but reallocated from the foundation to local corporate headquarters in ARCO's major areas of business, including Alaska.⁴ Alaska grants from the foundation dropped from \$1.2 million in 1984 to \$0.6

³³ Shafer, "Giving in Alaska," p. 25.

⁵⁴ Atlantic Richfield Foundation Annual Report, 1985.

million in 1985. Unfortunately, the amount of grants made directly by the corporation is not available prior to 1989.

BP Exploration was also unable to supply grant data prior to 1989. However, a company spokesperson estimated that grants during the mid-1980s remained steady at approximately 1989 levels. Alyeska Pipeline grants fell slightly from 1984 to 1985, then began rising steadily until 1993, when they fell again.

It is possible that perceptions of a drop in oil company philanthropy are mainly a result of the ARCO restructuring. ARCO Alaska and the ARCO Foundation represent nearly 55 percent of the documented Alaska grants made between 1975 and 1995. BP Exploration added another 25 percent. So when we speak broadly of the impact of oil industry philanthropy, particularly in the second half of the study period, most of that impact comes from just two companies.

Social services, education, and the arts and humanities have been the most popular grant-supported causes. The most prominent institutions often got the biggest grants, and the state's urban centers received the most funding by far. Oil companies tended to give where their employees worked and lived. They actively encouraged those employees to leverage company dollars through their own donations and volunteerism. Those regions that were "a ways away from the pipeline" went largely unnoticed.³⁰

As oil production declined, there was a movement to wean those organizations most dependent on industry support. This was particularly true in Anchorage. ARCO, the largest grant-maker, joined with the most successful recipient, United Way, to work with other nonprofits on ways to improve their support from all public and private sectors. As declining production and the current wave of oil industry mergers take us into the next century, community involvement strategies and budgets are likely to continue to change.

Ironically, the study team found some companies reluctant to talk about their good deeds. As noted, the

55 Schaeffer.

team estimates that contributions documented during the study represent only about two-thirds of the amount actually given. In some cases this was due to lack of records and/or manpower to retrieve the information. In others, the study team suspects that companies preferred not to have their philanthropic activities tracked next to those of other companies, nor their various grantees comparing notes on who gets what. While foundations are legally required to make their grants public, corporations are not. The McDowell Group is grateful to all the companies that provided information for this study.

Appendix A

Nonprofit Agency Categories and Regions of Study

Nonprofit Agency Categories and Regions of Study

Each company used different categories for reporting their contributions, making it necessary to standardize the types of nonprofit agencies receiving the funds. To do that, McDowell Group adopted The Foundation Center's grants classification system. The Foundation Center is an independent nonprofit clearinghouse for information on foundations, corporate giving, and related subjects for grant-seekers, grant-makers, researchers, policymakers, the media and general public. The study team worked with the Center's San Francisco and New York libraries, its archive center at Indiana University library, as well as through the State of Alaska Library and the University of Alaska Anchorage consortium library.

Some classifications were combined in this analysis into seven broad categories. The following categories represent the majority of nonprofit agencies that received funds from the Alaska oil companies participating in this research.

Arts/Culture/Humanities:

Alaska anthropological association Archeology digs Art and music festivals Arts councils Choirs Dance Groups Language Museums Native elders and youth programs Opera groups Public radio and TV Symphony, concert associations Theatres Writers' contests

Community/social action:

Alumni Association parties American Veterans organizations Chambers of Commerce Community business programs **Community Economic Development Councils** Golf tournaments / salmon derbies Lions, Rotary, Junior League, etc. Low-income housing improvement projects Martin Luther King Jr. programs Non crisis women's programs Non-specific contributions to boroughs, communities Non-specific contributions to minority groups Non-specific contributions to Native groups Non-specific contributions to professional organizations, including Black Engineers, Women Engineers, Geophysicists, Petroleum Engineers Visitors bureaus Volunteer awards Volunteer programs Women's achievement awards

Education:

Child development Community colleges Community schools Friends/ foundations for libraries Job and vocational training Libraries Literacy Public school contributions Scholarship programs Special education University contributions (unless designated for noneducational use)

Environment/Wildlife:

Arctic data information center Arctic pollution conferences Bird care Bird research Community clean-ups Conservation groups, including Nature Conservancy, Trout and Ducks Unlimited Fish and game research Hazardous waste conferences Landscaping Litter-free programs / recycling Zoos

Health/Human Services:

Children's advocates Crisis centers/ crisis hotlines Day care Family service programs Food banks Food kitchens/shelters for homeless Foster parent programs Health centers Hospice/home cares Mental health programs Missions Rape/Physical abuse counseling programs

Health/Human Services, cont'd:

Salvation Army Search and rescue Senior citizen programs Special needs day care Substance abuse programs Toys for Tots United Way Volunteers of America Women's shelters YMCA/YWCA

Recreation:

Amateur sports leagues Athletic associations Athletic Booster Clubs Camping Chess clubs Community recreation centers Fairs, Fair associations Parks and playgrounds Public school athletic programs Semi-professional sports Sled Dog races Special Olympics Swimming pools University athletic programs Youth Development: Big Brothers/Big Sisters Boys and Girls Clubs Boys and Girls scouting programs Civil Air Patrol Future Farmers/Future Homemakers 4-H programs Junior Achievement /Youth business programs Youth Centers Youth for Christ

REGIONS OF STUDY

Most of the contributions were reported by recipient organization and geographic location. Where location was not available, attempts were made to distinguish the region. The regions of study were:

- 1. Statewide
- 2. Municipality of Anchorage
- 3. Kenai Peninsula Borough
- 4. Southeast Alaska
- 5. Western Alaska
- 6. Fairbanks and surrounding communities
- 7. Matanuska-Susitna Borough
- 8. Prince William Sound
- 9. North Slope
- 10. Interior
- 11. Northwest Arctic Borough

Appendix B

Nonprofit Recipients

Year	Organization/Name	Region	Organization/Type	Amount
1980 1980	Aleska Bar Association	1	Community/Civic Community/Civic	1,000 150
1980	Aleska Black Caucus Aleska Black Caucus	1	Community/Civic	150
1980	Alaska Council on Economic Education	1	Education	1, 0 00
1980	Aleska Fectival of Music	1	Arts/Culture/Humanities	1,200
1980	Alaska National Multiple Sciercels Society	1	Health/Human Services	500
1980	Alaska Nurses Association	1	Community/Civic Community/Civic	421 500
1980 1980	Alaska Pasce Officers Association Alaska Photographers Guild	;	Arts/Culture/Humanities	50
1980	Aleska State Chember of Commerce	1	Community/Civic	1,500
1980	Alaskan of the Year, Inc.	1	Community/Civic	150
1980	American Legion Boy's State	1	Youth Development	- 150
1980	Close-Up Foundation	1	Education	475 240
1980 1980	Common Sense for Alaska, Inc. Easter Seal Society	1	Community/Civic Health/Human Services	240
1980	Food Bank of Alaska	1	Health/Human Services	250
1980	Food Bank of Alaska	1	Health/Human Services	300
1980	Fratemal Order of Alaska State Troopera	1	Community/Civic	100
1980	Iditarod Trall Committee	1	Recreation/Leisure Activities	200
1980	March of Dimes	1	Health/Human Services Health/Human Services	25 100
1980 1980	March of Dimes March of Dimes		Health/Human Services	200
1980	Miss Alaska Scholarship Pageant	1	Education	1,000
1980	Mise World Eskimo-Indian	1	Arts/Culture/Humanities	150
1980	Resource Development Council	1	Environment/Wildlife	250
1980	Resource Development Council	1	Environment/Wildlife	250
1980	SOME.	1	Health/Human Services Health/Human Services	500 3,000
1980 1980	Salvation Army Thester Guild	1	Arts/Culture/Humanities	500
1980	Young Alaska Business 81	1	Youth Development	500
1980	Alaska Children's Services	2	Health/Human Services	1,250
1980	Aleska Pacific University	2	Education	50,000
1980	Alaska Repertory Theatre	2	Arts/Culture/Humanities	1,250
1980	Alpine Handicapped Sid School/Gary King's	2	Recreation/Leisure Activities	250
1980 1980	American Cancer Society/Anchorage Chapter	2	Healt/Human Services Healt/Human Services	500 100
1980	American Diabetes Association Anchorage Armed Services YNCA	2	Health/Human Services	175
1980	Anchorage Business & Professional Women's Club	2	Community/Civic	200
1980	Anchorage Business & Professional Women's Scholarship Fund	2	Education	100
1980	Anchorage Chamber of Commerce	2	Community/Civic	100
1980	Anchorage Chamber of Commerce	2	Community/Civic	250
1980	Anchorage Chamber of Commerce	2	Community/Civic	500
1980 1980	Anchorage Children's Center	2 2	HealtyHuman Services Arts/Cultura/Humanities	1,000
1980	Anchorage Civic Opera Anchorage Civic Opera	2	Arts/Culture/Humanities	1,250
1980	Anchorage Community YMCA	2	Health/Human Services	582
1980	Anchorage Northern Knights	2	Recreation/Leleure Activities	260
1980	Anchorage Police Department Employees	2	Community/Civic	500
1980	Anchorage Rescue Mission	2	Health/Human Services	4,200
1980	Anchorage Sourdough Chapter of Sweet Adelines, Inc.	2	Arts/Culture/Humanities Recreation/Leisure Activities	100 300
1980 1980	Anchorage Women's Softball Leegue Anchorage Youth for Christ	2 2	Youth Development	500
1980	Basically Bach Feetival	2	Arts/Culture/Humanities	500
1980	Boys Club of Alaska	2	Youth Development	500
1980	Chamber of Commerce Honor the Arts Program	2	Arts/Culture/Humanities	1,000
1980	Diamond Little League	2	Recreation/Leisure Activities	300
1980	East High Parent Booster Club	2 2	Recreation/Leisura Activities Education	250 100
1980 1980	Fairview Community School Glacler Pliots	2	Recreation/Leisure Activities	480
1980	Hope Cottages	2	Health/Human Services	1,250
1980	Junior Achievement of Alaska	2	Youth Development	1,500
1980	KAYM	2	Arts/Culture/Humanities	2,000
1980	Leegue of Women Voters of Anchorage	2	Community/Civic	250
1980 1980	Mayor's Prayer Breakfast Meais on Wheels	2	Community/Civic Health/Human Services	100 200
1980	Midnight Sons Chorus	2	Arts/Culture/Humanities	150
1980	Nunaka Valley Little Leegue	2	Recreation/Leisure Activities	250
1980	Old Town Reunion Committee	2	Community/Civic	450
1980	Petroleum Wives Club	2	Community/Civic	100
1980	Propeter Club Sector Mich School	2	Recreation/Leisure Activities Education	250 290
1980 1980	Service High School Spenard Rotary	2	Community/Civic	300
1980	Suicide Pravention & Crisis Center	2	Heelih/Human Services	750
1980	Sweet Adelinas, Inc.	2	Arts/Culture/Humanities	200
1980	Tanaka's Martial Arts Academy	2	Recreation/Leisure Activities	100
1980	Tri Me Teen Club, Inc.	2	Youth Development	300
1980	United Way of Anchorage	2	Health/Human Services	52,782
1980 1980	United Way of Anchorage University of Alaska Anchorage	2 2	Health/Human Services Education	763 248
1980	Visual Arts Center of Alaska	2	Arts/Culture/Humanities	500
1980	Junior Achievement Community Committee For Kenal	3	Youth Development	240
1980	Silika Summer Music Festival	4	Arts/Culture/Humanities	500
1980	Alaska Fine Arts Camp	6	Arts/Culture/Humanities	250
1980	Chena Goldstream Volunteer Fire Department	6	Community/Civic	5,000
1980 1980	Fairbanks Gold Panners Fairbanks Youth Football	6	Recreation/Leisure Activities Recreation/Leisure Activities	360 1.000
1980	Ferdands Youth Football Interior Girls Softball League	6	Recreation/Leisure Activities	1,000
1980	KUAC Public Broadcasting System	6	Arts/Culture/Humanities	1,400
1980	United Way of Tanana Valley	6	Health/Human Services	5,000
1980	University of Alaska Fairbanks	6	Education	500

÷

Year	Organization/Name	Pegion	Organization/Type	Amount
1980	Alyeska/Vaidez City Volleyball Leegue	8	Recreation/Leisure Activities	500
1980 1980	Copper Valley Little Leegue Prince William Sound Community College	8	Recreation/Leisure Activities Education	300 2.000
1980	Valdez Ella Club	8	Community/Civic	200
1980	Valdez Gold Rush Days, Inc.	8	Recreation/Leisure Activities	150
1980	Valdez Little Leegue Assn.	8	Recreation/Leisure Activities	300
1980	Valdez Men's Basketball Team	8	Recreation/Leisure Activities	200
1980 1980	Valdez Men's Softball Team Valdez Winter Cernival	8	Recreation/Leisure Activities Recreation/Leisure Activities	450 1.000
1980	Della Chamber of Commerce	10	Community/Civic	300
1980	Data Hockey Association	10	Recreation/Leisure Activities	300
1980	Detana Fair Association	10	Recreation/Leisure Activities	
			Statewide total	165,491
¥	Occupies the Plane	Sector	Organization/Type	Amount
Year 1981	Organization/Name Alasta Black Caucus	Region 1	Community/Civic	250
1981	Alaska Black Caucus	i	Community/Civic	250
1981	Alaska Council on Economic Education	1	Education	1,000
1981	Alaska Festival of Music	1	Arts/Cultura/Humanities	1,250
1981	Alaska Lung Association	1	Health/Human Services	1,000
1981 1981	Alaska Peace Officers Association Alaska Photographers Guild	1	Community/Civic Arts/Cuiture/Humanities	500 50
1981	Alaska Visitora Association	i	Community/Civic	150
1981	Alaskan of the Year, Inc.	1	Community/Civic	150
1981	Easter Seel Society	1	Heelth/Human Services	200
1981	First Ledy's Volunteer Awards	1	Community/Civic	250
1981 1981	Food Bank of Alaska Iditarod Trail Committee	1	Health/Human Services Recreation/Leisure Activities	500 200
1981	Multiple Scierosis Society	,	Health/Human Services	500
1981	Muscular Dystrophy Association	1	Health/Human Services	210
1981	National Engineers Week	1	Community/Civic	200
1981	Science & Engineering Fair, Inc.	1	Education	250
1981 1981	Special Olympica - Alaska Young Alaska Business 81	1	Recreation/Leisure Activities Youth Development	500 600
1981	Abbott-O-Rabbit Little League	2	Recreation/Leisure Activities	225
1981	Akeela House Plano Fund	2	Health/Human Services	250
1981	Alaska Alpine Rescue Group	2	Health/Human Services	500
1981	Alaska Children's Services	2	Health/Human Services	210
1981 1981	Alaska Children's Services Alaska Reportory Theatre	2 2	Health/Human Services Arts/Culture/Humanities	500 1,250
1981	Alaska World Affairs Council	2	Community/Civic	500
1981	All-Star Hockey Teem	2	RecreationAleisure Activities	200
1981	Alpine Alternatives	2	Recreation/Leisure Activities	500
1981	American Cancer Society/Anchorage Chapter	2	Health/Human Services	500
1981 1981	Anchorage Armed Services YMCA Anchorage Arts Council	2	Health/Human Services Arts/Culture/Humanities	200 1,250
1981	Anchorage Chamber of Commerce	2	Community/Civic	250
1981	Anchorage Chamber of Commerce	2	Community/Civic	300
1981	Anchorage Chamber of Commerce	2	Community/Civic	1,000
1981	Anchorage Civic Opera	2	Arts/Culture/Humanities	1,200
1981 1981	Anchorage Glacier Pilots Anchorage Gymnastic Association	2	Recreation/Leisure Activities Recreation/Leisure Activities	960 1,000
1981	Anchorage Historical & Fine Arts Museum	2	Arts/Culture/Humanities	350
1981	Anchorage International Air	2	Community/Civic	100
1981	Anchorage Petroleum Wives Club	2	Community/Civic	200
1981 1981	Anchorage Symphony Orchestra	2	Arts/Cultura/Humanities Arts/Cultura/Humanities	1,200
1981	Anchorage Youth Symphony Basically Bach Festival	2 2	Ans/Culture/Humanities	500 750
1981	Big Brothers/Big Sisters of America	- 2	Youth Development	500
1981	Boys Club of Alaska	2	Youth Development	500
1981	Boys Club of Aleska	2	Youth Development	350
1981 1981	Captain Cook Jayceses, Inc. Cook Inlet Buce	2 2	Community/Civic	400
1981	Cook when buce Crime Stoppers of Anchorage	2	Recreation/Leleure Activities Community/Chric	300 1.000
1981	Desk & Derrick Club of Anchorage	2	Community/Civic	680
1981	Diamond Little League	2	Recreation/Leisure Activities	300
1981	Hickory Dickory Dock Day Care Center	2	Health/Human Services	500
1981 1981	Hope Collages Junior Achievement of Alaska	2 2	Health/Human Services Youth Development	1,500 2,000
1981	KAKM	2	Arts/Culture/Humanities	2,000
1981	KARM	2	Arts/Culture/Humanities	2,000
1961	KSKA	2	Arts/Culture/Humanities	300
1981	March of Dimes - Anchorage	2	Health/Human Services	100
1981 1981	Nunska Valley Little Losgue Parent Teschers Association	2	Recreation/Leisure Activities Education	250 200
1981	Parent Teachers Association	2	Education	250
1981	Planned Parenthood of Alaska	2	Health/Human Services	500
1981	Sweet Adelines, Inc.	2	Arts/Culture/Humanities	200
1981 1981	Tumagain Elementary School United Way of Archorage	2	Education Health/Human Services	300
1981	United Way of Anchorage	2	Health/Human Services	63,362 763
1981	Visual Arts Center of Alaska	2	Arts/Culture/Humanities	500
1981	Young Life	2	Youth Development	250
1981	Anchorage Community YNCA	3	Hesitivituman Services	582
1981 1981	Silta Summer Music Festival Aleska Fine Arts Camp	4	Arts/Cultura/Humanities Arts/Cultura/Humanities	500
1981	Fairbanks Chember of Commerce	6	Community/Civic	250 1.500
1981	Fairbanks Chamber of Commerce	6	Community/Civic	2,000
1981	Fairbanks Youth Football	6	Recreation/Leisure Activities	1,000
1981	Festival of Native Arts	8	Arts/Culture/Humanities	500

		Basias	One of a time from a	Amount
Year 1981	Organization/Name	Region 6	Organization/Type Recreation/Leisure Activities	220
1981	Interior Girls Softball League League of Women Volers - Fairbanks	8	Community/Civic	250
1981	North Pole Junior Senior High	8	Education	500
1981	United Way of Tanana Valley	8	Haalth/Human Services	5,000
1981	University of Alaska Fairbanks	8	Education	240
1981	World Eskimo Indian Olympics, Fairbanks	8	Recreation/Leisure Activities	200
1981	Copper River Dog Mushers Association	8	Recreation/Leisure Activities	400
1981	Copper Valley Little League	8	Recreation/Leisure Activities	. 300
1981	Cordova Community Hospital	8	Heelth/Human Services	200
1981	Prince William Sound Community College	8	Education	1,500
1981	Valdez Amateur Boxing Club, Inc.	8	Recreation/Leisure Activities	200
1981	Valdez Chember of Commerce	8	Community/Civic	50
1981	Valdez Chember of Commerce	8	Community/Civic	493
1981	Valdez Clean-up Committee	8	Environment/Wildlife Education	850
1981 1981	Valdez Community Schools	8	Recreation/Leisure Activities	300
1981	Valdez Little Leegue Assn. Valdez Snow Machine Club	8	Recreation/Leisure Activities	100
1981	Valdez Winter Camival	8	Recreation/Leisure Activities	1.000
1981	Della Chember of Commerce	10	Community/Chvic	250
1981	Deta Dog Mushers Club	10	Recreation/Leleura Activities	150
1981	Deta Freestyle Wrestling Club	10	Recreation/Leieure Activities	150
1981	Delta Hockey Association	10	Recreation/Leieure Activities	300
1981	Dettana Feir Association	10	Recreation/Leisure Activities	400
			Statewide total	
			· · · · · · · · · · · · · · · · · · ·	AA
Year	Organization/Name	Region	Organization/Type	Amount 77,341
1982	Unspecified Organizations Alasks Council on Economic Education	0	Unspecified Type Education	4,000
1982 1982	Alaska Factival of Music	1	Arts/Culture/Humanities	15.000
1982	Alaska Pacific University	2	Education	50,000
1982	Alaska Repertory Theatre	2	Arts/Culture/Humanities	40,000
1982	Anchorage Arts Council	2	Arts/Culture/Humanities	5,000
1982	Anchorage Civic Opera	2	Arts/Culture/Humanities	75,000
1982	Anchorage Community College-Geology Department	2	Education	5.000
1982	Anchorage Symphony Orchestra	2	Arts/Culture/Humanities	8,000
1982	Boy Scouts of America, Western Alaska Council	2	Youth Development	1,500
1982	Boys and Girls Club of Anchorage	2	Youth Development	267
1982	Boys Club of Aleska	2	Youth Development	5,000
1982	Junior Achievement of Alaska	2	Youth Development	10,000
1982	Selvation Army - Anchorage emergency shelter	2	Health/Human Services	300,000
1982	United Way of Anchorage	2	Health/Human Services	763
1982	United Way of Anchorage	2	Health/Human Services	284,734
1982	Visual Arts Center of Alaska	2	Arts/Culture/Humanities	15,000
1982	Kenal Peninsula Community Care Center	3	Health/Human Services Health/Human Services	2,000 5,000
1982	Alexka Youth Village, Juneau	4	Health/Human Services	582
1982 1982	Anchorage Community YMCA Aleutian/Pribilof Islands Association	5	Environment/Wildlife	2.000
1982	Kewenk	5	Community/Ch/c	50,000
1982	KICY Padio Station	5	Arts/Culture/Humanities	2,000
1982	KNON Padio Station	5	Arts/Culture/Humanities	2,000
1982	Boy Scouts of America, Midnight Sun Council	8	Youth Development	15.000
1982	Feirbanks Native Association	8	Community/Civic	5,000
1982	Fairbanks Symphony Association	8	Arts/Culture/Humanities	1,500
1982	Literacy Council of Alaska	8	Education	2,500
1982	United Way of Tanana Valley	8	Health/Human Services	897
1982	Alaska Anthropological Association	9	Arts/Culture/Humanitias	20,000
			Statewide total	1,004,884
Year	Organization/Name	Region	Organization/Type	Amount
1983	Unspecified Organizations	0	Unspecified Type	299,100
1983	Alaska Council on Economic Education	1	Education	2,058
1983	Alaska Council on Economic Education	- 1	Education	4,000
1983	Aleaka Feedval of Music	1	Arts/Culture/Humanities	15,000
1983	Alaska Humanities Forum	1	Arts/Culture/Humanities	8,000
1983	Blood Bank of Alaska	1	Health/Human Services	10,000
1983	Food Bank of Alaska Linka anti- of Alaska	1	Health/Human Services Education	10,000
1983 1983	University of Alaska Foundation Alaska Artista Guild	1	Arts/Culture/Humanities	6,000 1,500
1983 1983	Allesia Antsis Guid Alesia Children's Services	2	Health/Human Services	50.000
1983	Aleska Handicapped Sports and Recreation/Leisure Activities	2	Health/Human Services	5,000
1983	Alaska Pacific University	2	Education	50,000
1983	Alaska Repertory Theatra	. 2	Arts/Culturs/Humanities	40,000
1983	Anchorage Arts Council	2	Arts/Culture/Humanities	0,000
1983	Anchorage Civic Opera	2	Arts/Culture/Humanities	5,000
1983	Anchorage Community Chorus	2	Arts/Culture/Humanities	2,500
1983	Anchorage Concert Association	2	Arts/Culture/Humanities	25,000
1963	Anchorage Fine Arts Museum	2	Arts/Culture/Humanitiee	4,500
1983	Anchorage Symphony Orchestra	2	Arta/Culture/Humanities	15,000
1983	Association for Retarded Citizens of Anchorage	2	Health/Human Services	17,000
1983	Big Brothers/ Big Sisters of Anchorage Boy Secure of America, Meature Alaska Council	2	Youth Development Youth Development	5,000 2,000
1983 1983	Boy Scouts of America, Western Alaska Council Boys and Girls Club of Anchorage	2	Youth Development	2,000 267
1983	Boys and Gins Club of Anchorage Boys Club of Aleska	2	Youth Development	5.000
1983	Hope Cottages	2	Health/Human Services	10.000
1983	Junior Achievement of Alaska	2	Youth Development	10,000
1983	Mothers Against Drunk Drivers	2	Health/Human Services	2,500
1983	UAA - AK Native Heelth Career Program	2	Health/Human Services	2,000
1983	United Way of Anchorage	2	Heelth/Human Services	763
1983	United Way of Anchorage	2	Hesith/Human Services	658,251
1983	University of Alaska - Kenai	3 -	Education	18,000

		D eader	Occupitation Runs	Amount
Year 1983	Organization/Name	Region 4	Organization/Type Arts/Culture/Humanities	5,000
1983	Juneau Arts & Humanities Council	4	Arts/Culture/Humanities	46,000
1983	Perseverance Theetre Seeleska Heritage Foundation	4	Arts/Culture/Humanities	5.000
1983	Aleutian/Pribliof Islands Association	5	Environment/Wildfile	15,000
1983	Anchorage Community YMCA	5	Health/Human Services	582
1983	Fairbanks Summer Arts Festival	6	Arts/Culture/Humanities	3,000
1983	Fairbanks Symphony Association	8	Arts/Culture/Humanities	1,500
1983	Girl Scouts of America, Farthest North Council	6	Youth Development	2,000
1983	Literacy Council of Alaska	6	Education	2,500
1983	United Way of Tanana Valley	8	Health/Human Services	244
1983	University of Alaska Feirbanks - Intl. Conf. On Permatrost	6	Arts/Culture/Humanities	10,000
1983	University of Alaska Foundation-Bird Research	8	Environment/Wildlife	200,000
1983	Central Alaskan Missions	7	Health/Human Services	64,000
1983	Valley Hospital	7	Heelth/Human Services	100,000
1983	Alaska Anthropological Association	9	Arts/Culture/Humanities	3,800
			Statewide total	1,748,063
Year	Organization/Name	Region	Organization/Type	Amount
1984	Unspecified Organizations	0	Unspecified Type	182,140
1964	Alaska Council on Economic Education	1	Education	2,056
1984	Alaska Council on Economic Education	1	Education	2,100
1964	Alaska Festival of Music	1	Arts/Culture/Humanities	16,000
1984	Arts Alaska	1	Arts/Culture/Humanities	20,000
1984 1984	Chemical People - documentary	1	Arts/Culture/Humanities	20,000
1964	Food Bank of Aleska Aleska Combinerson & Dantas Company	2	Health/Human Services Arts/Cultura/Humanities	3,000 4,670
1984	Alaska Contemporary Dance Company Alaska Pacific University	2	Education	50,000
1984	Alaska Reportory Theatra	2	Arts/Culture/Humanities	45,000
1984	Anchorage Arts Council	2	Arts/Culture/Humanities	24,000
1984	Anchorage Civic Opera	2	Arts/Culture/Humanities	48,000 48,000
1984	Anchorage Community Theatre	2	Arts/Culture/Humanities	2.500
1984	Anchorage Concert Association	2	Arts/Culture/Humanities	25,000
1984	Anchorage Historical and Fine Arts Museum	2	Arts/Culture/Humanities	50,000
1984	Anchorage Symphony Orchestra	2	Arts/Culture/Humanities	15.000
1984	Association for Relarded Chizens of Anchorage	2	Health/Human Services	5,000
1984	Boy Scouts of America, Western Alaska Council	2	Youth Development	2,500
1984	Boys and Girle Club of Anchorage	2	Youth Development	267
1984	Boys Club of Aleska	2	Youth Development	5,000
1984	Brother Francis Shelter	2	Health/Human Services	152,500
1984	Camp Fire Chugach Council	2	Youth Development	5,000
1984	Girls Clubs of Alaska	2	Youth Development	5,000
1964	Institute of Alaska Native Arts	2	Arts/Culturs/Humanities	15,000
1964	United Way of Anchorage	2	Health/Human Services	763
1984	United Way of Anchorage	2	Health/Human Services	506,505
1984	University of Alaeka Anchorage - Rural Medical Educ. Program	2	Health/Human Services	3,200
1984	Visual Arts Center of Alaska	2	Arts/Culture/Humanities	20,000
1984	YMCA of Anchorage	2	Health/Human Services	42,000
1984	Alaska Fish and Wildfile Conservation Fund	4	Environment/Wildlife	3,000
1984 1984	Persoverance Theatre	4	Arts/Culture/Humanities Education	45,000
1984	Sheldon Jackson College Anchorage Community YMCA	6	Health/Human Services	35,000
1984	Boy Scouts of America, Midnight Sun Council	6	Youth Development	2.500
1984	Fairbanks Drama Association	6.	Arts/Culture/Humanities	5,000
1984	Fairbanks North Star Borough - Bicentennial Park	6	Recreation/Leisure Activities	24,000
1984	Fairbanks Symphony Association	6	Arts/Culture/Humanities	5,000
1984	Fairbanks Symphony Association	6	Arts/Culture/Humanities	3,000
1984	Literacy Council of Alaska	6	Education	3,500
1984	University of Alaska Fairbanks - Arctic Env. Info. & Data Center	6	Arts/Culturs/Humanities	3,000
1984	University of Aleska Museum - Fairbanks	8	Arts/Culture/Humanities	25,000
1984	Alaska Anthropological Association	9	Arts/Culture/Humanities	6,500
1984	North Slope Borough - Barrow Museum Exhibit	9	Arts/Culture/Humanities	25.000
			Statewide total	1,458,283
	· · · · ·	-	• • • •	-
Year	Organization/Name	Region	Organization/Type	Ansount
1985	Unspecified Organizations	0	Unspecified Type	169,766
1985	Alaska Council on Economic Education	1	Education	2,056
1985 1985	Alaska Council on Economic Education Alaska Juvenile Crime Commission	1	Education	2,500
1985		1	Community/Civic Health/Human Services	2,500
1985	Aleska Society/Prevention of Cruetty to Animals-Guide Dogs University of Aleska	1	Education	3,650 20,000
1985	Aleska Children's Services	2	Health/Human Services	50,000
1985	Alaska Conservatory of Music	2	Anta/Cultura/Humanities	2,500
1985	Alaska Contemporary Dance Company	2	Arts/Culture/Humanities	7,500
1985	Alaska Handicapped Sports and Recreation/Leisure Activities	2	Health/Human Services	5,000
1985	Aleska Light Opera Company	2	Arts/Culture/Humanities	20,000
1985	Alaska Pacific University	2	Education	50,000
1985	Alaska Youth Advocates	2	Youth Development	12,000
1985	American Improvement Matrix	2	Community/Civic	10,000
1985	Anchorage Arts Council	2	Arts/Culture/Humanities	15,000
1985	Anchorage Civic Opera	2	Arts/Culture/Humanities	35,000
1985	Anchorage Community Theatre	2	Arts/Culture/Humanities	5,000
1985	Anchorage Historical and Fine Arts Museum	2	Arts/Culture/Humanities	50,000
1985	Anchorage Literacy Project	2	Education	5,000
1985	Anchorage Symphony Orchestra	2	Arts/Culture/Humanities	15,000
1985	Association for Relarded Clitzens of Anchorage	2	Health/Human Services	8,000
1985 1985	BasicsRy Bach Festival Boy Scouts of America, Western Alaska Council	2	Arts/Culture/Humanities Youth Development	3,500 2,500
1985	Boys and Girls Club of Anchorage	2	Youth Development	2,500 267
1965	Boys and Gins Cub of Alcologe Boys Club of Aleska	2	Youth Development	267 5,000
1985	Camp Fire Chugach Council	2	Youth Development	4,750
		-		7,150

1985 Provide Unded 2 Head/National Strategies 5.000 1985 Strategies Control Contro Control Contr	Year 1987	Organization/Name Unspecified Organizations	Neglon O	Organization/Type Arts/Culture/Humanities	Amount 19,465
Teiss Excinctional Consulting Carter 2 Health/human Barkoles 5.000 Teiss Excinctional Consulting Carter 2 Health/human Barkoles 2.000 Teiss Teiss Teiss 2 Health/human Barkoles 3.000 Teiss Teiss Teiss 2 Health/human Barkoles 3.000 Teiss Big Extensional Carter 3 Teiss 5.000 Teiss Big Extensional Carter 4 Arabo Teiss Teiss 5.000 Teiss Federals Rommar An Extension 4 Arabo Teiss Teiss 5.000 Teiss Federals Rommar An Extension 4 Arabo Teiss Teiss 5.000 Teiss Teiss Teiss Teiss 5.000 5.000 Teiss Teiss <			9	Statewide total	
Test Soncental Consustory Content 2 Health/trans.Ser/des 2.500 Test Status (Educady Space Aprile Pacy) 2 Health/trans.Ser/des 2.500 Test Test (Educady Space Aprile Pacy) 2 Health/trans.Ser/des 2.500 Test (Educady Space Abrond Lambord) 4 Yeah Dest (Educady Space Abrond Lambord) 2.500 Test (Educady Space Abrond Lambord) 4 Yeah Dest (Educady Space Abrond Lambord) 2.600 Test (Educady Space Abrond Lambord) 6 7.500 7.500 7.500 Test (Educady Space Abrond Lambord) 6 7.500 7.500 7.500 Test (Educady Space Abrond Lambord) 6 7.500 7.500 7.500 Test (Educady Space Abrond Lambord) 7.500 7.500			-		
 Beincami Camada Games Bei	1986	Anchorage Community YMCA	6	Health/Human Services	562
 Beinschuft Guruck (Guruck Scher Ruher Rug) Beinschuft (Brucks) (Guruck Scher Rug) Persennung Theory (Brucks) (Guruck Scher Rug		E Contraction of the second	-		
 Beinschuft Gunden Gune Apier Russi Beinschuft Gunden Sperker Apier Russi Linder Wirg & Aurolange Linder Mitter & Aurolange Linder			-		
Test Sundas Turba Consulta			-		5,000
Test Surdiastratic Consults Contact 1 NeathThams Service 5.500 State (Standing Topping Adam Rays) 2 NeathThams Services 7.500 State (Standing Topping Adam Rays) 2 NeathThams Services 7.500 State (Standing Topping Adam Rays) 2 NeathThams Services 7.500 State (Standing Topping Adam Rays) 2 NeathThams Services 7.500 State (Standing Topping Adam Rays) 2 NeathThams Services 7.500 State (Standing Topping Adam Rays) 2 NeathThams Services 7.500 State (Standing Topping Adam Rays) 2 NeathThams Services 7.500 State (Standing Topping Adam Rays) 4 NeathThams Services 7.500 State (Standing Topping Adam Rays) 4 NeathThams Services 7.500 State (Standing Topping Adam Rays) 4 NeathThams Services 7.500 State (Standing Topping Adam Rays) 4 Adam Contact Rays 7.500 State (Standing Topping Adam Rays) 4 Adam Contact Rays 7.500 State (Standing Topping Adatas) 4		-	•		•
 Sontonini Conueling Content Meant Marina Service Sontonini Conueling Content Healt Marina Service Sontonini Conueling Content Healt Marina Service Healt			-		• • • • •
 Sontestrait Consults Construction Agent Rays) Health Marin Services Kannan Services			-		
1985 Softwardin Courselog Gener 2 Health/Standa Bevices 5.000 1985 Staff (Standog Togeter Aginet Rapit) 2 Health/Standa Bevices 7.80 1985 Under May of Actionage 2 Health/Standa Bevices 7.80 1985 Under May of Actionage 2 Health/Standa Bevices 7.80 1985 March Standard Bevices 5.000 1.80 Hearth/Standa Bevices 5.000 1985 Marris Become Collect Center 3 Hearth/Standa Bevices 5.000 1985 Marris Become Collect Center 3 Hearth/Standa Bevices 5.000 1985 Bartent Merrical Heapt 4 Health/Standa Bevices 5.000 1985 Pareverance Thesis 4 Arts/Colvirs/Human/Heapt 5.000 1985 Pareverance Thesis 1 Arts/Colvirs/Human/Heapt 5.000 1985 Pareverance Thesis Thesis 1 Arts/Colvirs/Human/Heapt 5.000 1985 Arts/Colvirs/Human/Heapt 2 Meahth/Human Bevices 5.000 1985	1986	REACH	-	Health/Human Services	3,000
1965 Softwardin Courseing Carrier 2 Math/Names Berkee 5.000 1965 Staff (Starding Togene Agains Rayo) 2 Math/Names Berkee 7.83 1965 Linke May of Actioning 2 Math/Names Berkee 7.83 1965 Linke May of Actioning 2 Math/Names Berkee 7.83 1965 Menne Soc of Name Hattory - Recoverson/expansion 3 Emricroment/Wildfie 5.000 1965 Menne Soc of Name Hattory - Recoverson/expansion 4 Math/Names Berkee 2.000 1965 Menne Soc of Name Hattory - Recoverson/expansion 4 Math/Names Berkee 2.000 1965 Menne Soc of Names Agains Agains 4 Math/Names Berkee 2.000 1965 Menne Soc of Names Agains Agains 4 AdaCohum/Names Agains 2.000 1965 Menne Soc of Names Agains Agains 6 Recatoric Agains Agains 2.000 1965 Menne Soc of Names Agains Agains 6 AdaCohum/Names Agains 2.000 1965 Menne Soc of Names Agains 7 Math/Names Berkee 5.000 <			4		-
1985 Softwarding Counseng Center 2 Meth/Names Services 5.000 1985 Staff Claundy Togener Agains Ray) 2 Heath/Names Services 783 1985 Under Maria Center Agains Ray) 2 Heath/Names Services 783 1985 Under Maria 2 Heath/Names Services 783 1985 Manner Securation Color C			4		
1985 Excitacional Courselog Center 2 Meth/Names Bev/cee 5.000 1985 EffAl Bandty Togenet Agains Rayo) 2 Meab/Names Bev/cee 7.83 1985 EffAl Bandty Togenet Agains Rayo) 2 Meab/Names Bev/cee 7.83 1985 Marke Course Agains Rayo) 2 Meab/Names Bev/cee 7.83 1985 Marke Course Agains Rayo 2 Meab/Names Bev/cee 5.000 1985 Marke Course Agains Rayo 3 Emfortames Bev/cee 5.000 1985 Marke Cole Course Agains Rayo 4 Meab/Names Bev/cee 5.000 1985 Berlon MRD Bander agains Agains Agains 4 Meab/Names Bev/cee 2.000 1985 Berlon MRD Bander agains Agains Agains 4 Marko/Names Bev/cee 2.000 1985 Berlon Marcial Medigit Bin Course 6 Recreation/Limitanties 5.000 1985 Berlon Marcia, Medigit Bin Course 6 Recreation/Limitanties 4.000 1985 Adata Artingosigital Association 9 Artic/Cohrin Marcial Meadini 10.000		•	-		-
1985 Softwarini Courselog Gareter 2 Math/Xamas Berkoes 5.000 1985 Sindhamini Courselog Assats 2 Math/Xamas Berkoes 7.83 1985 Under Mar Gareter Assats 2 Math/Xamas Berkoes 7.83 1985 Mark Careter Assats 2 Math/Xamas Berkoes 7.83 1985 Maren Ros Care Assats 2 Math/Xamas Berkoes 5.000 1985 Maren Ros Care Chec Center 3 Math/Xamas Berkoes 5.000 1985 Bartett Marcola Hospital 4 Math/Xamas Berkoes 5.000 1985 Bartett Marcola Hospital 4 Math/Xamas Berkoes 5.000 1985 Bartett Marcola Hospital 6 Aracolaminital Serkoes 5.000 1985 Bartett Marcola Hospital 6		• •	-	Health/Human Services	
1965 Sördnesmä Conseking Carter 2 Heabt/Narma Services 5.500 1965 STAR (Studing Toppier Again Alleys) 2 Heabt/Narma Services 7.53 1965 Unled Way of Archonge 2 Heabt/Narma Services 7.53 1965 Walk Alle Cenier of Alasha 2 Anacularity Narma Services 7.53 1965 Warma Secure of Alasha 2 Anacularity Narma Services 7.50 1965 Minera Secure and Celes Cenier 3 Heabt/Narma Services 2.500 1965 Bartest Maronia Heapta 4 Heabt/Narma Services 2.500 1965 Bartest Maronia Heapta 2.500 7.50 7.50 7.50 1965 Patebark Sormar Alasting To Cource 4 Youth Development 2.500 1965 Patebark Sormar Alasting To Farbork Alasting Alasting Cource 6 7.50 7.50 1965 Patebark Sormar Alasting Farbork Alasting Alasting Cource/Alasting Alasting Alasting Cource/Alasting Alasting					
1965 Softward Connexing Dates 2 Healt/Nama Benkes 5.50 1965 SYAR (Studing Topelor Again Ruop) 2 Healt/Nama Benkes 723 1965 United Way of Archorge 2 Healt/Nama Benkes 723 1965 Yild A fa Contrage 2 Healt/Nama Benkes 723 1965 Yild A fa Contrage 2 Healt/Nama Benkes 5.00 1965 Yild A fa Contrage 3 Healt/Nama Benkes 5.00 1965 Benker Manna Benkes 2.000 Healt/Nama Benkes 2.000 1965 Benker Massa and Chels Contra 4 Arts/Culture/Huma/Hame 2.000 1965 Benker Massa and Chels Contra 4 Arts/Culture/Huma/Hame 2.000 1965 Anneu Dence Unithic 4 Arts/Culture/Huma/Hame 5.000 1965 Pakeska Nofh Bar Bonoph, Backado course 6 Arts/Culture/Huma/Hame 5.000 1965 Fakeska Symphony Asacadson 6 Arts/Culture/Huma/Hame 5.000 1965 Fakeska Symphony Asacadson 6 Arts/Culture/Huma/Hame 5.000 1965 Andoneg Connunky TAGA 7 Healt/Huma/Hame/Hame 5.000 1965 Andoneg Connunky TAGA 7 Healt/Huma/Hame/Hame/Ham					•
1965 Scrüczsnic Conseking Center 2 HeabTrikuma Bernkes 5,000 1985 STAR (Standar) Sopher A Agana Rapo) 2 HeabTrikuma Bernkes 783 1985 Unleid Wir Archorage 2 HeabTrikuma Bernkes 783 1985 Yako & An Conrage 2 HeabTrikuma Bernkes 783 1985 Yako & An Conrage 2 HeabTrikuma Bernkes 2500 1985 Wirsen's Rescurse and Cheip Carles 3 Bernhams Willings 2500 1985 Barteri Meronta Happia 4 HeabTrikuma Bernkes 25,000 1985 Barteri Meronta Happia 25,000 3 3 3 1985 Barteri Meronta Happia 25,000 3 3 3 3 1985 Barteri Meronta Happia 25,000 3			-		
1985 Sontocard Conseling Center 2 Health/Human Services 5,500 1985 STAR (Stundy Toppicer Again Rays) 2 Health/Human Services 753 1985 ViaCA & Accorage 2 Health/Human Services 753 1985 ViaCA & Accorage 2 Health/Human Services 753 1985 ViaCA & Accorage 2 Health/Human Services 2,000 1985 Fairon Memoria Hospital 4 Health/Human Services 2,000 1985 Barton Memoria Hospital 4 Health/Human Services 2,000 1985 Big Foldeurillig Bister of Jamesu 4 Youth Development 2,000 1985 Big Foldeurillig Bister of Jamesu 4 ActsCulture/Human Hister 2,000 1985 Anneu Derive Head 4 ActsCulture/Human Hister 2,000 1985 Anneu Derive Head 4 ActsCulture/Human Hister 2,000 1985 Anneu Derive Head 6 Youth Development 10,000 1985 Anneu Derive Head 6 Youth Development 10,000 1985 Antocage Corrunkly MICA 7 Health/Human Service 5,000 1985 Antocage Corrunkly MICA 7 Health/Human Service <td< td=""><td>1986</td><td></td><td>2</td><td>Health/Human Services</td><td>2,000</td></td<>	1986		2	Health/Human Services	2,000
1665 Sontecriral Courseling Center 2 Headth/Maran Berkles 5,600 1665 STAR (Binchy Sperke Againe Raps) 2 Headth/Maran Berkles 753 1665 Unted May of Anchonge 2 Headth/Maran Berkles 723 1685 ViaCk of Anchonge 2 AttaCuburs/MarantBesce 720 1685 ViaCk of Anchonge 2 Headth/Maran Serkles 720 1685 More Soc. of Netword Heads 2 AttaCourseling 720 1685 More Soc. of Netword Heads 4 Headth/Maran Serkles 2500 1685 By Borden Kig Bisten of Anateu 4 Yadh Development 2,000 1685 Anesu Darca Lifentia 5,000 1000 1000 1000 1685 Alexe Darca Lifentia AntaCuburs/MaranTities 2,000 1685 Alexe Darca Lifentia 1000 1000 1000 1685 Alexe Darca Lifentia 1000 10000 10000 1000 <t< td=""><td></td><td></td><td>-</td><td></td><td></td></t<>			-		
1965 Sontecriral Councelog Center 2 Health/Nama Services 5,600 1965 STAR (Binding Topene Againe Rapo) 2 Health/Nama Services 753 1965 United May of Anchongo 2 Health/Nama Services 7250 1965 Vilick of Anchongo 2 Health/Nama Services 2,000 1965 Vilick of Anchongo 2 Health/Nama Services 2,000 1965 Minus Asc. Center 3 Embrithware Services 2,000 1965 Big Brohows/Distancy Center 4 Yath Charlon Services 2,000 1965 Amesu Darks United 4 Yath Development 2,000 1965 Big Brohows/Distancy Lanceu 6 Rectastont.480m 2,000 1965 Distancia Lanceu 6 Youth Development 2,000 1965 Patischak Mitt Star Docurd 6 Youth Development 2,000 1965 Distancia Lanceu 6 Rectastont.480m 2,000 1965 Patischak Mitt Star Docurd 6 Aratic/Linura/Humanities 2,000 1965 Adata Anthropopy Association 7 Aratic/Linura/Humanities 2,000 1965 Adata Anthropopy Association 7 Aratic/Linura/Humanities			_		
1965 Sorticentral Counseling Center 2 Health/Naman Ben/dees 5.000 1965 StAR (Standing Together Agained Rapo) 2 Health/Naman Sen/dees 2.500 1965 Under May of Anchorage 2 Health/Naman Sen/dees 2.500 1965 Valich of Anchorage 2 Health/Naman Sen/dees 2.000 1965 Valich of Anchorage 2 Health/Naman Sen/dees 2.000 1965 Moneral Roc, of Natural Hatory - Renovation/Auguration 3 Enthronen-Wildell's 5.000 1965 Moneral Roc, of Natural Hatory - Renovation/Auguration 4 Math./Naman Sen/dees 5.000 1965 Preversation Theories 4 ArtsCordinar Shiring 5.000 1965 Preversation Theories 6 ArtsCordinar Shiring 5.000 1965 Preversation Theories 6 ArtsCordinar Shiring 5.000 1965 Preversation Theories 6 ArtsCordinar Shiring 5.000 1965 Fabbaha Summer Ara Fastria 6 ArtsCordinar Shiring 5.000 1965 Gel Boocia et America, Farbaha Summer Ara Fastria 6 ArtsCordinar Shiring 5.000 1965 Gel Boocia et America, Farbaha Summer Ara Fastria 10 Antocordinar Shiring 5.000			-		
1985 Sontextrai Courseling Center 2 Headth/Human Services 5,000 1985 STAR (Standing Together Agained Rapo) 2 Headth/Human Services 7,500 1985 United May of Anchongo 2 Headth/Human Services 7,500 1985 Valick of Anchongo 2 Headth/Human Services 2,000 1985 Valick of Anchongo 2 Headth/Human Services 2,000 1985 Manuel Alex Center of Alaxia 4 Yark of Anchongo 2,000 1985 Bendron Hanoval Manual 4 Yark of Anchongo 2,000 1985 Anneu Darce Lithentid 4 Ants/Cubrus/Humanitides 2,000 1985 Anneu Darce Lithentids 4 Ants/Cubrus/Humanitides 2,000 1985 Pateoria Manual Alex Control Council 6 Pateoria Manual Manual Alex Control Council 6 Ants/Cubrus/Humanitides 2,000 1985 Antaka Anthrongongicy Hasociation 9 Ants/Cubrus/Humanitides 5,000 1985 Antaka Anthrongongicy Hasociation 9 Ants/Cubrus/Humanitides			-		-
1965 South-Samiral Courseing Carterie 2 Health/Human Services 5.000 1965 Linked Way of Anchorsge 2 Health/Human Services 7.63 1965 Valid A Anchorsge 2 Health/Human Services 7.63 1965 Valid A Anchorsge 2 Health/Human Services 2.600 1965 Valid A Anchorsge 2 Health/Human Services 2.600 1965 Memoria Soc. Of Natural Hattory - Henovation/expansion 3 Health/Human Services 2.500 1965 Big Borband/Big Bates of Anesu 4 Yeon Darwices 2.600 1965 Big Borband/Big Bates 4 Yeon Darwices 2.500 1965 Bey Boroti of Anesu 4 Yeon Darwices 2.600 1965 Patabank Sonth Bate Dorotin Solatio Course 6 Recreation Alexing Alexinghan 2.600 1965 Fatabank Sonth Bate Dorotin Solatio Course 6 Ant/Colturin/Human/Hein 5.000 1965 Fatabank Sonth Bate Dorotin Solatio Course 6 Ant/Colturin/Human/Hein 5.000 1			2		
1965 Southouting Counseling Contrait 2 HealthNama Benckee 5.000 1965 STAN (Standy Topetry Agains Pape) 2 HealthNama Benckee 753 1965 Unled Way of Anchorage 2 HealthNama Benckee 753 1965 Valk Ad Anchorage 2 HealthNama Benckee 2,000 1965 Monris Soc, Il Natura Hessoy, Henovation/expansion 3 EnvironmentWildfille 5,000 1965 Monris Soc, Il Natura Hessoy, Henovation/expansion 3 HealthNama Services 2,000 1985 Betrist Mernolis Besource and Chell Center 3 HealthNama Services 2,000 1985 Destrot Mernolis Besource and Chell Center 4 Arts/CultureNumatines 2,000 1985 Personance These Merhol 4 Arts/CultureNumatines 2,000 1985 Personance These Merhol 6 Arts/CultureNumatines 2,000 1985 Febolaks Simphory Association 6 Arts/CultureNumatines 5,000 1985 Febolaks Simphory Association 6 Arts/CultureNumatines 5,000					
1985 Southourid Courseling Carterie 2 Health/Ruman Services 5.000 1985 STAN (Standy Topotre Agains Pape) 2 Health/Ruman Services 783 1985 Valid Archorage 2 Health/Ruman Services 783 1985 Valid Archorage 2 Health/Ruman Services 783 1985 Valid Archorage 2 Health/Ruman Services 2.000 1985 Mone Soc. Of Neural Match Pattern 3 Health/Ruman Services 2.000 1985 Batch Memoral Negation 3 Health/Ruman Services 2.000 1985 Batch Memoral Negation 4 Health/Ruman Services 2.000 1985 Departments 4 AnarDulthrowing Matching 2.000 1985 Departments 6 AnarDulthrowing Matching 5.000 1985 Patabask Samme Aras Featral 6 AnarDulthrowing Matching 5.000 1985 Fatabask Samme Aras Featral 6 AnarQulthrowing 8.000 1985 Fatabask Samme Aras Featral 6 AnarQulthrowing 8.000 1985 Fatabask Samme Aras Featral 8.000 8.000 8.000 1985 Gate Sacotal of Ametau 10 AnaraQulthrowing 8.000					•••••
1985 Sectoratial Counseling Center 2 Neath/Numan Services 5.000 1985 STAR (Banding Together Agains Rapc) 2 Neath/Numan Services 7.50 1985 Vitad At Chorage 2 Neath/Numan Services 7.50 1985 Vitad At Chorage 2 Neath/Numan Services 7.50 1985 Monr Soc. of Natural Natural Attory - Renovation/Regardion 3 Environment/Wild's 5.000 1985 Monres Soc. of Natural	1986	Employment and Training Center of Alaska	2		5,000
1985 Sectorarial Connesting Center 2 Neat/Natural Services 5.000 1985 STAR (Standing Together Agains Rept) 2 Neat/Natural Services 7.30 1985 Vitad At Contrago 2 Neat/Natural Services 7.30 1985 Vitad At Contrago 2 Neat/Natural Services 2.000 1985 Vitad At Contrago 2 Neat/Natural Services 2.000 1985 Homer Sc., et Natural Nettory, Penovation/sepansion 3 Emritant Services 2.000 1985 Batterit Merolic Haspital 4 Neat/Natural Services 2.000 1985 Britterit Merolic Haspital 4 Neat/Natural Services 2.000 1985 Big Bother/Eig Stets of Anseu 4 Youth Development 2.000 1985 Peneversine Thester 4 Arts/Culture/Numanities 5.000 1985 Pethonsk North Ster Borogin - Bobied course 6 Recreation/seum Activities 5.000 1985 Pethonsk Semmer Ater Festval 6 Arts/Culture/Numanities 8.000 1985 Pethonsk Semmer Ater Festval 6 Arts/Culture/Numanities 8.000 1985 Pethonsk Semmer Ater Festval 8 Arts/Culture/Numanities 8.000 1985					
1985 Southantal Courseling Center 2 HeadTriAtuma Services 5.000 1985 STAR (Standing Together Agains Repot) 2 HeadTriAtuma Services 7.500 1985 Visual Ata Contrago 2 HeadTriAtuma Services 7.500 1985 Visual Ata Contrago 2 HeadTriAtuma Services 7.500 1985 Visual Ata Contrago 2 HeadTriAtuma Services 2.000 1985 Honer Soc. of Habral Headto 2 HeadTriAtuma Services 2.000 1985 Britteri Merrolin Headta 4 HeadTriAtuma Services 2.500 1985 Big Borderuffig Sitters of Anneau 4 Youth Development 2.000 1985 Big Borderuffig Sitters of Anneau 4 Arts/Culture/HumanIties 5.000 1985 Devisioner Ata Festoria 6 Arts/Culture/HumanIties 5.000 1985 Personance America, Meringtin Sun Council 6 Youth Development 2.000 1985 Fablanka Summer Atar Festoria 6 Arts/Culture/HumanIties 5.000 1985 Fablanka Summer Atar Festoria 6 Arts/Culture/HumanIties 5.000 1985 Fablanka Summer Atar Festoria 6 Arts/Culture/HumanIties 5.000 1985					
1985 Soutientral Courseling Cartier 2 Head?/human Services 5.000 1985 STAR (Standy Toppter Apalies Rays) 2 Head?/human Services 72.500 1985 Visual At Center of Ataba 2 Head?/human Services 72.500 1985 Visual At Center of Ataba 2 Head?/human Services 2.000 1985 Momer Sec, of Natural Heatory - Renordson/appansion 3 Environment/Wildlife 5.000 1985 Momer Sec, of Natural Heatory - Renordson/appansion 3 Environment/Wildlife 5.000 1985 Barfett Henoridal Heaptat 4 Head?/human Services 25.000 1985 Barfett Henoridal Heaptat 4 ArtsCulture/NumantBea 25.000 1985 Barfett Henoridal Heaptat 4 ArtsCulture/NumantBea 25.000 1985 Barfett Henoridal Heaptat 4 ArtsCulture/NumantBea 25.000 1985 Barfett Henorida 6 ArtsCulture/NumantBea 25.000 1985 Barfett Henorida 6 ArtsCulture/NumantBea 25.000 1985 Pathoska Sumphory Association 6 ArtsCulture/NumantBea 5.000 1985 Pathoska Sumphory Association 7 Head?/NumantBea 5.000 1985		• • • • • • • • • • • • • • • • • • • •	-	•	
1985 Soutientral Coursaing Cartier 2 Head/Numan Services 5.000 1985 STAR (Stander Topother Aplander Rape) 2 Head/Numan Services 783 1985 Visual Act Center of Alasia 2 Head/Numan Services 780 1985 Visual Act Center of Alasia 2 Head/Numan Services 200 1985 Visual Act Center of Alasia 2 Head/Numan Services 2000 1985 Homer Soci of Nutral Heatry - Renovation/apparsion 3 Head/Numan Services 2000 1985 Homer Soci of Nutral Heatry - Renovation/apparsion 3 Head/Numan Services 2000 1985 Belg Brothers/Big Siles of Janeau 4 Youth Development 2.000 1985 Persevance and America Medipit Sin Counct 6 Recordination 2.000 1985 Fabonak North Star Borogh - Biobelid course 6 Recordination 2.000 1985 Fabonak Symphory Association 6 AntraColthrankTumantifies 5.000 1985 Fabonak Symphory Association 6 AntraColthrankTumantifies 5.000 1985 Fabonak Symphory Association 6 AntraColthrankTumantifies 5.000 1985 Fabonak Symphory Association 7 Head/Numan Services	1986	Boys and Girls Club of Anchorage	2	Youth Development	267
1985 Sorti-contral Connexing Center 2 Healt/Naman Services 5,000 1985 Unded Way of Anchorago 2 Healt/Naman Services 783 1985 Visual Ant Center of Nasha 2 Ant/Cultur/Numan/Services 27,500 1985 Visual Ant Center of Nasha 2 Healt/Naman Services 27,500 1985 Visual Ant Center of Nasha 2 Healt/Naman Services 2,000 1985 Visual Ant Center of Nasha 2 Healt/Naman Services 2,000 1985 Visual Ant Center of Nasha 3 Environment/Wildfife 5,000 1985 Bartent Merrofal Hospital 4 Healt/Naman Services 25,000 1985 Bartent Merrofal Hospital 4 AnstCulture/NamanTites 2,5000 1985 Presovranco Theatre 4 AnstCulture/NamanTites 2,5000 1985 Presovranco Theatre 5.000 6 Rocration/NamanTites 2,5000 1985 Presovranco Theatre 10.000 6 Youth Development 2,5000 1985 Falbonia North Ster Borupt Bobled Course 6 AntraCulture/NamaTites 8,000 1985 Falbonia North Ster Borupt Bobled Course 6 AntraCulture/NamaTites 8,00					
1985 Sorticopital Conseling Center 2 Healt/Nama Services 5.000 1985 STAP (Standy Toght Ago) 2 Healt/Nama Services 783 1985 Unded Way of Anchorago 2 Healt/Nama Services 783 1985 Visci Ad Anchorago 2 Healt/Nama Services 27,500 1985 Visci Ad Anchorago 2 Healt/Nama Services 2,000 1985 Women's Recurs and Chils Center 3 Healt/Nama Services 25,000 1985 Berliot Hompital 4 Healt/Nama Services 25,000 1985 Berliot Hompital 4 AntroCultura/HumanIties 5,000 1985 Deriver Manua Services 25,000 1885 Secondomental 2,000 1985 Presonance Thesine 4 AntroCultura/HumanIties 2,000 1985 Presonance Thesine 4 AntroCultura/HumanIties 5,000 1985 Presonance Thesine 6 Presonance/HumanIties 5,000 1985 Presonal Services 5,000 1885 AntroCultura/HumanIties 5,000 1985 Fabricks Emory Association 6 AntroCultura/HumanIties 5,000 1985 Fabricks Emory Association 7 Healt/Hu			-		
1985 Sorticontral Conseling Center 2 Healt/Naman Services 5,000 1985 STAP (Standy Toopher Appay) 2 Healt/Naman Services 783 1985 Wauk Art Center of Alasha 2 Ant/Cultur/Numan Services 783 1985 Yulick Art Anchorage 2 Healt/Naman Services 27,500 1985 Yulick Art Anchorage 2 Healt/Naman Services 2,000 1985 Yulick Art Anchorage 2 Healt/Naman Services 2,000 1985 Woman Nervices 2,000 Environment/Wildfife 5,000 1985 Bartent Nervial Heapth 4 Healt/Naman Services 25,000 1985 Big Bohrent/Big Baters of Amesu 4 Youth Development 2,000 1985 Presonance Theatre 4 Anrac/Cultur/Numan/Hiles 2,000 1985 Presonance Theatre 6 Anrac/Cultur/Numan/Hiles 2,000 1985 Faldonak Anthrit Ster Boruph Bobled course 6 Recration/Numan/Hiles 3,000 1985 Faldonak Anthropological Association 6 Anta/Cultur/Numan/Hiles 8,000 1985 Faldonak Anthropological Association 9 Anta/Cultur/Numan/Hiles 4,660 1985 Cale Anthro					
1965 Scrübantal Courseling Center 2 HeabT/Nama Services 5,000 1965 STAR (Standing Topotre Against Raps) 2 HeabT/Nama Services 2,500 1965 Unied Way of Anchorage 2 Anat/Cehtran Humanities 27,500 1965 Valual Atta Center of Alaska 2 Anat/Cehtran Humanities 27,500 1965 Valual Atta Center of Alaska 2 Anat/Cehtran Humanities 2,000 1985 Homer Soc. of Natural Hatory - Renovation/againsion 3 Eminomenu/Villotife 5,000 1985 Berforth Mernofal Rospial 4 HeabT/Numan Services 25,000 1985 Berforth Mernofal Rospial 4 Votob Development 2,000 1985 Deresverance Thesite 4 Arat/Cultura/Humanities 5,000 1985 Deresverance Thesite 4 Arat/Cultura/Humanities 2,000 1985 Deresverance Thesite 6 Recreation.Leitura Activities 5,000 1985 Deresverance Thesite 6 Arat/Cultura/Humanities 5,000 1985 Fabbanks Numphory Association 6 Arat/Cultura/Humanities 6,000 1985 Fabbanks Numphory Association 8 Arat/Cultura/Humanities 6,000 1985 <td></td> <td></td> <td></td> <td></td> <td>-</td>					-
1965 Southoantral Courseling Center 2 Health/Human Services 5,000 1965 STAR (Standing Together Againel Rape) 2 Health/Human Services 2,500 1965 United Way of Anchorage 2 Health/Human Services 27,500 1965 Valued Ara Center of Alaska 2 AratCollabura/HumanIttes 27,500 1965 Valued Ara Center of Alaska 2 Health/Human Services 2,000 1965 Valued Ara Center of Alaska 2 Health/Human Services 2,000 1965 Women's Recourse and Chels Center 3 Health/Human Services 5,000 1985 Britteri Memorial Hospital 4 Health/Human Services 25,000 1985 Big Brotherits of Juneau 4 Youth Development 2,000 1985 Juneau Dence Unfitted 6 AratCellura/Humanities 25,000 1985 Deresevance Theatre 6 Ractraston_Leiuma Activities 5,000 1985 Burden Saumer Arat Festival 6 AratCellura/Humanities 2,000 1985 Beak South Arat Festival 6 AratCellura/Humanities 5,000 1985 Pathoaka Noth Council 8 Youth Development 10,000 1985 Alaska Anth	1986		2	Arts/Culture/Humanities	5,000
1985 Southoantra Courseling Center 2 Health/Human Services 5,000 1985 STAR (Standing Togeher Against Rape) 2 Health/Human Services 2,500 1985 United Way of Anchorage 2 Health/Human Services 7,530 1985 Visual Arts Center of Alaska 2 Arts/Chitrar/Humanittes 27,500 1985 Visual Arts Center of Alaska 2 Health/Human Services 2,000 1985 Homer Soc. of Natural History - Renovation/expansion 3 Environment/Wildfife 5,000 1985 Burdett Memorial Hospital 4 Health/Human Services 25,000 1985 Big Brobrach Tells Center 4 Arts/Chitrar/Humanittes 25,000 1985 Janesu Dence Unithted 4 Arts/Chitrar/Humanittes 2,000 1985 Deresoverance Theatre 4 Arts/Chitrar/Humanittes 2,000 1985 Deresoverance Alteria, Micright Sun Councel 6 Youth Development 2,000 1985 Deresoverance Alteria, Micright Sun Councel 8 Arts/Culturar/Humanittes 2,000 1985 Falabanka North Sur Borough - Bobsied course 8 Arts/Culturar/Humanittes 8,000 1985 Falabanka North Sur Borough - Bobsied course 8		-			
1985 Southeanizal Counseling Center 2 Health/Human Services 5,000 1985 STAR (Standing Together Against Rapo) 2 Health/Human Services 2,500 1985 United Way of Anchorage 2 Health/Human Services 783 1985 Visual Arts Center of Alaska 2 Arts/Cultura/Humanittes 27,500 1985 Visual Arts Center of Alaska 2 Arts/Cultura/Humanittes 27,500 1985 Homer Soc, of Natural History - Renovation/aspansion 3 Environment/Wild/Human Services 25,000 1985 Womer's Resource and Chels Center 3 Health/Human Services 25,000 1985 Big Brohoms/Big Stetrs of Juneau 4 Arts/Cultura/Humanittes 25,000 1985 Juneau Dance Unimited 4 Arts/Cultura/Humanittes 2,000 1985 Juneau Dance Unimited 6 Ract/Alumanittes 5,000 1985 Danceu Dance Unimited 6 Arts/Cultura/Humanittes 5,000 1985 Danceu Dance Unimited 6 Arts/Cultura/Humanittes 5,000 1985 Pathonks Summer Arts Festival 6 Arts/Cultura/Humanittes 5,000 1985 Faldonks Summer Arts Festival 6 Arts/Cultura/Humanittes 6,000		•			
1985 Sorth-cettral Courseling Center 2 Health/Human Services 5,000 1985 STAR (Standing Together Against Raps) 2 Health/Human Services 2,500 1985 United Way of Anchorage 2 Health/Human Services 783 1985 Viscal Arts Center of Alaska 2 Arts/Cultrue/Humanities 27,500 1985 Viscal Arts Center of Alaska 2 Health/Human Services 2,000 1985 Homer Soc. of Netural Heatory - Renovation/appansion 3 Environment/Wildlife 5,000 1985 Benotics Center of Alaska 4 Health/Human Services 25,000 1985 Bartlett Memorial Hospital 4 Health/Human Services 25,000 1985 Bartlett Memorial Hospital 4 Health/Human Services 25,000 1985 Bartlett Memorial Hospital 4 Arts/Cultrue/Humanities 5,000 1985 Janesu Dance Unithrice 4 Arts/Cultrue/Humanities 2,000 1985 Bartlett Memorial Hospital 6 Arts/Cultrue/Humanities 5,000 1985 Pathonias North, Bobied course 6 Recreation/Leiser Activities 5,000 1985 Fabbanks North, Sar Borough - Bobied course 6 Arts/Cultrue/Humanities <t< td=""><td></td><td>•</td><td></td><td>•</td><td></td></t<>		•		•	
1985 Summanital Courseling Center 2 Health/Human Services 5,000 1985 STAR (Standing Together Against Rape) 2 Health/Human Services 783 1985 United Way of Anchorage 2 Health/Human Services 783 1985 VilkC of Anchorage 2 Health/Human Services 783 1985 VilkC of Anchorage 2 Health/Human Services 2,000 1985 Homer Soc. of Natural Hatory - Renovation/axpansion 3 Environment/Wildfife 5,000 1985 Bartlett Memorial Hospital 4 Health/Human Services 25,000 1985 Bartlett Memorial Hospital 4 Health/Human Services 25,000 1985 Bartlett Memorial Hospital 4 Health/Human Services 25,000 1985 Bartlett Memorial Hospital 4 Arts/Cultural/Humanities 2,000 1985 Development 2,000 2,000 1985 5,000 1985 Persevarance Theatre 4 Arts/Cultural/Humanities 2,000 1985 Persevarance Theatre 6 Recrastor/Leture Activities 5,000 1985 Fabbanks North Star Borough - Bobaide course 6 Recrastor/Leture Activities 5,000 1985			-		• • • •
1965 Southcentral Courseling Center 2 Healt/Human Services 5,000 1965 STAR (Standing Together Against Rape) 2 Healt/Human Services 2,500 1965 United Way of Anchorage 2 Healt/Human Services 783 1985 Valka of Anchorage 2 Healt/Human Services 27,500 1985 Valka of Anchorage 2 Healt/Human Services 2,000 1985 Nomer Soc. of Natural History - Renovation/axpansion 3 Emrironment/Wildfife 5,000 1985 Women's Resource and Citis Center 3 Healt/Human Services 25,000 1985 Bartisti Memorial Hospital 4 Youth Development 2,000 1985 Bartisti Memorial Hospital 6 Arts/Culture/Humanities 25,000 1985 Bartisti Memorial Hospital 6 Arts/Culture/Humanities 5,000 1985 Faitoanka North Star Borough - Bobsied course 6 RecrastonLeieure Activities 5,000	1986	Alaska Repertory Theatre	2	Arts/Culture/Humanities	5,000
1985 Southeanizal Courseling Center 2 Health/Human Services 5,000 1985 STAR (Standing Together Against Rape) 2 Health/Human Services 2,500 1985 United Way of Anchorage 2 Health/Human Services 783 1985 Valca of Anchorage 2 Health/Human Services 27,500 1985 Valca of Anchorage 2 Health/Human Services 2,000 1985 Homer Soc. of Natural History - Renovation/expansion 3 Environment/Wildlife 5,000 1985 Homer's Resource and Cates Center 3 Health/Human Services 25,000 1985 Bartioti Memorial Heopital 4 Youth Development 2,000 1985 Janeau Dance Unfinited 4 Arts/Cuthura/Humanities 2,000 1985 Persovarance Theate 4 Arts/Cuthura/Humanities 2,000 1985 Persovarance Theate 4 Arts/Cuthura/Humanities 2,000 1985 Persovarance Theate 6 Recreation/Levelopment 2,000 1985 Persovarance Theate 6 Recreation/Levelopment 2,000 1985 Fabbanka North Star Borough - Bobled course 6 Recreation/Levelopment 10,000 1985 Fabb		• • • •			
1985 Southcanizal Counseling Center 2 Health/Human Services 5,000 1985 STAR (Standing Together Against Rape) 2 Health/Human Services 2,500 1985 United Way of Anchorage 2 Health/Human Services 783 1985 Vacia Arts Center of Ataska 2 Arts/Cultura/HumantUtes 27,500 1985 Vacia Arts Center of Ataska 2 Arts/Cultura/HumantUtes 27,500 1985 Homer Soc. of Natural History - Renovation/sepansion 3 Environment/Wildfile 5,000 1985 Bartfort Memorial Hospital 4 Health/Human Services 25,000 1985 Bartfort Memorial Hospital 4 Health/Human Services 25,000 1985 Bartfort Memorial Hospital 4 Youth Development 2,000 1985 Bartfort Memorial Hospital 4 Arts/Cultura/HumantUtes 2,000 1985 Desce Unithind 4 Arts/Cultura/HumantUtes 2,000 1985 By Brother/Eig Steters of Janesu 4 Arts/Cultura/HumantUtes 2,000 1985 Persovarance Thesetre 6 Raccration.Heiure Activities 5,000 1985 Fabtonka Summer Arts Feetral 6 Arts/Cultura/HumantUtes 5,000			_		•
1985 Southcentral Counseling Center 2 Health/Human Services 5,000 1985 STAR (Standing Together Against Rape) 2 Health/Human Services 2,500 1985 United Way of Anchorage 2 Health/Human Services 783 1985 Visual Arts Center of Alasta 2 Arts/Culture/Humanities 27,500 1985 Visual Arts Center of Alasta 2 Arts/Culture/Humanities 27,500 1985 Homer Soc. of Natural History - Renovation/axpansion 3 Emvironment/Wild016 5,000 1985 Bardiot Memorial Hospital 4 Health/Human Services 25,000 1985 Bardiot Memorial Hospital 4 Health/Human Services 25,000 1985 Bardiot Memorial Hospital 4 Health/Humanities 2,000 1985 Bardiot Memorial Hospital 4 Arts/Culture/Humanities 2,000 1985 Bardiot Memorial Moniphit Sun Council 6 Youth Development 2,000 1985 Fabanks North Star Borough - Boboled course 6 Recreation_feuera Activities 5,000 1985 Fabanks North Star Borough - Boboled course 6 Arts/Culture/Humanities 5,000 1985 Fabanks Symphony Association 8 Arts/Culture/Human					
1985 Southcentral Counseling Center 2 Health/Human Services 5,000 1985 STAR (Standing Together Against Rape) 2 Health/Human Services 2,500 1985 United Way of Anchorage 2 Health/Human Services 763 1985 Visual Arts Center of Alaska 2 Arts/Culture/Human Services 27,500 1985 Visual Arts Center of Alaska 2 Arts/Culture/Human Services 2,000 1985 Visual Arts Center of Alaska 2 Health/Human Services 2,000 1985 Women's Resource and Citis Center 3 Health/Human Services 5,000 1985 Bartlett Memorial History - Renovation/expansion 3 Environment/Wildfille 5,000 1985 Women's Resource and Citis Center 4 Health/Human Services 25,000 1985 Bartlett Memorial History - Renovation/expansion 4 Health/Human Services 25,000 1985 Bartlett Memorial Linesuu 4 Youth Development 2,000 1985 Janesu Dance Unlimited 6 Youth Development 2,000 1985 Parsonach Theatre 6 Arts/Culture/Humanities 5,000 1985 Faibanks North Star Borough - Bobsied course 6 Recrastion/Leisure Acti					•
1985 Southcentral Counseling Center 2 Health/Human Services 5,000 1985 STAR (Standing Together Against Rape) 2 Health/Human Services 2,500 1985 United Way of Anchorage 2 Health/Human Services 783 1985 Visual Arts Center of Alaska 2 Arts/Culture/Humanities 27,500 1985 Visual Arts Center of Alaska 2 Arts/Culture/Humanities 27,500 1985 YaiCA of Anchorage 2 Health/Human Services 2,000 1985 You of Anchorage 2 Health/Human Services 2,000 1985 Women's Resource and Citals Center 3 Health/Human Services 5,000 1985 Big Brother/Eig Staters of Janesu 4 Youth Development 2,000 1985 Janesu Dance Unlimited 4 Arts/Cultura/Humanities 25,000 1985 Janesu Dance Unlimited 4 Arts/Cultura/Humanities 25,000 1985 Janesu Dance Unlimited 4 Arts/Cultura/Humanities 25,000 1985 Persevarance Theatre 6 Recreation/Leitura Activities 5,000 1985 Faldbanks North Star Borough - Bobsied course 6 Recreation/Leitura/Humanities 5,000 19			-		
1965 Southcentral Counseling Center 2 Health/Human Services 5,000 1965 STAR (Standing Together Against Rape) 2 Health/Human Services 2,500 1965 United Way of Anchorage 2 Health/Human Services 7,633 1965 Visual Arts Center of Alaska 2 Arts/Cultura/Human Services 27,500 1965 YMCA of Anchorage 2 Health/Human Services 2,000 1965 YMCA of Anchorage 2 Health/Human Services 2,000 1985 Homer's Resource and Cities Center 3 Health/Human Services 2,000 1985 Burstet Memorial Heaptal 4 Health/Human Services 25,000 1985 Bartlett Memorial Heaptal 4 Health/Human Services 25,000 1985 Bartlett Memorial Heaptal 4 Health/Human Services 25,000 1985 Bartlett Memorial Heaptal 4 Arts/Cultura/Humanities 5,000 1985 Janeau Dance Unimited 4 Arts/Cultura/Humanities 2,000 1985 Derice Theater 4 Arts/Cultura/Humanities 5,000 1985 Persevarance Theater 6 Recreation/Lesure Activities 5,000 1985 Faitbanks North Star Bor			-		• • • •
1985 Southcentral Counseling Center 2 Health/Human Services 5,000 1985 STAR (Standing Together Against Rape) 2 Health/Human Services 2,500 1985 United Way of Anchorage 2 Health/Human Services 7,633 1985 Visual Arts Center of Alaska 2 Arts/Cultura/Humanities 27,500 1985 Visual Arts Center of Alaska 2 Arts/Cultura/Humanities 27,500 1985 Homer's Resource and Crisis Centar 3 Environmen/Wildfiff 5,000 1985 Big Brother Xills Stets of Juneau 4 Youth Development 2,000 1985 Big Brother Xills Stets of Juneau 4 Youth Development 2,000 1985 Big Brother Xills Stets of Juneau 4 Youth Development 2,000 1985 Janeau Dance Unlimited 4 Arts/Cultura/Humanities 5,000 1985 Perseverance Theatre 4 Arts/Cultura/Humanities 2,000 1985 Boy Boxuts at America, Midnight Sun Councit 6 Youth Development 2,000 1985 Perseverance Theatre 6 Recreation/Leisure Activities 5,000 1985 Pathoaks Summer Arta Feedval 6 Arts/Cultura/Humanitites 5,000 <tr< td=""><td></td><td></td><td>•</td><td></td><td></td></tr<>			•		
1985 Southcentral Counseling Center 2 Health/Human Services 5,000 1985 STAR (Standing Together Against Rape) 2 Health/Human Services 2,500 1985 United Way of Anchorage 2 Health/Human Services 763 1985 Visual Arts Center of Alaska 2 Arts/Culturs/Human/Services 2,000 1985 Viscal Arts Center of Alaska 2 Health/Human/Services 2,000 1985 Homer Soc. of Natural History - Renovation/expansion 3 Environment/Wildlife 5,000 1985 Women's Rescurce and Crisk Center 3 Health/Human Services 2,000 1985 Bartlett Memorial Hospital 4 Health/Human Services 2,000 1985 Big BrotherryRig Staters of Janeau 4 Youth Development 2,000 1985 Janeau Dance Unlimited 4 Arts/Culturs/Humanities 5,000 1985 Janeau Dance Unlimited 4 Arts/Culturs/Humanities 2,000 1985 Janeau Dance Unlimited 6 Youth Development 2,000 1985 Persovance Theatre 6 Arts/Culturs/Humanities 5,000 1985 Fairbanks North Star Borough - Bobside course 6 Rescriton/Lumanities 5,000			1	•	
1965Southcentral Counseling Center2Health/Human Services5,0001965STAR (Standing Together Against Rape)2Health/Human Services2,5001965United Way of Anchorage2Health/Human Services7,631985United Way of Anchorage2Health/Human Services7,631985Visual Arts Center of Alaska2Arts/Culture/Human/Human/Hes27,5001985YMCA of Anchorage2Health/Human Services2,0001985Homer Soc. of Natural History - Renovation/expansion3Environment/Wildille5,0001985Bartlett Memorial Hospital4Health/Human Services5,0001985Bartlett Memorial Hospital4Health/Human Services25,0001985Big Brothers/Big Staters of Janeau4Youth Development2,0001985Janeau Dence Unimited4Arts/Culture/Humanities5,0001985Boy Scouts of America, Midnight Sun Council6Youth Development2,0001985Fairbanks Kurmer Arts Festival6Arts/Culture/Humanities5,0001985Fairbanks North Star Borough - Bobsied course6Recreation/Leven Activities5,0001985Fairbanks Worth Star Borough - Bobsied course6Arts/Culture/Humanities5,0001985Fairbanks With Star Borough - Bobsied course6Arts/Culture/Humanities5,0001985Fairbanks Symphony Association6Arts/Culture/Humanities5,0001985Fair			-		2,056
1965 Southcentral Counseling Center 2 Health/Human Services 5,000 1965 STAR (Standing Together Against Rape) 2 Health/Human Services 2,500 1985 United Way of Anchorage 2 Health/Human Services 763 1985 Visual Arts Center of Alaska 2 Arts/Celture/Humanitites 27,500 1985 YMCA of Anchorage 2 Health/Human Services 2,000 1985 YMCA of Anchorage 2 Health/Human Services 2,000 1985 Homer Soc. of Netural History - Renovation/expansion 3 Environment/Wildfild 5,000 1985 Women's Resource and Crisis Center 3 Health/Human Services 25,000 1985 Big Brothera/Big Sisters of Janeau 4 Youth Development 2,000 1985 Janeau Dance Unlimited 4 Arts/Culture/Humanities 25,000 1985 Big Brothera/Big Sisters of Janeau 4 Youth Development 2,000 1985 Janeau Dance Unlimited 4 Arts/Culture/Humanities 5,000 1985 Boy Scouts of America, Fatherin Action 6 Recreation/Leis			-		
1865Southcentral Counseling Center2Health/Human Services5,0001965STAR (Standing Together Against Rape)2Health/Human Services2,5001985United Way of Anchorage2Health/Human Services7631985Visual Arts Center of Alaska2Arts/Cultura/Human/tites27,5001985YinCA of Anchorage2Health/Human Services2,0001985Homer Soc. of Natural History - Renovation/expansion3Environment/Wildlife5,0001985Homer Soc. of Natural History - Renovation/expansion3Environment/Wildlife5,0001985Bartlett Memorial Hospital4Health/Human Services2,0001985Bartlett Memorial Hospital4Health/Human Services25,0001985Big Brother/Big Sisters of Janeau4Youth Development2,0001985Janeau Dance Unlimited4Arts/Culture/Humanities5,0001985Persevarance Theatre4Arts/Culture/Humanities25,0001985Persevarance Theatre6Youth Development2,0001985Fairbanks North Star Borough - Bobsied course6Recreation/Leisure Activities5,0001985Fairbanks Symphony Association6Arts/Culture/Humanities5,0001985Fairbanks Symphony Association6Arts/Culture/Humanities8,0001985Gai Scotts of America, Forthest North Council8Youth Development10,0001985Gai Scotts of America, Forth			Bastan	Once she atten (Two a	8
1865Southcentral Counseling Center2Health/Human Services5,0001965STAR (Standing Together Against Rape)2Health/Human Services2,5001985United Way of Anchorage2Health/Human Services7631985Visual Arts Center of Alaska2Arts/Culture/HumanTites27,5001985Visual Arts Center of Alaska2Arts/Culture/HumanTites27,5001985YinCA of Anchorage2Health/Human Services2,0001985Homer Soc. of Natural History - Renovation/expansion3Environment/Wildlife5,0001985Bartiett Memorial Hospital4Health/Human Services25,0001985Bartiett Memorial Hospital4Youth Development2,0001985Bartiett Memorial Hospital4Arts/Culture/HumanTites5,0001985Bartiett Memorial Hospital4Arts/Culture/HumanTites5,0001985Juneau Dance Unlimited4Arts/Culture/HumanTites2,0001985Persevarance Theatre4Arts/Culture/HumanTites2,0001985Persevarance Theatre6RecreationAlester Activities5,0001985Faitbanks North Star Borough - Bobeled course6RecreationAlester Activities5,0001985Faitbanks Symphony Association6Arts/Culture/HumanTites5,0001985Faitbanks Symphony Association6Arts/Culture/HumanTites8,0001985Gild Scouts of America, Fartheat North Council6 <td></td> <td></td> <td></td> <td>Statewide total</td> <td>807,984</td>				Statewide total	807,984
1965Southcentral Counseling Center2Health/Human Services5,0001965STAR (Standing Together Against Rape)2Health/Human Services2,5001985United Way of Anchorage2Health/Human Services7631985Visual Arts Center of Alaska2Ants/Culturar/Humanities27,5001985YIMCA of Anchorage2Health/Human Services2,0001985Homer Soc. of Natural Hatory - Renovation/expansion3Environment/Wildlife5,0001985Women's Resource and Crists Center3Health/Human Services2,0001985Borner's Resource and Crists Center3Health/Human Services2,0001985Big Brothers/Big Sisters of Juneau4Youth Development2,0001985Juneau Dance Unlinited4Ants/Culture/Humanities5,0001985Persevarance Theatre4Arts/Culture/Humanities25,0001985Persevarance Theatre6Recreation/Leisure Activities5,0001985Falibanks North Star Borough - Bobeled course6Recreation/Leisure Activities5,0001985Falibanks Burner Arts Feetival6Arts/Culture/Humanities5,0001985Falibanks Summer Arts Feetival6Arts/Culture/Humanities5,0001985Falibanks Summer Arts Feetival6Arts/Culture/Humanities5,0001985Falibanks Summer Arts Freetival6Arts/Culture/Humanities5,0001985Falibanks Summer Arts Freeti			-	Arts/Culture/Humanities	5,000
1965Southcentral Counseling Center2Health/Human Services5,0001965STAR (Standing Together Againet Rape)2Health/Human Services2,5001985United Way of Anchorage2Health/Human Services7631985Visual Arts Center of Alaska2Ants/Cultural/Humantites27,5001985YIMCA of Anchorage2Health/Human Services2,0001985Homer Soc. of Natural History - Renovation/axpansion3Environment/Wildlife5,0001985Women's Resource and Citisk Center3Health/Human Services2,0001985Barter Memorial Hospital4Health/Human Services2,0001985Big Brothers/Big Sisters of Janeau4Youth Development2,0001985Janeau Dence Unitrited4Arts/Culture/Humanities2,0001985Persevarance Theatre4Arts/Culture/Humanities2,0001985Persevarance Theatre6Recreation/Leisure Activities5,0001985Faltbanks North Star Borough - Bobeled course6Recreation/Leisure Activities5,0001985Faltbanks Summer Arts Festival6Arts/Culture/Humanities5,0001985Faltbanks Summer Arts Festival6Arts/Culture/Humanities5,0001985Faltbanks Summer Arts Festival6Arts/Culture/Humanities5,0001985Faltbanks Summer Arts Festival6Arts/Culture/Humanities5,0001985Faltbanks Summer Arts Festival8					
1965Southcentral Counseling Center2Health/Human Services5,0001965STAR (Standing Together Against Rape)2Health/Human Services2,5001985United Way of Anchorage2Health/Human Services7631985Visual Arts Center of Alaska2Arts/Cultura/Human Services7631985Visual Arts Center of Alaska2Arts/Cultura/Human Services2,0001985YMCA of Anchorage2Health/Human Services2,0001985Homer Soc. of Natural History - Renovation/expansion3Environment/Wildlife5,0001985Women's Resource and Citists Center3Health/Human Services5,0001985Bartlett Mernorial Hospital4Health/Human Services25,0001985Big Brothers/Big Staters of Juneau4Youth Development2,0001985Juneau Dance Unitrited4Arts/Culture/Humanities5,0001985Persevarance Theatre4Arts/Culture/Humanities2,0001985Boy Scouts of America, Midnight Sun Council6Youth Development2,0001985Fairbanks North Star Borough - Bobsied course6Arts/Culture/Humanities5,0001985Fairbanks Symphony Association6Arts/Culture/Humanities5,0001985Fairbanks Symphony Association6Arts/Culture/Humanities5,000		-	•	· · · · ·	
1865 Southcentral Counseling Center 2 Health/Human Services 5,000 1965 STAR (Standing Together Against Rape) 2 Health/Human Services 2,500 1985 United Way of Anchorage 2 Health/Human Services 763 1985 Visual Arts Center of Alaska 2 Arts/Culturar/HumanIties 27,500 1985 Visual Arts Center of Alaska 2 Arts/Culturar/HumanIties 27,500 1985 YMCA of Anchorage 2 Health/Human Services 2,000 1985 Homer Soc. of Natural History - Renovation/expansion 3 Environment/Wildlife 5,000 1985 Bartiett Memorial Hespital 4 Health/Human Services 2,000 1985 Bartiett Memorial Hospital 4 Youth Development 2,000 1985 Bartiett Memorial Hospital 4 Arts/Culture/Humanities 5,000 1985 Juneau Dance Unlimited 4 Arts/Culture/Humanities 5,000 1985 Juneau Dance Unlimited 4 Arts/Culture/Humanities 2,000 1985 Juneau Dance Unlimited 4 Arts/Culture/Humanities <			6		
1865Southcentral Counseling Center2Health/Human Services5,0001965STAR (Standing Together Against Rape)2Health/Human Services2,5001985United Way of Anchorage2Health/Human Services7631985Visual Arts Center of Alaska2Arts/Cultura/Human Services27,5001985YMCA of Anchorage2Health/Human Services27,5001985YMCA of Anchorage2Health/Human Services2,0001985Homer Soc. of Natural History - Renovation/expansion3Environment/Wildfille5,0001985Women's Resource and Citals Center3Health/Human Services25,0001985Bartlett Memorial Hospital4Health/Human Services25,0001985Big Brothers/Big Sisters of Juneau4Youth Development2,0001985Juneau Dance Unlimited4Arts/Culture/Humanities5,0001985Persevarance Theatre4Arts/Culture/Humanities2,0001985Boy Scouts of America, Midnight Sun Council6Youth Development2,000			6		•
1985Southcentral Counseling Center2Health/Human Services5,0001985STAR (Standing Together Against Rape)2Health/Human Services2,5001985United Way of Anchorage2Health/Human Services7631985Visual Arts Center of Alaska2Arta/Cultura/Human Services26001985YMCA of Anchorage2Health/Human Services2,0001985Homer Soc. of Natural History - Renovation/expansion3Environment/Wild1!/e5,0001985Women's Resource and Crisis Center3Health/Human Services25,0001985Bartlett Merrorial Hospital4Health/Human Services25,0001985Big Brothers/Big Steters of Juneau4Youth Development2,0001985Juneau Dance Unlimited4Arts/Cultura/Humanities5,0001985Perseverance Theore4Arts/Cultura/Humanities2,000			6		
1965Southcentral Counseling Center2Health/Human Services5,0001965STAR (Standing Together Against Rape)2Health/Human Services2,5001985United Way of Anchorage2Health/Human Services7631985Visual Arts Center of Alaska2Arts/Cultura/HumanIties27,5001985YMCA of Anchorage2Health/Human Services2,0001985YMCA of Anchorage2Health/Human Services2,0001985Homer Soc. of Natural History - Renovation/expansion3Environment/Wildlife5,0001985Women's Resource and Crists Center3Health/Human Services25,0001985Bartlett Mernorial Hospital4Health/Human Services25,0001985Big Brothers/Big Sisters of Janeau4Youth Development2,0001985Janeau Dance Unlimited4Arts/Culture/Humanities5,000			4		
1985Southcentral Counseling Center2Health/Human Services5,0001985STAR (Standing Together Against Rape)2Health/Human Services2,5001985United Way of Anchorage2Health/Human Services7631985Visual Arts Center of Alaska2Arts/Culture/Humanitites27,5001985YIMCA of Anchorage2Health/Human Services26,0001985Homer Soc. of Natural History - Renovation/axpansion3Environment/Wildlife5,0001985Women's Resource and Crisis Center3Health/Human Services25,0001985Bartlett Mernorial Hospital4Health/Human Services25,000	1985	Juneau Dance Unimited	4	Arts/Culture/Humanities	
1965Southcentral Counseling Center2Health/Human Services5,0001965STAR (Standing Together Against Rape)2Health/Human Services2,5001985United Way of Anchorage2Health/Human Services7631985Visual Arts Center of Alaska2Arts/Cultura/Human Itles27,5001985YMCA of Anchorage2Health/Human Services27,5001985YMCA of Anchorage2Health/Human Services2,0001985Homer Soc. of Natural History - Renovation/expansion3Environment/Wild11/e5,0001985Women's Resource and Crisis Center3Health/Human Services5,000			4		
1965Southcentral Counseling Center2Health/Human Services5,0001965STAR (Standing Together Against Rape)2Health/Human Services2,5001985United Way of Anchorage2Health/Human Services7631985Visual Arts Center of Alaska2Arts/Cultura/HumanIties27,5001985YMCA of Anchorage2Health/Human Services2,0001985Homer Soc. of Natural History - Renovation/expansion3Environment/Wildlife5,000			3		
1965Southcentral Counseling Center2Health/Human Services5,0001965STAR (Standing Together Against Rape)2Health/Human Services2,5001985United Way of Anchorage2Health/Human Services7631985Visual Arts Center of Alaska2Arts/Culture/Humanities27,500		• •	-		
1965Southcentral Counseling Center2Health/Human Services5,0001965STAR (Standing Together Against Rape)2Health/Human Services2,5001985United Way of Anchorage2Health/Human Services763			-	Health/Human Services	2,000
1965 Southcentral Counseling Center 2 Health/Human Services 5,000 1965 STAR (Standing Together Against Rape) 2 Health/Human Services 2,500					
1965 Southcentral Counseling Center 2 Health/Human Services 5,000			-		
1985 Parents United 2 Health/Human Services 6,000	1965	Southcentral Counseling Center			
1985 Hope Cottages 2 Health/Human Services 100,000 1985 Junior Achievement of Alaska 2 Youth Development 10,000		• •			
Year Organization/Name Region Organization/Type Amount 1995 More Category 2 Medith/Numan Services 100.000			-		

Hostinytumen Services Hostinytumen Services Unspecified Type

organization/Type

Hestivitumen Services Hestivitumen Services

Education Community/Civic

411'863 20'082 8'022 9'025 9'025 4'038

100000

881'848 285 5'200

0	anoitazinagno beilipaqanU	8961
ŏ	snotasinagio bettoeganu	2961
ō	anoliszinagio befitoeqanU	886 L
0	snothazinago bethoaganU	886 L
0	Brothatingto befitoeganU	8961.
0 Uo jSey	Orspice Organizations Deficients	8861 189 7
cology		
6	Matarusia-Sustima Council on Alcoholism Anchorade Community YMCA	7801 7801
2 9	Women in Crisis	2961
	Voltey answer of Tennary Voltey	1961
9	Creater Fairbands Memorial Hospital Foundation Inc	296 1
8	Girl Scouts of America, Fautheat North Council	7861
9	Faithanka Symphony Association Faithanka Faithanka - Landscaping project	2961 2961
9	isvitson sina termina sinartish milaborah yorihomi2 sinartish	7801 7801
	Fairbanks Crieis Clinic Foundation	2861
9	Community Food Bank Service	1961
9	Boy Scouts of America, Midnight Sun Council	7801
9	Alesia Crippied Children & Aduits, Inc.	1961
*		2961
*	- Statens Against Family Violence Southeast Nutrition Program for the Eiderly	7801 7801
*	Silice Summer Music Feetival	2861
,	Paraverance These	2961
*	Eonuo settinsmuk & stra usenut.	296 L
*		1961
	ansame environment of an and a second of a	2961 2961
*	stanta Southeast Stanta Southeast Stanta Southeast Stanta Stanta Stanta Stanta Stanta	2961 2961
,	estonegrem3 equits has estudia at nemowing and a restored	296L
3	Momen's Resources and Crisis Center	186 1
3	Solidotra Area Senior Citizens	186 1
3		2061
2 2	Homer Soc. of Net. History - See Mammals in classroom proj.	2061 2061
5	VINCA OF Anchorage	2961
2	achema to areainulov	780 I
Z	Visual Arts Center of Alesta	2961
5	Upped May of Anchorage Upped May a Anchorage	2961 2961
5 5	(equit tention tegenation to with herical	7861
z	Southcentral Counselling Center	1861
5	Semeiften Courseling Center	296 1
5	Pacific Science Center	2961
5 5	AX2X Music Machine	2961 2961
2	ICACO I	2961
z	stalA to themeveloa toinut.	1861
2	(orighter for Philosophical Research (rescher's workshop)	1861
5 5	Imegination Hospica of Anchorage	2861 2861
5	Hope Cottages	2961
z	Family Connection	2961
3	sizala to tomo? notsoub3 ecrus vgnen3	296 1
5	Child Care Connection Inc. (Anchorage)	1961
2 2		2961 2961
ž	Boys and Girls Club of Anchorage	1961
z	Boys and Gins Club of Anchorage	2861
2	Boy Scouts of America, Western Alaska Council	7861
S	Bean's Cale and Outreach Center	2061
2 2	Association for Retarded Chizens of Anchorage Basically Bach Featival	2961 2961
z	Anchorage Symphony Orchestra	196L
z	Anchorage Senior Center - Blind and Deal Adults	196 L
2	nothelpossA med operation	1961
5	Anchorage Concert Association	2961
5 5	American Improvement Matrix	2961 2961
z	Assail Women's Hasource Center	1861
z	enteent yromegen ataala	186 1
2	Alexis Mineral & Energy Resource Education	2961
5	Alleria Contemporary Dence Company Alleria Light Opena Company	7861 7861
2 1	Finds the Fundamental	2961
i	aneals to strad boort	
L	Thompsile of the state of the s	1961
ŀ		2961
L L	Alasks Council on Economic Education Alasks Health Fair	2961 2961
L	Alastic Council on Economic Education	2001 2001
0	anoliasinagno beittoaqanU	2961
0	suchazinagio belicadanu	2961
0	enothering O befinderen enothering O befinderen enothering O befinderen	7861 (961
0	anotazinagaO beitipeqanU anotazinagaO beitipeqanU	1961 1961
0	snobazinagno beilibeqanu	7861
eoloef	emaMnobazinegro	Yeer

	Heekin Services
5'200	Bervices
000's 000's	Heelihituman Services
3,000	Yourn Development
3'300	
000'9	seitinsmuff/erutiuO/athA
000.4	Arts/Cutture/Humanities
008'1	Health/Human Services
000'9	Heelth Human Services
2000	Yourh Development
S'000	sections nemutivities!
000'9	Concetton
5'200	essives namuriviteet
000'E	assivies namuHviteeH
5'200	eetinsmuH/eruthO/shA
000,21	eettinsmuH/eruth/OlanA
005'1	aettinsmuH/eruth/ShAA
000'E	Health fuman Services
000'r	fremqoleved revol
005'1	aeltinsmuh/erutiu//anA
7,200	eeltinsmuH/eruth/OvanA
000'9	SOUTHOR TRANSPORT
1'200 5'200	Heelin'human Services Heelin'human Services
005.1	Education
5'200	
4'550	ectives namufivites
2,000	Services Country Head
3,000	Healthean Services
000'7	aettinemuH/eruthuC/anA
005'1	Heeling namura
694	Heeling name
000'5	Heelih/Human Services
5'200	Heelih/Human Services
000'01	Heelevituman Services
50'000	Concession
000'+	eelinsmuhteruhuOtshA
S,400	Arts/Culture/Neuranities
4'500	Atts/Cutture/Humanities
005'4	Inemcoleved rhuoY
000'91	Uogeonpg
53'200	Education
5,900	essives namufivities
2'000	Handrick Services
000'9	Heelin Human, Services
10'000	Education
000'	sectors remutives
000'¥ 000'S	services namufivities! services namufivities!
4'000 2'000 52'000	Heeli'vituman Services Heeli'vituman Services Heeli'vituman Services
**000 22'000 22'000 22'000	Youfh Development Healt/Human Services Healt/Human Services
*'000 \$2'000 \$2'000 \$2'000	Healty fumen Services Healty fumen Services Yourn Development Yourn Development
\$2,500 \$2,500 \$2,000 \$2,000 \$2,000	Youth Development Youth Development Healt Vituran Services Healt Vituran Services
15,000 25,500 26,000 26,000 26,000 26,000	Health Fuman Services Youth Development Youth Development Youth Development Services Health Fuman Services
\$2000 \$2000	Arta/Cuthuranities Arta/Cuthuran Services Yeuch Development Yeuch Development Yeuch Development Yeuch Development Heeft/Human Services Heeft/Haman Services
15,000 25,500 26,000 26,000 26,000 26,000	Health'Human Services May Control Services Youth Development Youth Development Youth Development Health'Human Services Health'Human Services
5,150 5,000 5,000 5,000 5,000 5,000 5,000 5,000 5,000 5,000 5,000 5,000 5,000	Arta/Cutture/Jumanities Arta/Cutturen/Suman Services Arta/Crituren/Sumanities Youth Development Youth Development Youth Development Services Heelif/Human Services Heelif/Human Services
e*000 5*0000 5*000 5*000 5*000 5*000 5*000 5*000 5*000 5*000 5*000 5*0000 5*0000 5*00000000	Health'Human Services May Control Services Youth Development Youth Development Youth Development Health'Human Services Health'Human Services
4'000 2'000 2'000 2'000 2'000 2'000 2'000 2'000 1'0'000 2'000 1'0'000	Heatty Human Services Hark Culture Alkunanildes Hark Culture Alkunanildes Youth Development Youth Development Youth Development Heatty Human Services Heatty Human Services
10°000 200	Ants/Cutiuran Services Ants/Cutiuran Services Ants/Cutiuran Services Ants/Cutiuranities Healthiranturanities Healthiran Services Yourh Development Yourh Development Yourh Development Services Healthiran Services
12,500 10,000	Arst/Ordura/tumanities Arst/Ordura/tumanities Heat/Vitura/tumanities Heat/Vitura/tumanities Arst/Ordura/tumanities Yourh Development Yourh Development Yourh Development HeatVituran Services HeatVituran Services HeatVituran Services
4'000 2'000 2'000 2'000 2'000 2'000 10'000 10'000 10'000 10'000 10'000 10'000 10'000 10'000 10'000 10'000 10'000	Arts/Cutturentine Arts/Cutturentine Arts/Cutturentine Arts/Cutturentine Arts/Cutturentine Arts/Cutturentine Arts/Cutturentine Services Auth Development Youth Development Youth Development Youth Development Services Auth Development Services Auth Development Services Auth Development Services Auth Development Services Auth Development Services Auth Development Services Auth Development Services Services Auth Development Services Services Auth Development Services Servic
4'000 2'2'000 2'2'000 2'2'000 2'2'120 2'120 2'120 2'120 2'2'120 2'2'120 2'2'120 2'2'120 2'2'200 2'2'200 2'2'2'000 2'2'2'000 2'2'2'000 2'2'2'000 2'2'2'000 2'2'2'000 2'2'2'000 2'2'2'000 2'2'2'2'	Community/Civic Ars/Cutrus/Humanities Ars/Cutrus/Humanities Ars/Cutrus/Humanities Ars/Cutrus/Humanities Ars/Cutrus/Humanities Ars/Cutrus/Survices Youth Development Youth Development Youth Development Heelit/Human Services Heelit/Human Services
4'000 2'000 2'000 2'000 2'000 2'000 2'000 2'000 2'000 2'000 2'000 2'000 2'000 2'000 10'000 2'000 10'000 2'000 10'000 2'000	Active Services Active
e"000 e"	Arts/Cutrure/Humanities Health?human Services Community/Civic Arts/Cutrure/Humanities Health?human Services Arts/Cutrure/Humanities Health?human Services Arts/Cutrure?Humanities Health?human Services Arts/Cutrure?Humanities Health?human Services Health?human Services Health?human Services
3,000 3,000 3,000 3,000 3,000 3,000 3,000 3,000 10,000 10,000 10,000 10,000 10,000 10,000 3,000 10,000 10,000 3,000 10,000 3,000 10,000 10,000 3,000 10	Education Aray/Cuture/Humanities Heelity/Human Services Community/Civic Arts/Cuture/Humanities Arts/Cuture/Humanities Arts/Cuture/Humanities Arts/Cuture/Humanities Arts/Cuture/Humanities Arts/Cuture/Humanities Arts/Cuture/Humanities Arts/Cuture/Humanities Arts/Cuture/Humanities Arts/Cuture/Humanities Arts/Cuture/Humanities Arts/Cuture/Humanities Arts/Cuture/Humanities Arts/Cuture/Humanities Arts/Cuture/Humanities Arts/Cuture/Humanities Arts/Cuture/Arts/Cuture/ Arts/Cuture/Humanities Arts/Cuture/Human
4'000 4'000 2'000 2'000 2'000 2'000 10'000 12'0000 12'000 12'000 12'000 12'000 12'000 12'000 10	Healty Human Services Healty Human Services Yourh Development Auth Development Arst/Outrea Humanities Arst/Outrea
4'000 2'000 2'000 2'000 2'000 10'000 10'000 2'000 10'0000 10'000 10'000 10'000 10'000 10'000 10'000 10'	Heelityttuman Services Arst/Cutturation Arst/Cutturation Education Arst/Cutturation Arst/Cu
₹'000 2'000 2'000 2'000 5'000 10'000 10'000 10'000 10'000 10'000 10'000 10'000 2'000 10'000 10'000 2'000 10'000 2'000 10'000 2'000 10'000 2'000 10'000 2'000 10'000 2'000 2'000 10'000 2'000	Arts/Cutrura/Human19es Health'Itaman Services Education Arts/Cutrura/Human19es Arts/Cutrura
₹'000 ₹	Heelitytuman Services Heelitytuman Services Heelitytuman Services Felocation Arst/Outrushtumanities Arst/Outrushtu
3,700 3,000 3,000 3,000 3,000 10,000 3,000 3,000 11,0000	Heelitytturan Services Heelitytturan Services Yourh Development Auch Development Ars/Cutrustturantides Ars/Cut
4,000 4,000 4,000 5,000 10	Heelityhuman Services Heelityhuman Services Yourh Development Auch Development Auch Development Auch Cutturahtumanities Arts/C
2,661 2,600 3,000 2,000 2,000 16,000 2,000 2,000 10,000 10,000 2,000 10,000 2,000 10,000 2,000 10,000 2,000 10,000 2,000 2,000 10,000 2,000 10,000 2,000 2,000 10,000 2,000 10,000 2,000 10,000 2,000 10,000 2,000 10,000 2,000 10,000 2,000 10,000 2,000	Education Education Ars/Curtura/Human Services Health/Human Services Health/Human Services Health/Humanities Ars/Curtura
2,400 5,400 5,400 5,000 5,000 5,000 10,000 5,000 5,000 5,000 10,000 5,000 5,000 10,000 5,000 10,000 5,000 10,000 5,000 10,000 5,0000 5,000 5,000 5,000 5,0000 5,0000 5,000 5,000 5,000 5,0000 5,	Yourh Development Health human Services Health human Services Ars/Cutrus/Humanities Ars/
285,426 5,400 5,400 5,400 2,500 10,000 10,000 11,000 2,000 11,000 2,000 11,000 2,000 10,000 11,000 2,000 2,000 10,000 11,000 2	Healty'tuman Services Healty'tuman Services Yourh Development Yourh Development Healty'tuman Services Arst'Outren'tumanities Arst'Outren'
24000 25,4000 25,000 25,000 25,000 25,000 26,000 26,000 10,000 26,00	Heelityteuran Services Heelityteuran Services Yourh Development Yourh Development Heelityteuran Services Aust Certurenthurantides Aust Certurenthu
4'000 4'000 28'000 28'000 28'000 28'000 29'000 29'000 20'	Erwitonmant/Wildfile Health/Auman Services Yourh Development Yourh Development Yourh Development Health/Auman Services Ars/Unture/Humanities Ars/Unture/Hu
4'000 2'0000 2'0000 2'0000 2'000 2'000 2'000 2'000 2'000 2'000	Education Health?human Services Yourh Development Yourh Development Health?human Services Auth Development Auth Development Auth.Cutture/Humanities Arts/Cutture/Hu
4'000 4'000 28'000 28'000 28'000 28'000 29'000 29'000 20'	Erwitonmant/Wildfile Health/Auman Services Yourh Development Yourh Development Yourh Development Health/Auman Services Ars/Unture/Humanities Ars/Unture/Hu

Year	Organization/Name	Region	Organization/Type	Amount
1988 1988	Unspecified Organizations Alaska Council on Economic Education	0 1	Youth Development Education	5,406
1988	Alaska Council on Economic Education	1	Education	2,000
1988	Alaska Heelth Fair	1	Health/Human Services	7,000
1988	Alaska Juvenile Crime Commission	1	Community/Civic	5,000
1988 1988	Alaska Public Radio Network Close-Up Foundation	1	Arts/Culture/Humanities Education	18,000 6,000
1988	Food Bank of Alaska	1	Health/Human Services	10,000
1988	Iditarod Trail Committee	1	Recreation/Leisure Activities	5,000
1988	Reading la Fundamental	1	Education	20,000
1988	Theater Guild	1	Arts/Culture/Humanities	500 40,000
1988 1988	Unspecified Organizations Unspecified Organizations	1	Community/Civic Unspecified Type	40,000
1988	Very Special Arts Alaska	1	Arts/Culture/Humanities	5,000
1988	Alaska Center for the Performing Arts	2	Arts/Culture/Humanities	100,000
1988	Alaska Center for the Performing Arts	2	Arts/Culture/Humanities	100,000
1988	Alaska Contemporary Dance Company	2	Arts/Culture/Humanities	5,000
1988 1988	Alaska Dence Company Alaska Health Project - Job hazard recog, program	2 2	Arts/Culture/Humanities Environment/Wildlife	7,000 5,000
1988	Alaska Light Opera Company	2	Arts/Culture/Humanities	12,000
1988	Aleska Light Opera Company	2	Arts/Culture/Humanities	2,000
1988	Aleska Pacific University	2	Education	25,000
1988	Alseka Repertory Theatre	2	Arts/Culture/Humanities	8,000
1988 1988	Alaska Repertory Theatre Alaska Sied Dog and Racing Association-Excon Open	2	Arts/Culture/Humanities Recreation/Leisure Activities	10,000 5,000
1988	Alaska Women's Resource Center	2	Heelih/Human Services	8.000
1988	Aleskans for Litter Prevention and Recycling	2	Environment/Wildlife	15,000
1988	Alpine Alternatives	2	Recreation/Leisure Activities	3,000
1988	American Improvement Matrix	2	Community/Civic	5,000
1988 1988	Anchorage Arts Council Anchorage Concert Association	2	Arts/Culture/Humanities Arts/Culture/Humanities	7,500
1988	Anchorage Festival of Music	2	Arts/Culture/Humanities	2.000
1988	Anchorage Literacy Project	2	Education	5,000
1988	Anchorage Museum Association	2	Arts/Culture/Humanities	10,000
1988	Anchorage Museum of History and Art	2	Arts/Culture/Humanities	15,000
1988	Anchorage Neighborhood Health Center	2	Heelih/Human Services Arts/Culture/Humanities	18,000 12,000
1988 1988	Anchorage Opera Association Anchorage Organizing Committee for the 1992 Olympics	2	Recreation/Leisure Activities	20,000
1988	Anchorage Symphony Orchestra	2	Arts/Culture/Humanities	12,000
1988	Anchorage Symphony Orchestra	2	Arts/Culture/Humanities	6,000
1988	Association for Retarded Citizens of Anchorage	2	Health/Human Services	2,000
1988	Besically Bach Festival	2	Arts/Culture/Humanities	4,000
1988 1988	Boy Scouts of America, Western Alaska Council Boys and Girls Club of Anchorage	2 2	Youth Development Youth Development	2,500 267
1988	Boys and Girls Club of Anchorage	2	Youth Development	35,000
1988	Catholic Social Services	2	Heelth/Human Services	10,000
1968	Cetholic Social Services	2	Hesith/Human Services	2,000
1988	Center for Children and Parents	2	Health/Human Services	10,000
198B	Child Care Connection Inc. (Anchor2ge)	2 2	Health/Human Services Health/human Services	3,000
1988 1988	Covenant House Alaska Eagle River Fine Arts Academy	2	Arts/Culture/Humanities	50,000 2,545
1988	Energy Source Education Council of Alaska	2	Education	10,000
1988	Family Connection	2	Heelth/Human Services	3,500
1988	Gid Scouts of America, Susitina Council	2	Youth Development	6,000
1988 1988	Hope Cottages Hugh O'Brian Youth Foundation	2	Health/Human Services Youth Development	10,000 2,500
1988	imeginatium	2	Education	20,000
1988	Junior Achievement of Alaska	2	Youth Development	11,000
1988	Municipality of Anchorage/Parks & Recreation	2	Recreation/Leisure Activities	5,000
198B	Music Machine	2	Arts/Culture/Humanities	4,000
1988	Semaritan Counseiing Center of Alaska	2	Health/Human Services Arts/Culture/Humanities	10,000 3,000
1988 1988	Teaching Through Theatre United Way of Anchorage	2	Health/suman Services	3,000
1988	United Way of Anchorage	2	Hesith/Human Services	7,000
1988	United Way of Anchorage	2	Hesith/Human Services	1,500
1988	University of Alaska Anchorage	2	Education	5,000
1988 : 1988	Visual Arts Center of Alaska Volunteers of America	2	Arts/Culture/Humanities Health/Ituman Services	5,000 4,500
1988	Volunteers of America	2	Heelih/Human Services	4,000
1988	YMCA of Anchorage	2	Health/Human Services	12,500
1988	Youth Crime Prevention Education Committee	2	Education	4,000
1988	Homer Council of the Arts	3	Arts/Culture/Humanities	2,000
1988	Hospice of Central Peninsula	3	Health/Human Services Health/Human Services	5,000 1,500
1988 1988	Hospice of Homer Kenzi/Soldotna Women's Resource Center	3	Health/Human Services	6,000
1988	Peninsula Home Health Care	3	Health/Human Services	10,000
1988	Peninsula Learning Resource	3	Education	1,200
1988	South Peninsula Women's Services - Men's counseling prog.	3	Health/Human Services	2,000
1986	Alaska Arts Southeast	4	Arts/Culture/Humanities Arts/Culture/Humanities	2,000 1,500
1988 1988	Alaska Children's Theatre Big Brothers/Big Sisters of Juneau		Youth Development	4,000
1988	Friends of the Haines Borough Public Library	4	Education	2,000
1988	Glory Hole	4	Health/Human Services	2,000
1988	Haines Volunteer Fire Department	4	Community/Civic	2,000
1988	Hospice of Juneau	4	Health/Human Services Arts/Cultura/Humanities	3,800
1988 1988	Junsau Jazz and Classics Junsau Lyvic Opera		Ans/Culture/Humanities	6,000 500
1988	Lynn Canal Broadcasting	4	Aris/Culture/Humanities	1,000
1988	Perseverance Thestre	4	Arts/Culture/Humanities	7,500
1988	REACH	4	Health/Human Services	10,000

House Degan Latis for Types Marcelet Second					
Time Summe Ausser, Rand 4 Addition Statements 2.800 188 Bits Mer Result Contra 2.800 188 Bits Mer Result Contra 4 Yach Despiration 2.600 188 Bits Mer Result Contra 4 MacChild State	Year	Organization/Name	Region	Organization/Type	Amount
1985 Test Tues Recent Control 4 Yach Dereconsti 2.000 1986 Start Actast Rev Yorkson Actast Start Viscon Actast 2.000 1986 Start Start Actast Rev Yorkson Actast Start Start Start Actast Start Start Actast Start Start Start Actast Start Star	1988	MEACH	4	Health/Human Services	2,000
Testa Again Fundy Valence 4 Heathchmail Books 2.800 Testa Again Fundy Valence 4 Additional Books 2.800 Testa Again Fundy Valence 4 Additional Books 2.800 Testa Again Fundy Valence 4 Additional Books 2.800 Testa Again Fundy Valence 4 Machanal Books 2.800 Testa Again Fundy Valence 4 Machanal Books 4.800 Testa Again Fundy Valence 4 Machanal Books 4.800 Testa Again Fundy Valence 4 Machanal Books 4.800 Testa Again Adam 6 Machanal Books 4.800 Testa Again Adam 6 Machanal Books 4.800 Testa Again Adam Adam 6 Machanal Books 4.800 Testa Again Adam Adam Adam 6 Machanal Books 4.800 Testa Again Adam Adam Adam 6 Machanal Books 4.800 Testa Again Adam Adam Fibrobal Books 7.800 8.800 8.800 Testa Again Adam Adam Adam Fibrobal Books 7.800 8.800 <td>1988</td> <td>Sitka Summer Music Festival</td> <td>4</td> <td>Arts/Culture/Humanities</td> <td>3,500</td>	1988	Sitka Summer Music Festival	4	Arts/Culture/Humanities	3,500
test and a finge and the Cound and a marked and a finge and the Cound and a marked and a finge and the set of the set o	1988	Silka Teen Resource Center	4	Youth Development	2,000
teels barber Ausball parts for Sec. 4 Recent Activity 5.000 terms of the Sec. 5 and Sec.	1988	Silkana Against Family Violence	4		
terr berger in berger in service 4 Healthfurm Service 5.000 terr berger in terr berger	1988	Southeast Alaska Regional Arts Council	4		
 Sambar Sympony Association Aut Caching Mark Andreading of Section Sambar Sympony Association Aut Caching Carlos Sambar Sympony Association Make Capitor L Ada, Inc. Make			4		
1980 Yaan, Abordan and Sana 4 Naaksharan Aaka, Sana 2,000 1980 Sakaharan Aaka, Sana 4 Yaan, Sakaharan Aaka, Sana 4,000 1980 Ange Graph and Saka, Sanada 4 Yaan, Sakaharan Aaka, Sanada 4,000 1980 Ange Graph and Saka, Sanada 4 Yaan, Sakaharan Aaka, Sakaharan Sakahara Sakabara Sakakaharan Sakahara Sakakaharan Sakaharan Sakaharan Sak			4		
 Barmester Auda Cord to Prevention Head Totarta Boncias Boncias Cord to Prevention Head Totarta Boncias Boncias Cord to Adda, K. Head Totarta Boncias Person Cord Anno, Koldy Boncias Person Cord Anno, Kally R. Person Round Cord Anno, Kally R. Per			4		
tiese by Sourd Action, Kardy, Bur, Carola e Vach Derstorner: 3.500 1860 Protocol Action, Kardy, Bur, Carola e Vach Derstorner: 3.500 1860 Protocol Action, Kardy, Bur, Carola e Vach Derstorner: 3.500 1860 Protocol Action and Source e Action and Source e Action Derstorner. 3.500 1860 Protocol Action and Source e Action and Source e Action Derstorner. 3.500 1860 Protocol Action and Source e Action and			4		
1989 Degree if America, Mary It America, Mary Itan Council Year, Description 3.600 1989 Friedrask Convert Association Anti-Online Service 5.000 1989 Friedrask Convert Association Anti-Online Service 5.000 1989 Friedrask Convert Association Anti-Online Service 5.000 1989 Friedrask Service Anti-Online Service 5.000 5.000 1989 Friedrask Service Anti-Online Anti-Online Service Anti-Online Anti-Online Anti-Online Anti-Online Anti-Online Anti-Online Ser			-		
Telesse private from the Section in the section is another in the section is an another in the s		••	•		
1188 Frakturs Incoment a. Anti-Church Institute S.000 188 Frakturs Incoment a. Anti-Church Institute 4.000 188 Frakturs Incoment a. Anti-Church Institute 4.000 188 Frakturs Institute a. Anti-Church Institute 4.000 188 Frakturs Institute a. Soot a. Soot 188 Baraho Control of Antal a. Soot a. Soot 188 Baraho Control of Antal a. Soot a. Soot a. Soot 188 Baraho Control of Antal a. Soot a. Soot a. Soot 189 Baraho Control of Antal a. Soot a. Soot a. Soot 189 Baraho Control of Antal a. Soot a. Soot			-	· · · · · · · · · · · · · · · · · · ·	
1989 Felsors Benors Agency 8 Heat/Arman Service 2.000 1989 Felsors Benors Agency Masching 6 Add/Ganz Munimities 4.000 1989 Felsors Benors Agency Masching 6 Add/Ganz Munimities 5.000 1989 Felsors Benors Agency Masching 6 CommunityCode 5.000 1989 Masc Cru Parent & Chefors 10g BacKatter ased lock 6 CommunityCode 5.000 1989 Masc Sector Masching & Adottation 7 Head-March Masching 5.000 1989 Masc Sector Masching & Adottation 7 Head-March Masching 5.000 1989 Backings Communitation, KRW Masching 9 Add/Ganz Masching 5.000 1989 Backings Communitation, KRW Masching 9 Add/Ganz Masching 5.000 1989 Backings Communitation, KRW Masching 0 2.000 3.000 1989 Backings Communitation, KRW Masching 0 2.000 3.000 3.000 1989 Head-Masching Communities 0 2.000 3.000 3.000 3.00		•			
1989 Falassis amme Aré Faésal 4 ArtsCurrentimenties 4.000 1980 Frande Brind van Scottion 4 ArtsCurrentimenties 6.000 1980 Frande Brind van Scottion 4 Yaarb Desproven 5.000 1980 Frande Brind van Scottion 5 CommunityCorks 5.000 1980 Frande Brind Scottion 6 CommunityCorks 5.000 1980 Frande Brind Vantee Program 6 CommunityCorks 5.000 1980 Frande Brind Vantee Program 6 CommunityCorks 5.000 1980 Brind Scottion Vantee Program 7 Vant Description Traine 5.000 1980 Brind Scottion Rest Wates 7 Vant Description Traine 5.000 1981 Brind Scottion Rest Wates 7 Vant Description Traine 5.000 1981 Brind Scottion Rest Wates 7 Vant Description Traine 5.000 1981 Brind Scottion Rest Wates 7 Vant Description Rest Wates 5.000 1981 Lears Mates 7			-		
1988 Fuelsas Symptony Association 4 AttaCulturation notics 5.000 1989 Functs Artin (Sausa) 5 20.000 5.000 1989 Unerry Cound of Maria 6 20.000 5.000 1989 March Sector Maria (Sausa) 6 Community/Chris 5.000 1989 March Sector Maria (Sausa) 6 Heat/Annum Service 2.500 1989 March Sector Maria (Sausa) 6 Heat/Annum Service 2.500 1989 March Sector Maria (Sausa) 6 Heat/Annum Service 2.500 1989 March Charles (March (Sausa) 7 March (Sausa) 1.500 1989 March (Sausa) 7 March (Sausa) 1.500 1.500 1989 March (Sausa) 0 Arts/Charles (Sausa) 1.500 1.500 1989 March (Sausa) 0 Arts/Charles (Sausa) 1.500 1.500 1989 Unerschill Organization 0 Zausa) 1.500 1.500 1989 Unerschill Organization 0<			-		
Terina tich Git Soul Cound is Yuan Development 3.300 1889 Alex, Car of Parota & Chélon By BuckSata aue kurda 6 Gaussion 5.000 1889 Res, Car of Parota & Chélon By BuckSata aue kurda 6 Community(Corio			-		• • • • •
1989 Lineary Cound at Assais 6 Exception Exception 1989 Reak C, for Prevails Community/Chris 4.000 1989 Reak C, for Prevails 2.000 1989 Reak C, for Prevails 2.000 1989 Reak C, for Prevails 2.000 1989 Status Proce 7 1989 Status Proce 2.000 1989 Status Proce 7 1989 Status Proce 2.000 1989 Status Proce 10 1989 Status Proce 2.000 1989 Status Proce 3.20 1989 Status Proce 3.20 1989 Status Proce 3.20 1989 Lenning Comunity TACA 10 Heady Name 1989 Lenning Comunity Conto 0 2.000 1989 Lenning Comunity TaCA 0 2.000 1989 Lenning Comunity Conto 0 2.000 1989 Lenning Comunity Conto 0.000 2.000		• • •	-		
1988 Ret. Gr. in Pancia & Chelor. Big BracKlass and Arch is Community/Chelo 4.000 1989 Meet Salicit Studies Fragem 6 Community/Chelo 5.000 1989 Meet Salicit Studies Communitation, Balance 7 Meet Salicit Studies Communitation, Balance 2.000 1989 Studies Communitation, REW Reads 7 Meet Salicit Studies Communitation, REW Reads 5.000 1989 Studies Communitation, REW Reads 9 Meet Salicit Studies Communitation, REW Reads 5.000 1989 Statewing Communitation, REW Reads 9 Meet Salicit Studies Communitation, REW Reads 5.000 1989 Expection 10 Artic/Christ-Numminities 2.000 1989 Expection Communitation 0 Expection 1.000 1989 Expection Communitation 0 Community/Christ 4.000 1989 Expection Communitation 0 Expection 1.000 1989 Expection Communitation 0 Artic/Christ-Numminities 25.000 1989 Expection Communitation 0 Expection			-		
1985 Nature Encych 6 Community/Chris 5.000 1985 Worm In Critic Controlly and Astimum 7 Youn Development 2.500 1988 Ream Recke 7 Youn Development 2.500 1988 Ream Recke 7 Youn Development 2.500 1988 Ream Recke 7 Youn Development 2.500 1988 Recke Recke 10 HeadPharma Berkes 2.500 1988 Antong Community MacA 10 HeadPharma Berkes 3.522 1989 Lanning Community Christian 10 HeadPharma Berkes 2.500 1989 Lanning Community Christian 0 AntoChristian Christian 16,455 1989 Lanning Community Christian 0 Community Christian 16,455 1989 Linepetited Opsiziation 0 Community Christian 16,455 1989 Linepetited Opsiziation 0 Community Christian 16,300 1989 Linepetited Opsiziation 0 Community Christian 16,300		· · · · · · · · · · · · · · · · · · ·	-		
1989 Women in Cells Conselling and Assistance 6 HealthYtaman Benckes 2.500 1989 Make an Pecch Twan Development/ Backing Community Health Caster - Wilnow 7 HealthYtaman Banckes 2.500 1989 Backing Community Health Caster - Wilnow 7 HealthYtaman Banckes 2.500 1989 Backing Community Health Caster - Wilnow 10 Antro-Contract-Future Services 2.502 1989 Backing Community Health 10 Antro-Contract-Future Services 2.502 1989 Laming Caster Backer Services 0 Antro-Contract-Future Services 2.602 1989 Laming Caster Backer Services 0 Antro-Contract-Future Services 4.602 1989 Lampecified Organizatione 0 Antro-Contract-Future Services 50.643 1989 Lampecified Organizatione 0 Education 50.712 1989 Lampecified Organizatione 0 Environment/Middle 2.603 1989 Lampecified Organizatione 0 Environment/Middle 2.603 1989 Lampecif			-		
Test Kabu ar Recyse 7 Year Development 2.500 1989 Stakita Community Healt Center - Wiley 3 AttaChurter/Funantiles 1.000 1989 Stakita Community Healt Center - Wiley 3 AttaChurter/Funantiles 1.000 1989 Stakita Community Healt Center - Wiley 3 AttaChurter/Funantiles 1.000 1989 Stakita Community Healt Center - Wiley 19 AttaChurter/Funantiles 1.000 1989 Lenning Camu 0 Stakita Center - Wiley 1.000 1.000 1989 Lenning Camu 0 Stakita Center - Wiley 1.000 1.000 1989 Lenning Camu 0 Stakita Center - Wiley 1.000 1.000 1989 Lengedied Opplitatione 0 Stakita Center - Wiley 1.000 1.			-	•	
1988 Sanchiz Community Health Conter - Willow 7 Health Androma Sanchaston, KEV Hadas 9 Astrochamic Residence 10.000 1988 Anchorage Community Mach 10 Health Androma Sanchaston, KEV Hadas 10 Health Androma Sanchaston, KEV Hadas 10.000 1989 Big Mark Brackaston Community Mach 10.000 10 Astrochamiston, KEV Hadas 10.000 1989 Larring Costi 0 Astrochamiston, KEV Hadas 10.000 10.000 1989 Larring Costi 0 Astrochamiston, KEV Hadas 10.000 10.00		•			
1988 Bibliougis Communication, RERVERAGE 9 AmarCultureRefunction 10.000 1989 Big Mere Boukasting Caponston 10 AmarCultureRefunctions 2.000 1989 Digene Boukasting Caponston 0 AmarCultureRefunctions 2.000 1989 Organization Tearse Basterio Statu 7.2224.497 1989 Lanning Came 0 AmarCultureRefunction AmarCultureRefunction 1989 Langedride Organization 0 AmarCultureRefunction 366,863 1989 Langedride Organization 0 CommunityChris 15,845 1989 Langedride Organization 0 CommunityChris 45,235 1989 Langedride Organization 0 Environment/Walline 42,230 1989 Langedride Organization 0 Environment/Walline 42,330 1989 Langedride Organization 0 Environment/Walline 42,330 1989 Langedride Organization 0 Haddride Organization 11,000 1989 Langedride Organization 0		•		•	•
1988 Andronge Communy YEG, and an analysis of the second state of the second			•		
1988 Big Revé Besckatting Coporation 10 ArtsCuthrunk-Interatives 2.000 Year Organization/Name Region Organization/Type Assumption 1989 Langeotide Organization 0 AstroCuthrunk-Interatives 12.82.482 1989 Langeotide Organization 0 AstroCuthrunk-Interatives 18.485 1989 Langeotide Organization 0 CommunityUM: 4.030 1989 Langeotide Organization 0 CommunityUM: 4.032 1989 Unspectide Organization 0 Exception 162.433 1989 Unspectide Organization 0 Exception 162.433 1989 Unspectide Organization 0 HeadTharma Sanches 23.068 1989 Unspectide Organization 0 Number Organization 1.135 1989 Unspectide Organization 0 Yath Development 5.468 1989 Unspectide Organization 0 Yath Development 5.468 1989 Unspectide Organization 1 Excession <td></td> <td></td> <td>•</td> <td></td> <td></td>			•		
Wear Organization/fame Region Organization/fame Assertion 1899 Larring Chest 0 AcaCuthors/Humation 250,000 1890 Unspecified Organization 0 AcaCuthors/Humation 250,000 1890 Unspecified Organization 0 AcaCuthors/Humation 250,000 1891 Unspecified Organization 0 Community/Chris 42,000 1899 Unspecified Organization 0 Education 52,723 1899 Unspecified Organization 0 Education 52,723 1899 Unspecified Organization 0 Education 52,723 1899 Unspecified Organization 0 HealthYhama Barkcas 23,803 1899 Unspecified Organization 0 Numbrithy Barkcas 11,600 1899 Unspecified Organization 0 Valab Development 86,0405 1899 Unspecified Organization 1 Community/Chris 13,000 1899 Alaba Canudi in Econnic Ecastion 1 Ecastion					
Year Organization/Type Aesonit 1999 Lenning Castal 0 Education 10,000 1999 Lenning Castal 0 Arts/Ontura/humanities 226,088 1999 Linepocified Organizations 0 Arts/Ontura/humanities 18,465 1999 Unspecified Organizations 0 Education 62,233 1999 Unspecified Organizations 0 Education 62,233 1999 Unspecified Organizations 0 Education 62,233 1999 Unspecified Organizations 0 Education 62,333 1999 Unspecified Organizations 0 Headri-Human Services 23,069 1999 Unspecified Organizations 0 Headri-Human Services 23,069 1999 Unspecified Organizations 0 Headri-Human Services 11,150 1999 Unspecified Organizations 1 Education 5,689 1999 Unspecified Organizations 1 Education 5,689 1999 Unspecified	1988	big Hiver broadcasting Corporation	10		
1689 Lamon Guesi 0 Eduation 0.000 1689 Unspecified Organizations 0 Arts/OrhumA/umanifies 252,088 1689 Unspecified Organizations 0 Arts/OrhumA/umanifies 252,088 1689 Unspecified Organizations 0 Community/Chric 763,775 1689 Unspecified Organizations 0 Eduation 52,233 1689 Unspecified Organizations 0 Eduation 52,235 1689 Unspecified Organizations 0 Environmen/Wildlife 42,855 1689 Unspecified Organizations 0 Health/Haran Sarvices 23,805 1689 Unspecified Organizations 0 Washing Archites 11,150 1689 Unspecified Organizations 0 Youth Devisionment 82,869 1689 Unspecified Organizations 0 Youth Devisionment 82,869 1689 Unspecified Organizations 1 Eduation 1,000 1680 Masta Guesti da Eduation 1 Eduation 1,000<					1,628,465
1689 Lamon Guesi 0 Eduation 0.000 1689 Unspecified Organizations 0 Arts/OrhumA/umanifies 252,088 1689 Unspecified Organizations 0 Arts/OrhumA/umanifies 252,088 1689 Unspecified Organizations 0 Community/Chric 763,775 1689 Unspecified Organizations 0 Eduation 52,233 1689 Unspecified Organizations 0 Eduation 52,235 1689 Unspecified Organizations 0 Environmen/Wildlife 42,855 1689 Unspecified Organizations 0 Health/Haran Sarvices 23,805 1689 Unspecified Organizations 0 Washing Archites 11,150 1689 Unspecified Organizations 0 Youth Devisionment 82,869 1689 Unspecified Organizations 0 Youth Devisionment 82,869 1689 Unspecified Organizations 1 Eduation 1,000 1680 Masta Guesti da Eduation 1 Eduation 1,000<					•
1989 Unspectified Organizations 0 Arts/Conturn/Fumanities 325,055 1989 Unspectified Organizations 0 Community/Chris 768,375 1989 Unspectified Organizations 0 Community/Chris 4,391 1989 Unspectified Organizations 0 Education 562,431 1989 Unspectified Organizations 0 Education 562,431 1989 Unspectified Organizations 0 Environment/Wildlife 122,238 1989 Unspectified Organizations 0 Health/Human Services 233,008 1989 Unspectified Organizations 0 RestrictSonclaturer Activitizes 11,150 1989 Unspectified Organizations 0 Vorspectified Organizations 1,600 1989 AffES 1 Nearth/Human Services <		÷			
Bies Unspectified Organizations 0 ArteContrustitions 15 4:85 Bies Unspectified Organizations 0 Community/Chric 4,393 Bies Unspectified Organizations 0 Education 877,712 Bies Unspectified Organizations 0 Header/Names Barxices 80,865 Bies Unspectified Organizations 0 Header/Names Barxices 80,865 Bies Unspectified Organizations 0 Yearb Beericignment 85,869 Bies Unspectified Organizations 1 Header/Names Barxices 1 1,600 Bies Analas Council on Economic Ecucation 1 Education 2,801 Bies Analas Council on Economic Ecucation 1 Education 2,800 Bies Analas Council on Economic Ecucation <td>-</td> <td>•</td> <td>•</td> <td></td> <td></td>	-	•	•		
1889 Unspecified Organizations 0 Community/Chris 708 375 1889 Unspecified Organizations 0 Education 62,255 1899 Unspecified Organizations 0 Education 62,255 1899 Unspecified Organizations 0 Education 62,255 1899 Unspecified Organizations 0 Environment/Wildlife 82,856 1899 Unspecified Organizations 0 HeartyNamas Barrison 223,809 1899 Unspecified Organizations 0 HeartyNamas Barrison 23,809 1899 Unspecified Organizations 0 Varis Development 85,569 1899 Unspecified Organizations 1 1,600 1,600 1899 Unspecified Organizations 1 2,641 1,600 1899 Unspecified Organizations 1 2,641 1,600 1899 Alasta Ar Makoral Guard 1 CommunityChrist 1,600 1899 Alasta Coundi in Economic Exaction 2,641 1,600 <td< td=""><td></td><td></td><td>-</td><td></td><td></td></td<>			-		
1989 Unspecified Organizations 0 Community/Christic 4,699 1989 Unspecified Organizations 0 Education 57,712 1989 Unspecified Organizations 0 Education 57,712 1989 Unspecified Organizations 0 Environment/Wildlife 6,855 1989 Unspecified Organizations 0 Health/Namas Barcice 23,866 1989 Unspecified Organizations 0 Health/Namas Barcice 32,866 1989 Unspecified Organizations 0 Health/Namas Barcice 32,866 1980 Unspecified Organizations 0 Yearih Development 45,649 1980 Unspecified Organizations 1 Health/Namas Barcice 11,160 1980 Ataba Coundi en Economic Education 1 Education 7,000 1989 Ataba Coundi en Economic Education 1 Education 7,000 1989 Ataba Coundi en Economic Education 1 Education 7,000 1989 Ataba Coundi en Economic Education 1			•		
1989 Unspecified Organizations 0 Education 52,425 1989 Unspecified Organizations 0 Education 12,258 1989 Unspecified Organizations 0 Environment/VMIGHte 12,258 1989 Unspecified Organizations 0 Headin/Variantians 23,001 1989 Unspecified Organizations 0 Headin/Variantians 23,001 1989 Unspecified Organizations 0 Headin/Variantians 24,303 1989 Unspecified Organizations 0 Yash Development 5,605 1989 Unspecified Organizations 1 6,605 1,600 1989 Alaka Coundi an Economic Education 1 Education 2,841 1989 Alaka Coundi an Economic Education 1 Education 2,800 1989 Alaka Coundi an Economic Education 1 Education 1,000 1989 Alaka Coundi an Economic Education 1 Education 2,000 1989 Alaka Coundi an Economic Education 1 1,000			-		
1980 Umportide Organizations 9 Education 97,712 1980 Umportide Organizations 0 Environmen/Wildlife 122,258 1980 Umportide Organizations 0 Environmen/Wildlife 122,258 1980 Umportide Organizations 0 HeatTriAtuman Services 50,065 1980 Umportide Organizations 0 HeatTriAtuman Services 50,065 1980 Umportide Organizations 0 Wash Charlann Services 11,050 1980 Alexa Arbitations 0 Wash Charlann Services 11,050 1980 Alasta Arbitations 1 Education 7,500 1980 Alasta Charlan Economic Education 1 Education 7,500 1980 Alasta Cound on Economic Education 1 Education 1,000 1980 Alasta Cound on Economic Education 1 Education 7,000 1980 Alasta Cound on Economic Education 1 Education 1,000 1980 Alasta Cound ne Economic Education 1 Educa		• •	-		
1989 Umspecifie Organizations 0 Environmen/Wildlife 122,584 1989 Umspecifie Organizations 0 HeatTriburnan Services 233,665 1989 Umspecifie Organizations 0 HeatTriburnan Services 50,685 1989 Umspecifie Organizations 0 RecraitSortistum Activities 11,150 1989 Umspecifie Organizations 0 Varian Development 85,583 1989 Umspecifie Organizations 0 Varian Development 85,583 1989 Umspecifie Organizations 1 HeatTriburnan Services 11,000 1989 Atabat Coundi en Economic Education 1 Education 2,001 1989 Atabat Coundi en Economic Education 1 Education 2,000 1989 Atabat Coundi en Economic Education 1 Education 1,000 1989 Atabat Coundi en Economic Education 1 Education 1,000 1989 Atabat Coundi en Economic Education 1 Education 1,000 1989 Atabat Coundi en Economic Ed			-		
1989 Umpolited Organizations 0 Environment/Writinite E.055 1989 Umpolited Organizations 0 Headth/Human Services 52,069 1989 Umpolited Organizations 0 Headth/Human Services 52,069 1989 Umpolited Organizations 0 Umpolited Organizations 11,150 1989 Umpolited Organizations 0 Youth Development 55,589 1989 Umpolited Organizations 0 Youth Development 5,668 1989 Umpolited Organizations 5,668 11,000 1,000 1989 Alasta Cannol in Economic Education 1 Education 2,811 1989 Alasta Cannol in Economic Education 1 Education 2,800 1989 Alasta Cannol in Economic Education 1 Education 2,800 1989 Alasta Cannol in Economic Education 1 Education 2,800 1989 Alasta Cannol in Economic Education 1,800 1,800 1989 Alasta Cannol in Economic Education 1,800 1,800					•
1989 Umposited Organizations 0 Heath/Human Services 231,001 1980 Umposited Organizations 0 Restativityman Services 50,065 1980 Umposited Organizations 0 Restativityman Services 54,065 1980 Umposited Organizations 0 Youth Development 55,565 1980 Umposited Organizations 0 Youth Development 5,563 1980 AMRES 1 Meath/Manna Services 11,000 1980 Alasta & Metoral Guard 1 Community/Chris 1,000 1989 Alasta & Cound en Econonic Eduction 1 Eduction 7,500 1989 Alasta Guardi en Econonic Eduction 1 Eduction 1,000 1989 Alasta Guardi en Econonic Eduction 1 Eduction 1,000 1989 Alasta Guardi en Econonic Eduction 1 Acado Menoic 1,000 1989 Alasta Guardi eduction en Econonic Eduction 1 2,000 1980 Alasta Alaber A			-		
1989 Umspecified Organizations 0 HeadPrivation Services 50,085 1989 Umspecified Organizations 0 Umspecified Organizations 11,150 1989 Umspecified Organizations 0 Youth Development 65,589 1989 Umspecified Organizations 0 Youth Development 5,698 1989 AffetS HeatDVMisman Services 11,000 1989 Alasta Ar Netional Guard 1 Community/CMrd 10,000 1989 Alasta Council on Economic Education 1 Education 2,081 1989 Alasta Council on Economic Education 1 Education 2,000 1989 Alasta Council on Economic Education 1 Education 2,000 1989 Alasta Second Community Concil 2,000 3,000 1,000 1989 Alasta Paced Officers Community 1,000 1,000 1,000 1989 Alasta Paced Officers Community 1,000 1,000 1,000 1980 Alasta Paced Officers Community 1,0000 1,000		• •			
1989 Unspecified Organizations 0 RecreationLasure Activities 11,150 1989 Unspecified Organizations 0 Yuth Development 55,68 1988 Unspecified Organizations 0 Yuth Development 55,68 1988 Atasta At National Guard 1 Meetry/Naturan Services 11,000 1988 Atasta Council on Economic Education 1 Education 7,500 1988 Atasta Council on Economic Education 1 Education 2,000 1988 Atasta Council on Economic Education 1 Education 2,000 1988 Atasta Council on Economic Education 1 Education 2,000 1988 Atasta Geography Bee 1 Education 1,000 1988 Atasta Geography Bee 1 Education 1,000 1988 Atasta Council and Education 1 2,500 1,000 1988 Atasta Education Conference 1 Conmuthy/CMc 1,000 1988 Atasta Mineting Chrice 2,500 1,000			-		
1989 Urspocified Organizations 0 Urspocified Organizations 43.430 1989 Urspocified Organizations 0 Yaufi Dewicipment 85.589 1989 Urspocified Organizations 0 Yaufi Dewicipment 5.689 1980 Atabata Council on Economic Education 1 Education 2.681 1980 Atabata Council on Economic Education 1 Education 7.500 1980 Atabata Council on Economic Education 1 Education 7.500 1980 Atabata Council on Economic Education 1 Education 7.500 1980 Atabata Redensition of Makes 1 Community/CMcc 3.000 1980 Atabata Static Redon Retwork 1 Atabata Static Redon Retwork 1.000 1980 Atabata Momen's Run 1 Recretor/Liters/Human Revices 10.000 1980 Atabata Women's Run 1 Recretor/Liters			-		
1985 Unspecified Organizations 0 Yach Development 65.69 1985 AFRES 1 HealthYhuma Services 11.000 1985 Alaska Ar Netional Guard 1 Editrikuma Services 11.000 1985 Alaska Cound in Economic Education 1 Education 2.681 1985 Alaska Cound in Economic Education 1 Education 7.500 1985 Alaska Cound in Economic Education 1 Education 7.500 1985 Alaska Georgraphy Be 1 CommunityChric 3.000 1985 Alaska Cauch Carder Conference 1 CommunityChric 10.000 1985 Alaska Science & Engineering Fair 1 Bectristion/Leisura Achtrites 30.000 1985 Alaska Wresting Ginkies 1 Recreation/Leisura Achtrites 30.000 1985 Alaska Wresting Ginkies 1 Recreation/Leisura Achtrites 30.000 1985 Alaska Wresting Ginkies 1 Recreation/Leisura Achtrites 30.000 1988 Alaska Wresting Ginkies			-		
1985Unspecified Organizations0Y Auth Development5,4081985Alaska Air National Guard1Community/Chric11,0001985Alaska Coundi en Economic Education1Education2,8811985Alaska Coundi en Economic Education1Education2,8811985Alaska Coundi en Economic Education1Education2,0011985Alaska Foderation of Natives1Community/Chric3,0001985Alaska Foderation of Natives1Education1,0001985Alaska Lung Association1Heath/Nama Services1,0001985Alaska Public Redo Natives1Arthological Services1,0001985Alaska Public Redo Natives1Arthological Services1,0001986Alaska Public Redo Natives1Arthological Services1,0001988Alaska Youth Leedering Fair1Education2,5001988Alaska Youth Leedering Fair1Recreation/Lesture Achittles30,0001988Alaska Youth Leedering Services1Youth Development5,0001988Alaska Youth Leedering Services1Notion1Education1989Alaska Cound1Youth Development1,0001988Alaska Youth Leedering Fair1Education1,0001988Caerol Fair Adata1Headth/Nama Services3,0001989Alaska Youth Leedering Fair1Coundition11980			-		
1889 Affects 1 Health/Human Services 11.000 1889 Alaska / Netional Guardion 1 Edwardion 1.000 1889 Alaska Coundi on Economic Edwardion 1 Edwardion 2.081 1899 Alaska Coundi on Economic Edwardion 1 Edwardion 7.500 1899 Alaska Geography Beck 1 Edwardion 3.000 1899 Alaska Geography Beck 1 CommunhyChric 3.000 1899 Alaska Geography Beck 1 CommunhyChric 1.000 1899 Alaska Geography Beck 1 CommunhyChric 1.000 1899 Alaska Pesco Officen Conference 1 CommunhyChric 1.000 1899 Alaska Wonsting Ginka fill Factorial Alaska Ministing Ginka fill 2.500 1899 Alaska Wonsting Ginka fill Factorial Alaska fill 3.000 1899 Alaska Wonsting Ginka fill S.000 1.880 Maska Yuasting Ginka fill 3.000 1899 Alaska Wonsting Ginka fill S.000 1.880 S.000			-	•	•
1989 Alasiz Ark Hellond Guard 1 Community/Christ 1,000 1989 Alasiz Cound en Escontre Extrastion 1 Extrastion 2,681 1989 Alasiz Cound en Escontre Extrastion 1 Extrastion 2,000 1989 Alasiz Federation of Methode 1 Community/Christ 3,000 1989 Alasiz Federation of Methode 1 Community/Christ 1,000 1989 Alasiz Largo Astronomic Extrastion 1 Community/Christ 1,000 1989 Alasiz Public Redit Network 1 Community/Christ 1,000 1989 Alasiz Public Redit Network 1 Community/Christ 1,000 1989 Alasiz Ministing Christ 2,200 2,500 2,500 1980 Alasiz Ministing Christ 1 RescationLifeture Activities 2,200 1980 <td></td> <td></td> <td>-</td> <td>•</td> <td></td>			-	•	
1989 Alaska Coundi en Esconnic Exbustion 1 Exbustion 2,861 1989 Alaska Coundi en Esconnic Exbustion 1 Exbustion 2,000 1989 Alaska Coundi en Esconnic Exbustion 1 Exbustion 3,000 1989 Alaska Coundi en Esconnic Exbustion 1 Community/Chric 3,000 1989 Alaska Coundi en Esconnic Exbustion 1 Education 1,000 1980 Alaska Public Radio Network 1 Community/Chric 1,000 1980 Alaska Public Radio Network 1 Community/Chric 1,000 1980 Alaska Public Radio Network 1 Education 2,800 1980 Alaska Public Radio Network 1 Education 2,800 1980 Alaska Wonen's Run 1 Recreation/Lesure Activities 30,000 1980 Alaska Youth Leedentig Seminars 1 Youth Development 5,000 1989 Alaska Youth Leedentig Seminars 1 Neethoritisties 1,000 1989 Caron Piev, Alaska Cound 1 Vouth Development 1,000 1989 Caron Piev, Al			-		
1989Alasto Cound on Esconario Education1Education7,5001989Alasto Federation of Mainves1Education2,0001989Alasto Federation of Mainves1Education1,0001989Alasto Enderstone Burlemance1Education1,0001989Alasto Enderstone Conference1Education1,0001989Alasto Enderstone Conference1Education1,0001989Alasto Enderstone Conference1Community/Chric1,0001980Alasta Dense Conference1Education2,1501980Alasta Dense Targeneering Fair1Education2,1501980Alasta Vinsting Chris1PeersationLeisure Activities2,1501980Alasta Vinsting Chris1,00012,00011980Alasta Vinsting Chris1PeersationLeisure Activities2,1701980Concelup Foundation1Education4,0001980Concelup Foundation1Education4,0001980Collegical Economics of Alasta1PeersationLeisure Activities2,0001980Food Bank of A			•	•	
1889 Alaska Coundi on Besnemic Education 1 Education 2,000 1899 Alaska Geography Bes 1 Education 3,000 1809 Alaska Geography Bes 1 Education 1,000 1809 Alaska Fuelo Ottom Conference 1 Community/Chric 1,000 1809 Alaska Fuelo Ottom Conference 1 Community/Chric 1,000 1809 Alaska Fuelo Relico Network 1 Ara/Cultura/Numanitius 10,000 1809 Alaska Fuelo Relico Network 1 Ara/Cultura/Numanitius 10,000 1809 Alaska Wonen's Bun 1 Recreation/Latoura Activities 30,000 1809 Alaska Youth Ledosruhy Seminars 1 Youth Development 5,000 1809 Alaska Youth Ledosruhy Seminars 1 Youth Development 5,000 1809 Alaska Youth Ledosruhy Seminars 1 Periodonation 6,000 1809 Alaska Youth Ledosruhy Seminars 1 Periodonation 6,000 1809 Alaska Stotal Legues 1 Recreasion/Latoura Activities 31,700 1809 Camp Fre. Alaska Counci 1 Subcotanion 4,000 1809 Camp Fre. Alaska Counci 1 Betracontanion			-		
1889 Alaska Federation of Network 1 Community/Chric 3,000 1889 Alaska Evence Officerna Conference 1 Health?humant Services 1,000 1889 Alaska Place Officerna Conference 1 Community/Chric 1,000 1889 Alaska Place Officerna Conference 1 Community/Chric 1,000 1889 Alaska Tables Reich Network 1 Araka/Christer Activities 2,500 1889 Alaska Wresting Clinica 1 Recreation/Lasure Activities 30,000 1889 Alaska Wresting Services 1 S,000 1899 Alaska Wresting Services 1 2,500 1889 Alaska Wresting Services 1 Recreation/Lasure Activities 12,500 1889 Alaska Wresting Services 1 Recreation/Lasure Activities 1,000 1889 Alaska Teact Office General Contrictors of Alaska/Max Waste Cont. 1 Health?human Services 21,700 1889 Alaska Teact Softword Alaska 1 Development 1,000 1889 Conse-Up Free Youth 1 Development 1,000 1889 Conse-Up Free Youth </td <td></td> <td></td> <td>•</td> <td></td> <td></td>			•		
1989 Alasta Larg Association 1 Education 1,000 1989 Alasta Larg Association 1 HestTV/Human Eavlote 1,000 1989 Alasta Public Reado Network 1 Community/Chrk 1,000 1989 Alasta Rubic Reado Network 1 AntaCubrurs/Human Ities 10,000 1989 Alasta Robine & Engineering Fair 1 Education 2,500 1989 Alasta Vortents Run 1 Recreation/Leisure Activities 30,000 1989 Alasta Youth Leedenzing Seminars 1 Youth Development 5,000 1989 Alasta Youth Leedenzing Seminars 1 Youth Development 1,000 1989 Alasta Round Alasta Youth Leedenzing Seminars 1 Youth Development 1,000 1989 Alasta Round Alasta Round Alasta Round 8,000 1989 Education 8,000 1989 Easter Seel Society of Alasta 1 HeestVhaman Services 1,000 1989 Easter Seel Society of Alasta 1 HeestVhaman Services <td< td=""><td></td><td></td><td></td><td></td><td></td></td<>					
1985 Alasta Ing Association 1 Health/Human Barvices 1,000 1985 Alasta Peace Officers Conference 1 Community/Chric 1,000 1985 Alasta Dick Pado Network 1 Arta/Cubrus/Humanities 10,000 1985 Alasta Dick Pado Network 1 Arta/Cubrus/Humanities 10,000 1985 Alasta Wresting Cinics 1 Beducation 2,500 1985 Alasta Wresting Cinics 1 Recreation/Leisure Activities 12,500 1985 Alasta Vent Leedership Services 5,000 1989 Alasta Vent Leedership Services 5,000 1989 Alasta Vent Leedership Services 1 Health/Human Services 5,000 1989 Alasta Vent Leedership Services 1 Health/Human Services 1,000 1989 Alasta Vent Leedership Services 1,000 1089 Easter Seel Society of Alasta 1 Health/Human Services 1,000 1989 Conse-Up Foundation Health/Human Services 35,000 1089 Easter Seel Society of Alasta 1 Health/Human Services 35,000 1989 Eoolgical Economics of Alasta			•	· · · · · · · · · · · · · · · · · · ·	
1989Alasta Pasc Officers Conference1Community/Chris1,0001989Alasta Public Redo Network1Ara/Cultura/Humanities10,0001989Alasta Science & Engineering Fair1Education2,3001989Alasta Women's Pun1Recreation/Lesure Activities30,0001989Alasta Youth Leadorship Seminans1Recreation/Lesure Activities32,5001989Alasta Youth Leadorship Seminans1Youth Development5,0001989Alasta Youth Leadorship Seminans1Youth Development5,0001989Alasta Youth Leadorship Seminans1Youth Development5,0001989Alasta Kaka Council1Environment/Wildfite1,0001989Camp Faw, Alasta Council1Youth Development1,0001989Camp Faw, Alasta Council1Health/Human Services1,0001989Came Faw, Alasta Council1Health/Human Services1,0001989Cabe-Up Foundation1Education6,0001989Food Bank of Alasta1Health/Human Services15,0001989Food Bank of Alasta1Health/Human Services35,0001989Food Bank of Alasta1Health/Human Services35,0001989Food Bank of Alasta1Health/Human Services35,0001989Food Bank of Alasta1Health/Human Services35,0001989Food Bank of Alasta1Health/Human Services35,			-		
1989Aasta Public Regio Network1Arac/Culture/Humanities10,0001989Aasta Science & Engineering Fair1Education2,5001989Aasta Wresting Carics1Recreation/Lesure Activities30,0001989Aasta Wresting Carics1Recreation/Lesure Activities12,5001989Aasta Vrotti Leedorably Seminans1Youth Development5,0001989Aastar for a Drug Free Youth1Heathy/Lunan Services5,0001989Aastar Soring Basketbal Leegue1Recreation/Lesure Activities21,7001989De Exploration Spring Basketbal Leegue1Recreation/Lesure Activities21,7001989Camp Free Aasta Council1Education6,0001989Easter Seel Sochy of Aasta1Heathy/Lunan Services35,0001989Easter Seel Sochy of Aasta1Heathy/Lunan Services35,0001989Ecological Economics of Aasta1Heathy/Lunan Services35,0001989Food Bank of Aasta1Heathy/Lunan Services35,0001989Ecological Economics of Aasta1Community/Civic2,5001989Iberacy Council of Aasta1Education4,0001989Leegue of Worm Votors1Education1,5001989Leegue of Worm Votors1Education1,5001989MattrooutieAasta Aasta1Heathy/Lunan Services15,0001989MattrooutieAasta1<			-		
1980Aaska Science & Engineering Fair1Education2,5001989Alaska Women's Pun1Recreation/Leisure Activities30,0001989Alaska Youth Ledorship Seminans1Recreation/Leisure Activities12,5001989Alaska Youth Ledorship Seminans1Youth Development5,0001989Alaska Youth Ledorship Seminans1Youth Development5,0001989Alascater for a Dug Free Youth1HeathY-Human Servicee5,0001989Associated General Contractors of Alaska/Haz Waste Conf.1Environment/Wildfille1,0001989Develop Few, Alaska Council1Youth Development1,0001989Close-Up Foundation1Education6,0001989Easter Seed Sockey of Alaska1HeathY-Human Servicee1,0001989Eostopical Economics of Alaska1HeathY-Human Servicee15,0001989Food Bank of Alaska1HeathY-Human Servicee15,0001989Food Bank of Alaska1HeathY-Human Servicee15,0001989Leegue of Women Votars1Community/Civic2,5001989Leegue of Women Votars1Education4,0001989Leegue of Women Votars1Education4,0001989Leegue of Women Votars1Education4,0001989Leegue of Women Votars1Education2,0001989Mature Zonsovancy of Alaska1Education2,000<	+		-		• • • •
1980Abaka Women's Run1Recreation/Leisure Activities90,0001989Abaka Wresting Chrice12,5001989Abaka Wresting Chrice12,5001989Abakar Sort Drug Free Youth1Methylkuman Services5,0001989Abakar Sort Drug Free Youth1Methylkuman Services5,0001989Abakar Sort Drug Free Youth1Methylkuman Services5,0001989Abacotel General Contractors of Abasta/Haz Waste Cont.1Environmen/Wildfith1,0001989Deschort Contractors of Abasta/Haz Waste Cont.1Environmen/Wildfith1,0001989Concel Basterial League1Recreation/Leisure Activities21,7001989Concel Economics of Abasta1Education6,0001989Ecological Economics of Abasta1Environmen/Wildfith5,0001989Food Bank of Abasta1Methylkuman Services35,0001989Food Bank of Abasta1Methylkuman Services1,0001989Ecological Economics of Abasta1Community/Chric2,5001989Iberacy Council of Abasta1Community/Chric2,5001989Iberacy Council of Abasta1Education1,8001989Langue of Women Yoters1Education1,8001989Mattop Societis Society1Heativitaman Services15,0001989Mattop Society of Abasta1Education120,0001989Mattop Society of Abast			•		
1983Alaska Wresting Clinics1Recreation/Lesure Activities12,5001989Alaska Youth Leadership Seminars1Youth Development5,0001989Alaska For a Durg Free Youth1Health/Human Services5,0001989Associated General Contracton of Alaska/Haz Waste Conf.1Environment/Wildfile1,0001989BF Egionation Spring Baskebal Leegue1Recreation/Lesure Activities21,7001989Cose-Up Foundation1Education6,0001989Cose-Up Foundation1Education6,0001989Estate Seel Society of Alaska1Heath/Human Services10,0001989Estate Seel Society of Alaska1Heath/Human Services35,0001989Food Bank of Alaska1Heath/Human Services15,0001989Food Bank of Alaska1Recreation/Lesure Activities5,0001989Idata Trail Committee1Community/Chric2,8001989Leegue of Women Votars1Education4,6001989Leegue of Votaritee Awards1Heath/Human Services15,0001989Leegue of Votarite1Education4,6001989Leegue of Votarite1Education1,5001989Leegue of Votarite1Education1,5001989Leegue of Votarite1Education1,5001989Leegue of Votarite1Education1,5001989Mattocunte1<			-		
1989Alasta Youth Leadership Seminans1Youth Development5,0001989Aastare for a Drug Free Youth1Meeth/Haman Servicee5,0001989Associated General Contractors of Alaska/Haz Waste Conf.1Environment/Wildfille1,0001989BF Exploration Spring Basketbal Leegue1RecreationLesure Activities21,7001989Cone-Up Foundation1Education6,0001989Cose-Up Foundation1Education6,0001989Ecological Economics of Alaska1Heelth/Haman Servicee1,0001989Ecological Economics of Alaska1Heelth/Haman Servicee35,0001989Ecological Economics of Alaska1Heelth/Haman Servicee35,0001989Ecological Economics of Alaska1Heelth/Haman Servicee35,0001989Ecological Economics of Alaska1Heelth/Haman Servicee35,0001989Governor's Voluther Awards1Community/Civic2,5001989Iditarod Trail Commithe1BecraetonLeisure Activities5,0001989Leegue of Wonen Votars1Education4,0001989Mathcounts1Education4,0001989Mathcounts1Education120,0001989Mathcounts1Education120,0001989Mathcounts1Education25,0001989Mathcounts1Association Love Run11989Mathcounts <td< td=""><td></td><td></td><td></td><td></td><td></td></td<>					
1989Alastare for a Drug Frée Youth1Heatth/Human Services5,0001989Associated General Contractors of Alaska/Haz Waste Corf.1Environment/Wildiffe1,0001989BP Egionation Spring Basketball Leegue1Recration/Leisue Activities21,17001989Camp Rev, Alaska Council1Youth Development1,0001989Camp Rev, Alaska Council1Education6,0001989Camp Rev, Alaska Council1Education6,0001989Easter Seel Society of Alaska1Heathr/Human Services1,0001989Ecological Economics of Alaska1Heathr/Human Services35,0001989Food Bank of Alaska1Heathr/Human Services15,0001989Food Bank of Alaska1Community/Chric1,0001989Ecological Economics volumes1Community/Chric1,0001989Food Bank of Alaska1Community/Chric1,0001989Ideauxof Tami Commites1Community/Chric2,5001989Leegue of Women Yotars1Education4,5001989Leegue of Women Yotars1Education120,0001989MatthcounteAlaska1Environment/Wildiffe210,0001989MatthcounteAlaska1Environment/Wildiffe210,0001989MatthcounteAlaska1Environment/Wildiffe210,0001989MatthcounteAlaska1Arts/Cutture/Human T					
1989Associated General Contractors of Alasska/Haz Waste Conf.1Environment/Wildfile1,0001989BP Exploration Spring Basketball Leegue1Recreation/Leisure Activities21,7001989Core Pre, Alaska Council1Youth Development1,0001989Cone-Up Foundation1Education6,0001989Easter Seel Society of Alaska1Health/Human Servicee1,0001989Ecological Economics of Alaska1Health/Human Servicee35,0001989Food Bank of Alaska1Health/Human Servicee35,0001989Food Bank of Alaska1Health/Human Servicee15,0001989Food Bank of Alaska1Community/Chris1,0001989Food Bank of Alaska1Community/Chris1,0001989Idtarod Trail Commites1Community/Chris2,5001989Leegue of Women Voters1Education4,0001989Leegue of Women Voters1Education1,50001989Mattiple Sciencels Society1Health/Human Servicee8,0001989Mutiple Sciencels Society1Health/Human Servicee120,0001989Mattiple Sciencels Society1Education120,0001989Mattiple Sciencels Society1Health/Human Servicee2,0001989Mattiple Sciencels Society1Health/Human Servicee2,0001989Mattiple Sciencels Society1Education120,000 <td></td> <td></td> <td></td> <td></td> <td></td>					
1989BP Exploration Spring Basketball Leegue1Recreation/Leisure Activities21,7001989Camp Fre, Alaska Cound1Youth Development1,0001985Close-Up Foundation1Education6,0001985Easter Seal Society of Alaska1Healt/Yituman Services1,0001989Ecological Economics of Alaska1Healt/Yituman Services35,0001989Food Bank of Alaska1Healt/Yituman Services35,0001989Food Bank of Alaska1Healt/Yituman Services15,0001989Governor's Volunteer Avards1Community/Civic1,0001989Istand Trail Committee1Recreation/Leisure Activities5,0001989Leegue of Wornen Votars1Community/Civic2,5001989Leegue of Wornen Votars1Education4,6001989Mattrice Desorvancy of Alaska1Environment/Wildite210,0001989Mattrice Society1Healt/Yituman Services120,0001989Mattrice Society / Alaska1Environment/Wildite210,0001989Meture Conservancy of Alaska1Environment/Wildite2,0001989Service Olympics1Adaction2,0001989Service Olympics1Adaction2,0001989Service Olympics1Adaction2,0001989Service OlympicsAlaska1Adaction2,0001989Service Olympics <td>-</td> <td></td> <td>-</td> <td></td> <td>•</td>	-		-		•
1989Camp Pire, Alasta Council1Youth Development1,0001989Case-Up Foundation1Education6,0001989Easter Seel Society of Alasta1Health/Human Services1,0001989Food Bank of Alasta1Health/Human Services35,0001989Food Bank of Alasta1Health/Human Services15,0001989Food Bank of Alasta1Health/Human Services16,0001989Food Bank of Alasta1Health/Human Services15,0001989Governor's Volutier Avards1Community/Civic1,0001989Idato Trail Committee1Recreation/Leleure Activities5,0001989Lesgue of Women Votars1Community/Civic2,5001989Lesgue of Women Votars1Education1,5001989Lesgue of Women Votars1Education1,5001989MattourteSociation Love Pun1Health/Human Services15,0001989Mattourte Conservancy of Alasta1Environment/Wildiffe210,0001989Mattourte Conservancy of Alasta1Environment/Wildiffe210,0001989Service (Newspaper)1Health/Human Services25,0001989Service (Newspaper)1Acts/Uniters/Leurer Activities2,0001989Service (Newspaper)1Recreation/Leiture Activities2,0001989Service (Newspaper)1Recreation/Leiture Activities2,000 <td></td> <td></td> <td>1</td> <td></td> <td>• • • •</td>			1		• • • •
1989Close-Up Foundation1Education6,0001989Easter Seel Society of Alaska1Heakth/Human Services1,0001989Ecological Economics of Alaska1Heakth/Human Services35,0001989Food Bank of Alaska1Heakth/Human Services35,0001989Food Bank of Alaska1Heakth/Human Services15,0001989Governo's Volunteer Awards1Community/Chric1,0001989Idtarod Tmail Committee1Recreation/Leisure Activities5,0001989Laegue of Women Votars1Community/Chric2,5001989Laegue of Women Votars1Education4,6001989Matthounte1Education4,6001989Matthounte1Heakth/Human Services8,0001989Matthounte1Heakth/Human Services15,0001989Matthounte1Heakth/Human Services15,0001989Matthounte1Heakth/Human Services210,0001989Matthounte1Heakth/Human Services25,0001989Neture Conservancy of Alaska1Heakth/Human Services25,0001989Senior Olympics1Recreation/Leisure Activities2,0001989Senior Olympics - Alaska1Recreation/Leisure Activities2,0001989Senior Voice (Newspaper)1Actr/Culture/Humanities2,0001989Senior Voice (Newspaper)1Actr/Culture		• • • •	1		
1989Eastar Seel Society of Alaska1Health/Human Services1,0001989Ecological Economics of Alaska1Environment/Wildfild8,0001989Food Bank of Alaska1Health/Human Services35,0001989Food Bank of Alaska1Mealth/Human Services15,0001989Governor's Volunteer Avands1Community/Civic1,0001989Idention Tail Committee1Recreation/Leisure Activities5,0001989Laegue of Women Yotars1Education4,0001989Laegue of Women Yotars1Education1,5001989Laegue of Women Yotars1Education1,5001989Laegue of Women Yotars1Education1,5001989Matthournis1Education1,5001989Matthournis1Education1,5001989Muscular Dystrophy Association Love Run1Health/Human Services15,0001989Neture Conservancy of Alaska1Environment/Wildfile210,0001989Neture Conservancy of Alaska1Environment/Wildfile220,0001989Seloid Olympics1Recreation/Leisure Activities2,0001989Seloid Olympics1Artar/Culture/Humanities2,0001989Seloid OlympicsAlaska1Artar/Culture/Humanities3,0001989University of Alaska - Adhietio Conference1Health/Humanities2,0001989Univ			1	•	
1989Ecological Economics of Alaska1Environment/Wildfiffa5,0001989Food Bank of Alaska1Healt/Human Services35,0001989Food Bank of Alaska1Healt/Human Services15,0001989Governor's Volunteer Awards1Community/Civic1,0001989Idtarod Trail Committee1Recreation/Leleure Activities5,0001989Leegue of Women Votars1Community/Civic2,5001989Leegue of Women Votars1Education4,0001989Leegue of Women Votars1Education4,0001989Mathcounte1Education1,5001989Mathcounte1Education1,5001989Multiple Sclerosta Society1Healt/Human Services16,0001989Nature Conservancy of Alaska1Environment/Wildfife210,0001989Nature Conservancy of Alaska1Environment/Wildfife210,0001989Senior Olympics1Arts/Culture/Human Services25,0001989Senior Olympics1Arts/Culture/Human Services25,0001989Senior Olympics1Recreation/Leleure Activities2,0001989Senior Olympics1Arts/Culture/Humanities2,0001989University of Alaska - Addiction Conference1Healt/Humanities2,0001989University of Alaska - Addiction Conference1Healt/Humanities3,0001989Univer		•	1		
1989Food Bank of Alaska1Nealth/Human Services35,0001989Food Bank of Alaska1Health/Human Services15,0001989Governor's Volunteer Awards1Community/Chris1,0001989Iditarod Trail Committee1Recreation/Leleure Activities5,0001989Liseque of Women Voters1Community/Chris2,5001989Liseque of Women Voters1Education4,0001989Literacy Council of Alaska1Education1,5001989Matthocunts1Education1,5001989Matthocunts1Education15,0001989Muscular Dystrophy Association Love Run1Health/Human Services8,0001989Muscular Dystrophy Association Love Run1Education120,0001989Nature Conservancy of Alaska1Environment/WildRife210,0001989Senior Olympics1Recreation/Leleure Activities2,0001989Senior Olympics1Arts/Cultura/Humanities2,0001989Senior Voice (Newspaper)1Arts/Cultura/Humanities20,0001989University of Alaska - Athletic Foundation1Education2,5001989University of Alaska - Athletic Foundation1Education2,5001989University of Alaska Foundation - Native Arts Festival1Arts/Cultura/Humanities5,0001989University of Alaska Foundation - Native Arts Festival1			1	Environment/Wildlife	
1989Food Bank of Alaska1Heaktiv/Human Services15,0001989Governor's Volunteer Awards1Community/Civic1,0001989Iditarod Trail Committee1Recreation/Leleure Activities5,0001989Leleracy Council of Alaska1Education4,0001989Liberacy Council of Alaska1Education4,0001989Mattheounts1Education1,5001989Mattheounts1Education1,5001989Mattheounts1Heaktiv/Human Services8,0001989Mattheounts1Heaktiv/Human Services15,0001989Mattheounts1Heaktiv/Human Services210,0001989Neture Conservancy of Alaska1Environment/WildRife210,0001989Neture Conservancy of Alaska1Recreation/Leleurs Activities2,0001989Senior Olympics1Recreation/Leleurs Activities2,0001989Senior Olympics - Alaska1Recreation/Leleurs Activities2,0001989University of Alaska - Addiction Conference1Health/Human Services15,0001989University of Alaska Foundation - Netive Arts Festiv			1	Health/Human Services	
1989Iditand Trail Committee1Recreation/Leleure Activities5,0001989Lesgue of Women Voters1Community/Civic2,5001989Literacy Council of Alaska1Education4,0001989Mathcounts1Education1,5001989Multiple Scienosis Society1Health/Human Services8,0001989Muscular Dystrophy Association Love Pan1Health/Human Services15,0001989Nature Conservancy of Alaska1Environment/Wilditte210,0001989Neture Conservancy of Alaska1Environment/Wilditte220,0001989Selvation Army1Health/Human Services25,0001989Senior Olympics1Recreation/Leleure Activities2,0001989Senior Voice (Newspaper)1Arts/Culture/Humanities2,0001989University of Alaska - Addiction Conference1Health/Human Services15,0001989University of Alaska - Addiction Conference1Health/Human Services15,0001989University of Alaska - Addiction Conference1Health/Human Services15,0001989University of Alaska - Addiction Conference1Health/Humanities5,0001989University of Alaska Condiation - Native Arts Festival1Arts/Culture/Humanities5,0001989University of Alaska Condiation - Native Arts Festival1Community/Civic40,0001989University of Alaska Condiation - Native Arts Fes	1989	Food Bank of Alaska	1	Hesit/Human Services	15,000
1889Lesgue of Women Votars1Community/Civic2,5001989Liberacy Council of Alaska1Education4,0001969Mathcounts1Education1,5001989Muttple Scierosis Society1Health/Human Services8,0001989Muscular Dystrophy Association Love Run1Health/Human Services15,0001989Nature Conservancy of Alaska1Environment/Wildite210,0001989Nature Conservancy of Alaska1Environment/Wildite220,0001989Servico Olympics1Health/Human Services22,0001989Servico Olympics1Arts/Cultura/Humanities2,0001989Servico Volce (Newspaper)1Arts/Cultura/Humanities2,0001989University of Alaska - Addiction Conference1Health/Human Services15,0001989University of Alaska - Addiction Conference1Health/Humanities2,0001989University of Alaska - Addiction Conference1Health/Humanities5,0001989University of Alaska - Addiction - Native Arts Festival1Arts/Cultura/Humanities5,0001989University of Alaska Crait Arts Festival1Community/Civic40,0001989University of Alaska Crait Arts Festival1Community/Civic40,0001989University of Alaska Crait Arts Alaska1Arts/Cultura/Humanities5,0001989University of Alaska Crait Arts Alaska1Community/Civic	1989	Governor's Volunteer Awards	1		1,000
1889Literacy Council of Alaska1Education4,0001989Mathcounts1Education1,5001989Multiple Scierosis Society1Health/Human Services8,0001989Muscular Dystrophy Association Love Run1Health/Human Services15,0001989Muscular Dystrophy Association Love Run1Health/Human Services15,0001989Nature Conservancy of Alaska1Environment/Wildilfe210,0001989Sehior Olympics Scholarship Program1Education120,0001989Senior Olympics1Recreation/Leisure Activities2,0001989Senior Voice (Newspaper)1Arts/Cultura/Humanities2,0001989Special Olympics - Alaska1Recreation/Leisure Activities20,0001989University of Alaska - Addiction Conference1Health/Human Services15,0001989University of Alaska - Addiction Conference1Health/Human Services15,0001989University of Alaska - Addiction Conference1Health/Human Services15,0001989University of Alaska - Addiction Conference1Education2,5001989University of Alaska - Addiction - Netive Arts Festival1Arts/Culture/Humanities5,0001989University of Alaska Condition - Netive Arts Festival1Community/Chric40,0001989University of Alaska Conditions1University of Alaska Condition - Netive Arts Festival1Arts/Culture	1989	Iditarod Trail Committee	1	Recreation/Leleure Activities	5,000
1000 1000 1000Mathcounts1Education1,5001000 10001000 10001000 10001Health/Human Services8,0001000 10001000 10001000 10001Health/Human Services15,0001000 10001000 10001000 10001Education120,0001000 10001000 10001Education120,0001000 10001000 10001Health/Human Services25,0001000 10001000 10001Health/Human Services25,0001000 1000Senior Obympics1Health/Human Ities2,0001000 	1989	Leegue of Women Voters		Community/Civic	2,500
1989Multiple Scierosis Society1Health/Human Services8,0001989Muscular Dystrophy Association Love Run1Health/Human Services15,0001989Nature Conservancy of Alasta1Environment/Wildite210,0001989Principal's Scholarship Program1Education120,0001989Salvation Army1Health/Human Services25,0001989Senior Olympics1Ascreation/Leisure Activities2,0001989Senior Voice (Newspaper)1Arts/Cultura/Humanities2,0001989Senior Voice (Newspaper)1Health/Human Services2,0001989Senior Voice (Newspaper)1Arts/Cultura/Humanities2,0001989University of Alaska - Addiction Conference1Health/Human Services15,0001989University of Alaska - Addiction Conference1Health/Human Services15,0001989University of Alaska - Addiction Conference1Health/Human Services5,0001989University of Alaska - Addiction - Native Arts Festival1Arts/Culture/Humanities5,0001989University of Alaska Crait History1Education6,0001989University of Alaska Crait History1Community/Civic40,0001989Unspecified Organizations1Unspecified Type40,0001989Very Special Arts Alasta1Arts/Culture/Humanities5,0001989Very Special Arts Alasta1Arts/Culture/H	1989	Literacy Council of Alaska	1 1	Education	4,000
1969Muscular Dystrophy Association Love Pun1Health/Human Servicee15,0001969Neture Conservancy of Alaska1Environment/WildRife210,0001969Principals' Scholarship Program1Education120,0001989Selvation Army1Health/Human Services25,0001989Senior Olympics1Health/Human Services25,0001989Senior Olympics1Arts/Cultura/Humanities2,0001989Senior Voice (Newspaper)1Arts/Cultura/Humanities2,0001989Special Olympics - Alaska1Recreation/Leisure Activities20,0001989University of Alaska - Addiction Conference1Health/Human Services15,0001989University of Alaska - Addiction - Native Arts Festival1Arts/Cultura/Humanities2,0001989University of Alaska - Condation - Native Arts Festival1Arts/Cultura/Humanities5,0001989University of Alaska Condation - Native Arts Festival1Community/Chric40,0001989University of Alaska Condations1Unspecified Organizations40,0001989Unspecified Organizations1Arts/Cultura/Humanities5,0001989Very Special Arts Alaska1Arts/Cultura/Humanities5,0001989Very Special Arts Alaska1Arts/Cultura/Humanities2,0001989Very Special Arts Alaska1Arts/Cultura/Humanities2,0001989Very Special Arts Alaska <td>1969</td> <td>Mathcounts</td> <td>-</td> <td>Education</td> <td>1,500</td>	1969	Mathcounts	-	Education	1,500
1989Nature Conservancy of Alasta1Environment/Wilditte210,0001989Principals' Scholarship Program1Education120,0001989Salvation Army1Health/Human Services25,0001989Senior Olympics1Recreation/Leisure Activities2,0001989Senior Voice (Newspaper)1Arts/Cultura/Humanities2,0001989Special Olympics - Alaska1Recreation/Leisure Activities20,0001989University of Alaska - Addiction Conference1Health/Human Services15,0001989University of Alaska - Adhietic Foundation1Education2,5001989University of Alaska - Adhietic Foundation1Education2,5001989University of Alaska - Athietic Foundation1Education6,0001989University of Alaska Crief History1Education6,0001989University of Alaska Crief History1Community/Chric40,0001989Unspecified Organizations1Unspecified Type40,0001989Unspecified Organizations1Arts/Cultura/Humanities5,0001989Very Special Arts Alaska1Arts/Cultura/Humanities2,000		• •			
1965Principal's Scholarship Program1Education120,0001989Salvation Army1Health/Human Services25,0001989Senior Olympics1Recreation/Leisure Activities2,0001989Senior Voice (Newspaper)1Arts/Culture/Humanities2,0001989Special Olympics - Alaska1Recreation/Leisure Activities2,0001989University of Alaska - Addiction Conference1Health/Human Services15,0001989University of Alaska - Addiction Conference1Health/Human Services15,0001989University of Alaska - Addiction Conference1Health/Human Services5,0001989University of Alaska - Addiction Conference1Arta/Culture/Humanities5,0001989University of Alaska - Addiction - Native Arts Festival1Arta/Culture/Humanities5,0001989University of Alaska Conel History1Education6,0001989Unspecified Organizations1Unspecified Type40,0001989Unspecified Organizations1Arta/Culture/Humanities5,0001989Very Special Arts Alaska1Arta/Culture/Humanities5,0001989Very Special Arts Alaska1Arta/Culture/Humanities2,000					
1989Salvation Army1Health/Human Services25,0001989Senior Olympics1Recreation/Leisure Activities2,0001989Senior Voice (Newspaper)1Arts/Cultura/Humanities2,0001989Special Olympics - Alaska1Recreation/Leisure Activities20,0001989University of Alaska - Addiction Conference1Health/Humanities20,0001989University of Alaska - Addiction Conference1Health/Human Services15,0001989University of Alaska - Addiction - Native Arts Festival1Education2,5001989University of Alaska Crait History1Education8,0001989University of Alaska Crait History1Education40,0001989Unspecified Organizations1Unspecified Type40,0001989Very Special Arts Alaska1Arts/Cultura/Humanities5,0001989Very Special Arts Alaska1Arts/Cultura/Humanities20,000			•		
1989Senior Olympics1Recreation/Leisure Activities2,0001989Senior Voice (Newspaper)1Arts/Cultura/Humanities2,0001989Special Olympics - Alaska1Recreation/Leisure Activities20,0001989University of Alaska - Addiction Conference1Health/Humanities20,0001989University of Alaska - Addiction Conference1Health/Human Services15,0001989University of Alaska - Addiction - Native Arts Festival1Arts/Cultura/Humanities5,0001989University of Alaska Foundation - Native Arts Festival1Arts/Cultura/Humanities5,0001989University of Alaska Coral History1Education8,0001989Unspecified Organizations1Community/Chric40,0001989Unspecified Organizations1Arts/Cultura/Humanities5,0001989Very Special Arts Alaska1Arts/Cultura/Humanities2,0001989Very Special Arts Alaska1Arts/Cultura/Humanities2,000			•		
1989 Senior Voice (Newspaper) 1 Arts/Cultura/Humanities 2,000 1989 Special Olympics - Alaska 1 Recreation/Leisure Activities 20,000 1989 University of Alaska - Addiction Conference 1 Health/Humanities 20,000 1989 University of Alaska - Addiction Conference 1 Health/Humanities 2,500 1989 University of Alaska - Addiction - Native Arts Festival 1 Education 2,500 1989 University of Alaska Condition - Native Arts Festival 1 Arts/Culture/Humanities 5,000 1989 University of Alaska Condition - Native Arts Festival 1 Education 6,000 1989 University of Alaska Conditions 1 Community/Civic 40,000 1989 Unspecified Organizations 1 Unspecified Type 40,000 1989 Very Special Arts Alaska 1 Arts/Culture/Humanities 5,000 1989 Very Special Arts Alaska 1 Arts/Culture/Humanities 2,000		•	-		• • • •
1989 Special Olympics - Alaska 1 Recreation/Leleure Activities 20,000 1989 University of Alaska - Addiction Conference 1 Health/Human Services 15,000 1989 University of Alaska - Athletic Foundation 1 Education 2,500 1989 University of Alaska - Athletic Foundation 1 Education 2,500 1989 University of Alaska Condition - Native Arts Festival 1 Arta/Culture/Humanities 5,000 1989 University of Alaska Condition - Native Arts Festival 1 Education 6,000 1989 University of Alaska Conditions 1 Education 40,000 1989 Unspecified Organizations 1 Unspecified Type 40,000 1989 Very Special Arts Alaska 1 Arts/Culture/Humanities 5,000 1989 Very Special Arts Alaska 1 Arts/Culture/Humanities 2,000			-		
1969 University of Alaska - Addiction Conference 1 Health/Human Services 15,000 1969 University of Alaska - Athletic Foundation 1 Education 2,500 1989 University of Alaska Foundation - Native Arts Festival 1 Arts/Culture/Humanities 5,000 1989 University of Alaska Oral History 1 Education 6,000 1989 University of Alaska Oral History 1 Education 6,000 1989 Unspecified Organizations 1 Community/Civic 40,000 1989 Unspecified Organizations 1 Unspecified Type 40,000 1989 Very Special Arts Alaska 1 Arts/Culture/Humanities 5,000 1989 Very Special Arts Alaska 1 Arts/Culture/Humanities 2,000			•		
1969University of Ataska - Athletic Foundation1Education2,5001989University of Ataska Foundation - Native Arts Festival1Arts/Culture/Humanities5,0001989University of Ataska Orel History1Education6,0001989Unspecified Organizations1Community/Civic40,0001989Unspecified Organizations1Unspecified Type40,0001989Very Special Arts Ataska1Arts/Culture/Humanities5,0001989Very Special Arts Ataska1Arts/Culture/Humanities2,000					
1989 University of Alaska Foundation - Native Arts Festival 1 Arts/Culture/Humanities 5,000 1989 University of Alaska Oral History 1 Education 6,000 1989 Unspecified Organizations 1 Community/Civic 40,000 1989 Unspecified Organizations 1 Unspecified Type 40,000 1989 Very Special Arts Alaska 1 Arts/Culture/Humanities 5,000 1989 Very Special Arts Alaska 1 Arts/Culture/Humanities 2,000			-		-
1989 University of Alaska Onel History 1 Education 8,000 1989 Unspecified Organizations 1 Community/Civic 40,000 1989 Unspecified Organizations 1 Unspecified Type 40,000 1989 Very Special Arts Alaska 1 Arts/Cutture/Humanities 5,000 1989 Very Special Arts Alaska 1 Arts/Cutture/Humanities 2,000			-		
1989 Unspecified Organizations 1 Community/Civic 40,000 1989 Unspecified Organizations 1 Unspecified Type 40,000 1989 Very Special Arts Alaska 1 Arts/Cutture/Humanities 5,000 1989 Very Special Arts Alaska 1 Arts/Cutture/Humanities 2,000			-		
1989Unspecified Organizations1Unspecified Type40,0001989Very Special Arts Alaska1Arts/Culture/Humanities5,0001989Very Special Arts Alaska1Arts/Culture/Humanities2,000			•		
1989 Very Special Arts Alaska 1 Arts/Cutture/Humanities 5,000 1989 Very Special Arts Alaska 1 Arts/Cutture/Humanities 2,000			-		
1989 Very Special Arts Alaska 1 Arts/Culture/Humanities 2,000			-		
			-		
1959 Women in Cress and Coursesing Assistance-Hural Outreach 1 Health/Human Services 5,000					
	1989	women in Crisis and Counselling Assistance-Rural Outreach	1	HEERINHUMEN Services	5,000

Yeer	Organization/Name	Region	Organization/Type	Amount
1989	Alaska Center for the Performing Arts	2	Arts/Cuiture/Humanities	112,000
1989	Alaska Center for the Performing Arts	2	Arts/Culture/Humanities	40,000
1989	Alaska Centar for the Performing Arts	2	Arts/Culture/Humanities	50,000
1989 1989	Alaska Childran's Services Alaska Dence Company	2 2	HealtvHuman Services Arts/Culture/Humanities	8,000 4,000
1989	Alaska Dance Company	2	Arts/Culture/Humanities	5,000
1989	Alaska Dance Company	2	Arts/Culture/Humanities	5,000
1989	Alaska Festival Theetre	2	Arts/Culture/Humanities	5,000
1989	Alaska Foster Grandparent/Senior Companion	2	Health/Human Services	5,000
1989 1989	Alaska Light Opera Company	2	Arts/Culture/Humanities	10,000
1989	Alaska Light Opera Company Alaska Light Opera Company	2 2	Arts/Culture/Humanities Arts/Culture/Humanities	10,000 2,000
1989	Alaska Mineral & Energy Resource Education	2	Education	20,000
1989	Aléaka Pacific University	2	Education	25,000
1989	Alaska Pacific University	2	Education	10,000
1989	Alaska Repertory Theatre	2	Arts/Culture/Humanities	10,000
1989 1989	Alaska Sied Dog and Racing Association-Exxon Open Alaska World Alfairs Council	2	Recreation/Leisure Activities	10,000
1989	Allasia Zoo	2	Community/Civic Environment/Wildlife	3,000 30,000
1989	Alaskans for Litter Prevention and Recycling	2	Environment/Wildlife	17,500
1989	Alaskans for Litter Prevention and Recycling	2	Environment/Wildlife	1,000
1989	Alliance for the Mentally III	2	Health/Human Services	4,000
1989	Alpine Alternatives	2	Recreation/Leisure Activities	3,000
1989	Alpine Alternatives	2	Recreation/Leisure Activities	5,500
1989 1989	Alpine Alternativas American Cancer Society/Anchorage Chapter	2 2	Recreation/Leisure Activities Health/Human Services	1,000
1989	American Heart Association - Anchorage	2	Health/Human Services	1,000 1,000
1989	American Improvement Matrix	2	Community/Civic	5,000
1989	American Red Cross	2	Health/Human Services	15,000
1989	Anchorage Association of Volunteer Administrators	2	Health/Human Services	19,000
1989	Anchorage Center for Families	2	Health/Human Services	5,000
1989	Anchorage Chamber of Commerce	2	Community/Civic	1,000
1989 1989	Anchorage Chamber of Commerce Spring Clean-Up	2	Environment/Wildlife Health/Human Services	10,000
1989	Anchorage Community YMCA Anchorage Concert Association	2 2	Arts/Culture/Humanities	20,000 30,000
1989	Anchorage Concert Association	2	Arts/Culture/Humanities	15,000
1989	Anchorage Creek Cleanup	2	Environment/Wildille	1,000
1989	Anchorage Festival of Music	2	Arts/Culture/Humanities	10,000
1969	Anchorage Festival of Music	2	Arts/Culture/Humanities	2,000
1989	Anchorage Hockey Association	2	Recreation/Leisure Activities	2,500
1989	Anchorage Literacy Project	2	Education	50,00 0
1989 1989	Anchorage Literacy Project	2 2	Education	7,500
1989	Anchorage Museum Association Anchorage Museum of History and Art	2	Arts/Culture/Humanities Arts/Culture/Humanities	800 10,000
1989	Anchorage Museum of History and Art	2	Arts/Culture/Humanities	20,000
1989	Anchorage Neighborhood Housing Services-Paint the Town	2	Community/Civic	1,000
1989	Anchorage Opera Association	2	Arts/Culture/Humanities	18,000
1989	Anchorage Opera Association	2	Arts/Culture/Humanities	15,000
1989	Anchorage Symphony Orchestra	2	Arts/Culture/Humanities	25,000
1989 1989	Anchorage Symphony Orchestra Anchorage Youth Symphony	2 2	Arts/Culture/Humanities	10,000
1989	Association for Retarded Citizens of Anchorage	2	Arts/Culture/Humanities Health/Human Services	1,000 7,000
1989	BasicaRy Bech Festival	2	Arts/Culture/Humanities	1,000
1989	Bean's Cale and Outreach Center	2	Health/Human Services	5,000
1989	Big Brothers/ Big Sisters of Anchorage	2	Youth Development	2,000
1989	Boy Scouts of America - Anchorage	2	Youth Development	2,000
1989	Boy Scouts of America, Western Aleska Council	2	Youth Development	3,000
1989 1989	Boys and Girls Club of Alaska Boys and Girls Club of Anchorage	2 2	Youth Development	10,000
1989	Boys and Girls Club of Anchorage	2	Youth Development Youth Development	287 100.000
1989	Boys and Girls Club of Anchorage	2	Youth Development	15,000
1989	Brother Francis Sheller	2	Health/Human Services	10,000
1989	Camp Fire, Alaska Council	2	Youth Development	30,000
1989	Cetholic Social Services	2	Health/Human Services	20,000
1989	Cetholic Social Services	2	Health/Human Services	4,000
1989 1989	Challenge Alaska Child Care Connection Inc. (Anchorage)	2 2	Recreation/Leisure Activities Health/Human Services	1,000 30,000
1989	Child Care Connection Inc. (Anchorage)	2	Health/Human Services	30,000
1989	Chuglak Swing Choir	2	Arts/Culture/Humanities	250
1989	Chugial/Eagle River Chamber of Commerce	2	Community/Civic	1,000
1989	Clere House (Anchorage)	2	Health/Human Services	10,000
1989 1989	Clere House (Anchorage)	2 2	Health/Human Services Health/Human Services	5,000
1989	Consumer Credit Counseling Service of Alaska Council for Basic Education	2		1,000
1989	Council for Ballic Education Covenant House Alaaka	2	Education Health/Human Services	11,000 15,000
1989	Covenant House Alaska	2	Health/Human Services	30,000
1989	Crisis Inc.	2	Health/Human Services	5,000
1989	Eagle River Fine Arts Academy	2	Arts/Cultura/Humanities	1,000
1989	Friends of the Library - Readmore Owl	2	Education	3,500
1989	Girl Scouts of America, Anchorage	2	Youth Development	2.000
1989 1989	Girl Scouts of America, Sustina Council Hope Cottages	2	Youth Development	4.000
1989	Hope Cottages	2	Health/Human Services Health/Human Services	10,000 5,000
1989	Hope Cottages Poster/Essay Contest	2	Heelth/Human Services	5.000
1989	Hospice of Anchorage	2	Health/Human Services	2,500
1989	Hospice of Anchorage	2	Health/Human Services	7,000
1989	Imaginanium	2	Education	41,000
1989	Imaginarium Index Achimement of Alexia	2	Education	25.000
1989 1989	Junior Achievement of Alaska Junior Achievement of Alaska	2	Youth Development Youth Development	36,000
		e		7,500

Year 1989	Organization/Name Junior Achievement of Alaska	Region 2	Organization/Type Youth Development	Amount 500
1989	KAKM	2	Arts/Culture/Humanities	3,000
1989	KSKA	2	Arts/Culture/Humanities	5,000
1989	March of Dimes - Anchorage	2	Health/Human Services	1,000
1989	Nartin Luther King Jr. Foundation of Aleska	2	Community/Chric	5,000 4,000
1989 1989	Music Machine NAACP Special Contributions Fund, AK	2 2	Arts/Culture/Humanities Community/Civic	1,000
1989	NAACP/Black Business Fair	2	Community/Civic	3,000
1989	Paint the Town	2	Community/Chric	1,000
1989	Providence Health Care Foundation	2	Health/Human Services	10,350
1989	Retired Seniors Volunteer Program Awards	2	Community/Chric	1,000
1989	Sale Kids/Providence Hospital	2	Health/Human Services Health/Human Services	8,500 10,000
1989 1989	Samaritan Counseling Center of Alaska Save the Moose	2	Environment/Wildlife	2,500
1989	Southcentral Counseling/Compeer	2	Heelth/Human Services	5,000
1989	Southern Region Emergency Medical Services Council	2	Health/Human Services	2,000
1989	Special Needs Day Care	2	Health/Human Services	5,000
1989	United Way of Anchorage	2	Health/Human Services	763 335.000
1989 1989	United Way of Anchorage United Way of Anchorage	2	Health/Human Services Health/Human Services	1,500
1989	University of Alaska Anchorage	2	Education	5,000
1989	University of Alaska Anchorage - Great Alaska Shootout	2	Recreation/Leisure Activities	10,000
1989	Visual Arts Center of Alaska	2	Arts/Culture/Humanities	. 1,000
1989	Volunteers of America	2	Health/Human Services	2,000
1989	Volunteers of America YMCA of Anchorage	2	Health/Human Services Health/Human Services	4,000 7,700
1989 1989	Z.J. Loussac Library Foundation	2	Education	10,000
1989	Boys and Girls Club of the Kenai Peninsula	- 3	Youth Development	15,000
1989	Boys and Girls Club of the Kenai Peninsula	3	Youth Development	5,000
1989	Homer Council of the Arts	3	Arts/Culture/Humanities	2,000
1989	Homer Council on the Arts	3	Arts/Culture/Humanities	2,000
1989 1989	Homer Senior Citizens, Inc. Homer Society of Natural History	3 3	Healit/Human Services Environment/Wildfife	3,000 5,000
1989	Hospice of Homer	3	Health/Human Services	1,000
1989	Hospice of Homer	3	Hesith/Human Services	2,000
1989	Kachemak Bay Heritage Land Trust	3	Environment/Wildlife	2,500
1989	Kenal Chamber of Commerce	3	Community/Civic	1,000
1989	Kenal Penninsuta United Way	3	Heelth/Human Services	5,000
1989 1989	Kensi/Soldotna Women's Resource Center South Peninsula Womens Services, Inc.	3 3	HeelitvHuman Services HeelitvHuman Services	5,000 5,000
1989	Aleska Arts Southeast	4	Arts/Culture/Humanities	5,000
1989	Aleska Arts Southeast	4	Arts/Culture/Humanities	1,500
1989	Aleska Arts Southeast	4	Arts/Culture/Humanities	2,000
1989	Alaska Children's Theatre	4	Arts/Culture/Humanities	1,500
1989	Alaska Children's Theatre	4	Arts/Culture/Humanities	3,000
1989 1989	Alaska Folk Festival Alliance for Juneau's Future		Arts/Culture/Humanities Community/Civic	1,000 1,000
1989	American Cancer Society/Juneau Chapter	4	Hesith/Human Services	1,000
1989	Big Brothers/Big Sisters of Juneau	4	Youth Development	3,000
1989	Big Brothers/Big Sisters of Ketchikan	4	Youth Development	4,000
1989	Big Brothers/Big Sisters of Ketchikan	4	Youth Development	2,000
1989 1989	Boy Scouts of America - Juneau Boy Scouts of America, Southeast Area Council	4	Youth Development Youth Development	5,00 0 1,000
1989	Catholic Community Services	7	Hesith/Human Services	7,000
1989	Friends of the Heines Borough Public Library	4	Education	1,000
1989	Glacler Swim Club - Juneau	4	Recreation/Leisure Activities	7,500
1989	Glory Hole - Juneeu	4	Health/Human Services	15,000
1989	Heines Senior Clizens, Inc.	4	Health/Human Services	2,000
1989 1989	Heines Volunteer Fire Department Hospice of Juneau		Community/Chric Health/Human Services	2,000
1989	Hospice of Juneau	-	Health/Human Services	3,500
1989	Juneau Arts & Humanities Council	4	Arts/Culture/Humanities	10,000
1989	Juneau Arts & Humanities Council	4	Arts/Culture/Humanities	3,000
1989	Juneau Jazz and Classics	4	Arts/Culture/Humanities	2,500
1989 1989	Juneau Jazz and Classics Juneau Lyric Opera	4	Arts/Culture/Humanities Arts/Culture/Humanities	1,000 1,000
1989	Juneau Lyric Opera		Arts/Culture/Humanities	500
1989	Juneau Symphony	4	Arts/Culture/Humanities	1,000
1989	Ketchikan Senior Cilizana Services	4	Health/Human Services	2,500
1989	KTOO	4	Arts/Culture/Humanities	15,000
1989	Lynn Canal Broadcasting	4	Arts/Culture/Humanilies	1,000
1989	Pacific Northwest Infl Section Air Pollution and Control Perseverance Theatre	-	Environment/Wildlife Arts/Culture/Humanities	4,000 10,000
1989 1989	Perseverance Theetre	4	Arts/Culture/Humanities	1,000
1989	PEACH	4	Hesith/Human Services	5,000
1989	FEACH	4	Health/Human Services	2,000
1989	Silika School District	4	Education	7,500
1989	Sitia Summer Music Festival	4	Arts/Culture/Humanities	3,500
1989	Silka Summer Music Feetival Silka Teen Resource Center	4	Arts/Culture/Humanities Youth Development	1,000 2,500
1989 1989	Silika Teen Resource Center Silikans Against Family Violence	4	Heelth/Human Services	2,500
1989	Southeast Alaska State Fair, Inc.	4	Recreation/Leisure Activities	2,000
1989	Southeast Regional Resource Center	4	Education	5,000
1989	St. Vincent DePaul - Juneau	4	Health/Human Services	5,000
1989	Bering Sea Women's Group	5	Health/Human Services	1.500
1989	Bethal Community Services Bethal Council of the Arts	5 5	Healit/Human Services Arts/Culture/Humanities	1,000
1989 1989	Bernel Council of the Arts It's e Small World - Infant Care (Kodiak)	5	Health/Human Services	7.000
1989	Kodiak Arts Council	5	Arts/Culture/Humanities	5,000
1989	Kodisk Arts Council	5	Arts/Culture/Humanities	3,000

Year	Organization/Name	Region	Organization/Type	Amount
1989	Kodiak Brother Francis Homeless Shelter	5	Health/Human Services	5,000
1989	Kodiak Child Development Center	5	Education	5,000
1989	Kodiak Women's Resource and Crisis Center	5	Health/Human Services	5,000
1989	Kuskokwim Public Broadcasting Corporation	5	Arts/Culture/Humanities	5,000
1989	Southwestern Alaska Council for Prevention	5	Health/Human Services	4,000
1989 1989	4-H/FFA Junior Livestock Auction - Fairbanks Access Alaska - Fairbanks	6	Youth Development Health/Human Services	3,900 2,900
1989	Access Aldaka - Fardanka Alaska Crippied Children & Adulta, inc.	6	Health/Human Services	4.000
1989	Alaska Crippled Children & Adulta, Inc.	6	Health/Human Services	5,000
1989	American Cancer Society/Fairbanks Chapter	6	Health/Human Services	1,000
1989	Big Brothers/Big Sisters of Fairbanks	6	Youth Development	2,000
1989	Big Brothers/Big Sisters of Fairbanks	6	Youth Development	2,500
1989	Boy Scouts of America - Fairbanks	6	Youth Development	10,000
1989	Boy Scouts of America, Midnight Sun Council	6	Youth Development	4,000
1989	Feirbanks All-Star Geme	6	Recreation/Leisure Activities	5,000
1989	Fairbanks Art Association	6	Arts/Culture/Humanities	2,000
1989	Fairbanks Chamber of Commerce Spring Clean-Up	6	Environment/Wildlife	5,000
1989 1989	Fairbanks Chember of Commerca/Winter Cernival Fairbanks Christmas Hockey Tourney	6 6	Recreation/Leisure Activities Recreation/Leisure Activities	1,000 2,000
1989	Fairbanka Community Food Bank	6	Hesith/Human Services	5,000
1989	Fairbanks Concert Association	6	Arts/Culture/Humanities	5,000
1989	Feirbanks Concert Association	6	Arts/Culture/Humanities	2,000
1989	Fairbanks Counseling and Adoption	6	Hesth/Human Services	5,000
1989	Fairbanks Crisis Clinic Foundation	6	Health/Human Services	2,000
1989	Fairbanks Crisis Foundation/Volunteer Hot Line	6	Health/Human Services	2,000
1989	Feirbanks Foster Grandparent Program	6	Health/Human Services	3,000
1989	Fairbanks Light Opera Theatre	6	Arts/Culture/Humanities	1,000
1989	Fairbanks Recource Agency	6	Health/Human Services	2,000
1989	Fairbanks Summer Arts Feetival	6	Arts/Culture/Humanities	5,000
1989	Fairbanka Summer Arts Feelival	6	Arts/Culture/Humanities	4,000
1989	Fairbanks Symphony Association	6 6	Arts/Culture/Humanities Arts/Culture/Humanities	7.500
1989 1989	Fairbanks Symphony Association Girt Scouts of America, Fairbanks	6	Youth Development	3,00 0 10,000
1989	Literacy Council of Alaska	6	Education	5,700
1989	March of Dimes - Fairbanks	6	Health/Human Services	1,000
1989	North Star Dence Foundation	6	Arts/Culture/Humanities	1,000
1989	North Star Dance Foundation, Fairbanks	6	Arts/Culture/Humanities	1.000
1989	Resource Center for Parants and Children	6	Health/Human Services	1,000
1989	Tanana Valley (Volunteer Support)	6	Community/Civic	4,000
1989	United Way of Tanana Valley	6	Health/Human Services	1 5,00 0
1989	University of Alaska Fairbanks	6	Education	10,000
1989	University of Alaska Fairbanks - Fine Arts Hall	6	Arts/Culture/Humanities	9,000
1989	University of Alaska Fairbanks - Summer Fine Arts Camp	6	Arts/Culture/Humanities	1,000
1989	University of Alaska Museum - Fairbanka Mission in Origin Courses	6 6	Arts/Culture/Humanities	20,000 3,500
1989 1989	Women in Crisis Counseling and Assistance World Eskimo Indian Olympics, Fairbanks	6	Health/Human Services Recreation/Leisure Activities	3,500
1989	4-H/FFA Junior Livestock Auction - Paimer	7	Youth Development	7,500
1969	Mayor's Seat Belt Safety Program - Palmer	, 7	Community/Civic	1,500
1989	Palmer Senior Cilizen's Center, Inc.	7	Heelih/Human Services	3,000
1989	United Way of Metanuska Valley	7	Heelih/Human Services	5,000
1989	Wastilla Area Seniors, Inc.	7	Heelth/Human Services	2,500
1969	Willow Winter Cemival	7	Recreation/Leisure Activities	1,500
1989	Alaska Ducks Unlimited Valdez Chapter	8	Environment/Wildlife	2,000
1989	Bidarhi Recreation/Leisure Activities Center - Cordova	6	Recreation/Leisure Activities	15,000
1989	Copper Valley Historical Society	· 8	Arts/Culture/Humanitiee Education	2,000
1989 1989	Cordova Community College	8	Education	13,000 5,000
1989	Odlak Child Development Center - Cordova Valdez Community College	8	Education	14.000
1989	Alaska Eskimo Whating Commission	9	Environment/Wildlife	10,000
1989	Arctic Education Foundation	9	Education	5,000
1969	Barrow Bears	9	Recreation/Leisure Activities	2,500
1989	Berrow Choir	9	Arts/Culture/Humanitiea	3,000
1989	Barrow Little League	9	Recreation/Leisure Activities	500
1969	Barrow Volunteer Fire Department	9	Health/Human Services	500
1989	Berrow Women's Besketball (Quevik's)		Recreation/Leisure Activities	500
1989	KERW	9	Arts/Culture/Humanities	6,000
1989	Kivgiq Feast - Barrow	9	Arts/Culture/Humanities	3,000
1989 1989	Nother's Club of Berrow North Slope Borough School District Cooperation Lunch	9	Health/Human Services Education	5,000 1,000
1989	North Slope Borough School District Cooperation Lunch	9	Education	500
1989	Wainwright Dancera	9	Arts/Culture/Humanities	2,000
1989	Della Fair	10	Recreation/Leisure Activities	1,000
1989	Deta Library Association	10	Education	1,000
1969	Anchorage Community YMCA	11	Health/Human Services	582
1969	Kotzebue Trade Fair	11	Community/Civic	1,000
1989	Manillag Association	11	Health/Human Services	4,000
1989	NANA Museum of the Arctic	11	Arts/Culture/Humanitiea	2.000
			Statewide total	5,508,700
Maaa	01N	.	O	_
Year	Organization/Name	Region	Organization/Type	Amount
1990 1990	Learning Quest	0	Education Arts/Cultura/Humanities	10,000
1990	Unspecified Organizations Unspecified Organizations	0	Ans/Culture/Humanities	231,471 19,465
1990	Unspecified Organizations	0	Community/Civic	922,110
1990	Unspecified Organizations	ŏ	Community/Civic	4.039
1990	Unspecified Organizations	ŏ	Education	276,364
1990	Unspecified Organizations	0	Education	57,712
1990	Unspecified Organizations	0	Environment/Wildlife	182,337
1990	Unspecified Organizations	0	Environment/Wildlife	6,055
1990	Unspecified Organizations	0	Health/Human Services	328,940

÷

		_ .
Year 1990	Organization/Name Unsoccified Organizations	Region 0
1990	Unspecified Organizations	ō
1990	Unspecified Organizations	0
1990 1990	Unspecified Organizations Unspecified Organizations	0
1990	AFFES	1
1990	Alaska Association of School Governments Alaska Council on Economic Education	1
1990 1990	Alaska Council on Economic Education	1
1990	Alaska Council on Economic Education	1
1990 1990	Alaska Council on Economic Reform Alaska Council Trout Unlimited	1
1990	Alseks Department of Fish and Game Research Fund	1
1990	Alaska Federation of Nativas	1
1990 1990	Alseka Geography Boe Alseka Heelth Feir	1
1990	Alaska Humanities Forum	i
1990	Alaska Lung Association	1
1990 1990	Alaska Native Foundation Alaska Paace Officers Conference	1
1990	Alaska Public Radio Network	i
1990	Alseka Public Redio Network	1
1990 1990	Alaeka Science & Engineering Fair Alaeka Women in Business	1
1990	Alaska Women's Run	1
1990 1990	Alaska Wrestling Clinics	1
1990	Alaeka Youth Leedership Seminars Alaekans for a Drug Free Youth	1
1990	Atzheimers Disease Association of Alaska	1
1990	American Association for Advancement of Science	1
1990 1990	American Legion Baseball Tournament Program American Red Cross	1
1990	Associated General Contractors of Alaska/Haz Wasts Conf.	1
1990	Blood Bank of Alaska	-1
1990 1990	Business and Professional Women's Club Camp Fire, Alaska Council	1
1990	Close-Up Foundation	1
1990	Cook Iniel Region Inc. Scholarship Fund	1
1990 1990	Data Society/People-Animal Connection - Guide Dogs Easter Seal Society of Alaska	1
1990	Ecological Economics of Alaska	1
1990	Food Benk of Alaska	1
1990 1990	Food Bank of Alaska Future Homemakers of America	1
1990	Governor's Annual Picnic	i
1990	Governor's Volunteer Awards	1
1990 1990	Iditarod Trail Committee Iditarod Trail Committee	1
1990	Leegue of Women Votens	1
1990 1990	Literacy Council of Alaska Mathcounts	1
1990	Multiple Scierosis Society	1
1990	Muscular Dystrophy Association Love Run	1
1990 1990	NAFEO Scholarship Fund	1
1990	Nature Conservancy of Alaska Nature Conservancy of Alaska	1
1990	Principals' Scholarship Program	1
1990 1990	Reading is Fundamental Salustion Aces	1
1990	Selvation Anny Senior Voice (Newspaper)	1
1990	Special Olympics - Alaska	1
1990 1990	Spring Basketball Leegue Statewide Team Sponsorships (under \$1000)	1
1990	University of Alaska - Addiction Conference	· · · ·
1990	University of Alaska - Athletic Foundation	1
1990 1990	University of Alaska Foundation - Native Arts Feetival University of Alaska Oral History	1
1990	Unspecified Organizations	i t
1990	Unspecified Organizations	1
1990 1990	Very Special Arts Alaska Very Special Arts Alaska	1
1990	Women in Crisis and Counseling Assistance-Rural Outreach	1
1990	Women's Education and Leadership Forum-AK Women's Conf.	1
1990 1990	Affiliate Artists AKAMI-Alaska Alliance for the Mentally III	2 2
1990	Akeela House	2
1990	Al Aska Styline Temple	2
1990 1990	Aluska Avlation Heritage Museum Alaska Center for the Performing Arta	2 2
1990	Alaska Center for the Performing Arts	2
1990 1990	Alaska Center for the Performing Arts Alaska Children's Services	2 2
1990	Aleska Council-Pravent Alcohol/Drug Abuse	2
1990	Alaska Dance Company	2
1990	Alaska Festival Theatre Alaska Festival Theatre	2 2
1990 1990	Alaska Fester Grandparent/Senior Companion	2
1990	Alaska Gold Strikers Soccer	2
1990 1990	Alaska Handicapped Sports and Recreation/Leisure Activities Alaska Mineral & Energy Resource Education	2 2
		6

Organization/Type Health/Human Services Recreation/Leisure Activities Unspecified Type Youth Development Youth Development Health/Human Services	Amount 50,085 3,950 598,912 90,047
Recreation/Leisure Activities Unspecified Type Youth Development Youth Development	3,950 598,912
Unspecified Type Youth Development Youth Development	598,912
Youth Development Youth Development	
Health/Human Services	5,408
	11,000
Education	500
Education	2,681 7,500
Education	3,500
Education	200
Environment/Wildlife	12,000
Environment/Wildlife	29,300
Community/Civic	3,500
Education	1,000
Hesth/Human Services	5,000
Education Heelitt/Human Services	20,000 2,000
Health/Human Services	1,000
Community/Civic	500
Arts/Culture/Humanities	20,000
Arts/Culture/Humanities	52,200
Education	2,500
Community/Civic	1,000
Recreation/Leisure Activities	30,000
Recreation/Leisure Activities	12,500
Youth Development Health/Human Services	5,000 35,000
Heelin/Human Services	500
Education	1,500
Recreation/Leisure Activities	1,000
Hissith/Human Services	15,000
Environment/Wildlife	3,000
Health/Human Services	1,000
Community/Civic	500
Youth Development	1.000
Education	6,000
Education Hestih/Human Services	6,200 500
Heelth/Human Services	1,000
Environment/Wildlife	5,000
Health/Human Services	10,000
Hesilh/Human Services	22,600
Youth Development	500
Community/Civic	500
Community/Civic	1,000
Recreation Leisure Activities	5,000
Recreation/Leisure Activities Community/Civic	100 2,500
Education	4,000
Education	1,500
Heelth/Human Services	8,000
Health/Human Services	15,000
Education	25,000
Environment/Wildlife	310,000
Environment/Wildlife	25,000
Education	120,000
Education Health/Human Services	38,000
Arts/Cultura/Humanitiee	25,000 2,000
Recreation Leisure Activities	20,000
Recreation/Leisure Activities	21,700
Recreation/Leisure Activities	10,350
Health/Human Services	15,000
Education	2,500
Arts/Culture/Humanities	5,000
Education	6,000
Community/Civic	40,000
Unspecified Type Arts/Culture/Humanities	40,000 5,000
Arts/Culture/Humanitiee	2.000
Health/Human Services	5,000
Education	5,000
Arts/Culture/Humanities	25,000
Heelth/Human Services	250
Health/Human Services	250
Health/Human Services	500
Arts/Culture/Humanitiee Arts/Culture/Humanitiee	8,00 0 1 2,00 0
Arts/Culture/Humanities	40,000
Arts/Culture/Humsnitiee	50,00 0
Health/Human Services	100
Heath/Human Services	250
	5,000
Arts/Culture/Humanitiee	•
Arts/Culture/Humanities	3,000
Arts/Culturs/Humanities Arts/Culturs/Humanities	5,000
Arts/Cutturs/Humanities Arts/Cutture/Humanities Hestit/Human Services	5,000 5,000
Arts/Culture/Humanilise Arts/Culture/Humanilise Arts/Culture/Humanilise Health/Human Services Recreation2.etaure Activities Health/Atuman Services	5,000 5,000 1,500
Arts/Cutturs/Humanities Arts/Cutture/Humanities Hesith/Human Services	5,000 5,000

Year	Organization/Name	Region	Organization/Type	Amount
1990	Alaska Native Heritage Park	2	Arts/Culture/Humanities	1,000
1990	Alaska Natural History Association - Science kits for students	2	Education	3,600
1990	Ataska Natural Resource and Outdoor Education Association	2	Environment/Wildlifa Education	25,000 30,000
1990 1990	Aleska Pacific University Aleska Pacific University	2	Education	12,500
1990	Alseka Science & Engineering Fair	2	Education	300
1990	Alseka Sled Dog and Racing Association-Exxon Open	2	Recreation/Leisure Activities	10,000
1990	Alaska Theatre of Youth	2	Arts/Cultura/Humanities	2,000
1990	Alaska Women's Resource Center	2	Heelih/Human Services	6,500
1990	Alaska World Alfairs Council	2	Community/Civic	3,000
1990	Alaska Zoo	2	Environment/Wildlife	30,000
1990 1990	Alaskans for Litter Prevention and Recycling	2 2	Environment/Wildlife Environment/Wildlife	31,000 1,000
1990	Alsekans for Litter Prevention and Recycling Alsekans for Litter Prevention and Recycling	2	Environment/Wildlife	3,000
1990	Alaskans for Litter Prevention and Recycling	2	Environment/Wildlife	250
1990	Allence for the Mentally III	2	Heelih/Human Services	4.000
1990	Alpine Allematives	2	Recreation Activities	5,500
1990	Alpine Alternativas	2	Recreation/Leisure Activities	1,000
1990	American Cancer Society/Anchorage Chapter	2	Health/Human Services	1,500
1990	American Diabetes Association	2	Health/Human Services	1,000
1990	American Heart Association - Anchorage	2	Health/Human Services	1,000
1990 1990	Anchorage Association of Volunteer Administrators	2	Health/Human Services Environment/Wildille	19,000 1,500
1990	Anchorage Audubon Society Anchorage Center for Families	2 2	Health/Human Services	5,000
1990	Anchorage Center for Families	2	Health/Human Services	5,000
1990	Anchorage Chember of Commerce	2	Community/Civic	15,000
1990	Anchorage Chamber of Commerce Spring Clean-Up	2	Environment/Wildlife	10,000
1990	Anchorage Community YMCA	2	Hesith/Human Services	562
1990	Anchorage Community YMCA	2	Health/Human Services	20,000
1990	Anchorage Concert Association	2	Arts/Culture/Humanities	30,000
1990	Anchorage Concert Association	2	Arts/Culture/Humanities	1 5,00 0
1990	Anchorage Creek Cleanup	2	Environment/Wildlife	1,000
1990	Anchorage Economic Development Corporation	2	Community/Civic	20,000
1990 1990	Anchorage Feetival of Music	2	Arts/Culture/Humanities Arts/Culture/Humanities	4,00 0 10,000
1990	Anchorage Festival of Music Anchorage Festival of Music	2	Arts/Culture/Humanities	1.000
1990	Anchorage Hockey Association	2	Recreation/Leisure Activities	3,500
1990	Anchorage International Rotary Club	2	Community/Civis	100
1990	Anchorage International Wresting	2	Recreation/Leisure Activities	100
1990	Anchorage Kida Place Project	2	Community/Civic	750
1990	Anchorage Library Foundation	2	Education	500
1990	Anchorage Literacy Project	2	Education	4,000
1990	Anchorage Literacy Project	2	Education	5,200
1990 1990	Anchorage Literacy Project	2	Education	7,500
1990	Anchorage Museum Association Anchorage Museum of History and Art	2	Arts/Culture/Humanities	10.000
1990	Anchorage Museum of History and Art	2	Arts/Culture/Humanities	20.000
1990	Anchorage Neighborhood Health Center	2	Hesith/Human Services	18,000
1990	Anchorage Neighborhood Housing Services	2	Community/Civic	250
1990	Anchorage Neighborhood Housing Services-Paint the Town	2	Community/Civic	5,000
1990	Anchorage Nordic Ski Club	2	Recreation/Leisure Activities	5,000
1990	Anchorage Opera Association	2	Arts/Culture/Humanities	20,000
1990	Anchorage Opera Association	2	Arts/Culture/Humanities	15,000
1990 1990	Anchorage Senior Center - Blind and Deal Adults	2	Health/Human Services Arts/Culture/Humanities	250 18.000
1990	Anchorage Symphony Orchestra Anchorage Symphony Orchestra	2	Arts/Culture/Humanities	15,000
1990	Anchorage Symphony Orchestra	2	Arts/Culture/Humanities	500
1990	Anchorage Waterways Council	2	Environment/Wildlife	15,000
1990	Anchorage Youth Symphony	2	Arts/Culture/Humanities	1,000
1990	Annual Midnite Sun Wheelchair Marathon	2	Recreation/Leisure Activities	100
1990	Ballet Alaska	2	Arts/Culture/Humanities	5,000
1990	Been's Cafe and Outraech Center	2	Heelth/Human Services	37,200
1990	Bean's Cale and Outreach Center	2	Health/Human Services	5,000
1990	Bean's Cale and Outreach Center	2 2	Health/Human Services	1,000
1990 1990	Big Brothers/ Big Sisters of Anchorage Bootstraps of America	2	Youth Development Education	2,000 100
1990	Boussrape of America Boy Scouts of America - Anchorage	2	Youth Development	2,000
1990	Boy Scouts of America, Western Alaska Council	2	Youth Development	2,500
1990	Boys and Girls Club of Aleaka	2	Youth Development	10,000
1990	Boys and Girls Club of Alaska	2	Youth Development	1,000
1990	Boys and Girls Club of Anchorage	2	Youth Development	10,000
1990	Boys and Girls Club of Anchorage	2	Youth Development	267
1990	Boys and Girls Club of Anchorage	2	Youth Development	1,00 0
1990	Boys and Girls Club of Anchorage	2	Youth Development	126,000
1990	Boys and Girls Club of Anchorage	2 2	Youth Development	15,000
1990 1990	BP Exploration Running Club Brother Francis Shelter	2	Recreation/Leleure Activities Health/Human Services	2,500
1990	Brother Francis Shelter	2	Health/Human Services	12,500 10,000
1990	Business Park Wetands Costition	2	Environment/Wildlife	5.000
1990	Camp Fire, Aleska Council	2	Youth Development	25,000
1990	Catholic Social Services	2	Heelth/Human Services	4,000
1990	Challenge Alaska	2	Recreation/Leisure Activities	1,000
1990	Child Care Connection Inc. (Anchorage)	2	Health/Human Services	1,000
1990	Children's Miracle Network Telethon	2	Health/tuman Services	250
1990 1990	Chugiak Elementary School	2 2	Education Education	5,000
1990 1990	Chugiak High School Chugiak Junior Dog Mushers	2	Recreation/Leleure Activities	100 100
1990	Clare House (Anchorage)	2	Health/Human Services	18,000
1990	Clare House (Anchorage)	2	Health/Human Services	10,000
1990	Clare House (Anchorage)	2	Health/Human Services	5,000

Year	Organization/Name	Region	Organization/Type	Amount
1990	Consumer Credit Counseling Service of Alaska	2	Health/Human Services	1,000
1990	Covenant House Alaska	2	Heallt/Human Services Heallt/Human Services	20,000 30,000
1990 1990	Covenant House Alaska Covenant House Alaska	2	Health/Human Services	2.000
1990	Crisis Inc.	2	Health/Human Services	5,000
1990	Dimond Jawel Laka Booster Club	2	Recreation/Leisure Activities	500
1990	Eagle River Fine Arts Academy	2	Arts/Culture/Humanities	1,000
1990	Entrepreneurlal Enterprises	2	Education	1,000
1990	Friends of the Library - Readmore Owl	2	Education	3,500
1990	Girl Scouts of America, Anchorage	2	Youth Development	2,000
1990	Girl Scouts of America, Sustma Council	2	Youth Development	2,000
1990	Golden Heart VFW	2	Health/Human Services	500
1990	Hilliop Ski Area	2 2	Recreation/Leisure Activities Health/Human Services	250 10.000
1990 1990	Hope Cottages Hope Cottages	2	Haelih/Human Services	5.000
1990	Hope Cottages	2	Health/Human Services	100
1990	Hope Cottages Postar/Essay Contest	2	Health/Human Services	1,000
1990	Hospice of Anchorage	2	Health/Human Services	2,500
1990	Hospice of Anchorage	2	Health/Human Services	7,000
1990	I Care Palients Network	2	Health/Human Services	1,000
1990	Imaginarium	2	Education	25,000
1990	Imaginarium	2	Education	35,000
1990	Imaginarium	2	Education	45,000
1990	Junior Achievement of Alaska	2	Youth Development	26,000
1990	Junior Achievement of Aleska	2	Youth Development	11,500
1990	Junior Achievement of Alaska KAKM	2	Youth Development	500
1990 1990	KSKA	2	Arts/Culture/Humanities Arts/Culture/Humanities	3,000 8,500
1990	Latin Music Factival	2	Arts/Culture/Humanities	6.500 500
1990	March of Dimes - Anchorage	2	Healit/Human Services	1,000
1990	Martin Luther King Jr. Foundation of Alaska	2	Community/Chric	7.600
1990	Martin Luther King Jr. Foundation of Alaska	2	Community/Civic	5,000
1990	McCauley Manor	2	Health/Human Services	250
1990	McLaughlin Youth Center	2	Health/Human Services	200
1990	Multiple Scierosis Society	2	Health/Human Services	250
1990	Municipality of Anchorage	2	Community/Civic	10,000
1990	Music Machine	2	Arts/Culture/Humanities	4,000
1990	Mustang Hockey Association	2 2	Recreation/Leisure Activities	1,000
1990 1990	NAACP Special Contributions Fund, AK NAACP/Black Business Fair	2	Community/Civic Community/Civic	1,000 3.000
1990	Northern Regions Conference	2	Environment/Wildlife	6.000
1990	Out North Theatre Company	2	Arts/Culture/Humanities	10,000
1990	Paint the Town	2	Community/Civic	1.000
1990	Retired Seniors Volunteer Program Awards	2	Community/Civic	1,000
1990	Sala Kids/Providence Hospital	2	Heelth/Human Services	6,500
1990	Setvation Army	2	Health/Human Services	500
1990	Semantan Counseling Center	2	Heelth/Human Services	7,000
1990	Save the Moose	2	Environment/Wildlife	2,500
1990	Science Fair	2 2	Education	2,500
1990 1990	Southcentral Counselling/Compeer Soscial Needs Dev Care	2	Health/Human Services Health/Human Services	5,000 5,000
1990	Suter, John (Poodle Iditarod Racer)	2	Recreation/Leisure Activities	100
1990	Tent City Feetval	2	Recreation/Leisure Activities	1,000
1990	Town Square Project	2	Community/Civic	75
1990	Toys for Tots	2	Health/Human Services	100
1990	United Senior Health Cooperation	2	Health/Human Services	33,300
1990	United Way of Anchorage	2	Health/Human Services	763
1990	United Way of Anchorage	2	Health/Human Services	341,00 0
1990	United Way of Anchorage	2	Health/Human Services	1,700
1990	University of Alaska Anchorage - Great Alaska Shootout	2	Recreation/Leisure Activities	10,000
1990	Visual Arts Center of Alaska Volunteers of America	2	Arts/Culture/Humanities Health/Human Services	1,000
1990 1990	Volunteers of America	2 2	Health/Human Services	5,000 4,000
1990	YMCA of Anchorage	2	Health/Human Services	8,000
1990	Youth Crime Prevention Education Committee	2	Education	2,500
1990	Youth Crime Prevention Education Committee	2	Education	2,000
1990	Z.J. Loussec Library Foundation	2	Education	10,000
1990	ARCA (Association for Retarded Cilizens)	3	Health/Human Services	300
1990	Augustine's Artists	3	Arts/Culture/Humanities	3,000
1990	Boys and Girls Club of the Kenal Peninsula	3	Youth Development	25,000
1990	Boys and Girls Club of the Kenal Peninsula	3	Youth Development	5,000
1990	Coestal Wrestling Clinics	3	Recreation/Leisure Activities	12,500
1990 1990	Homer Council on the Arts Homer Council on the Arts	3 3	Arts/Culturs/Humanities Arts/Culturs/Humanities	2,000
1990	Homer Council on the Ans Homer Senior Citizens, Inc.	3	Health/Human Services	2,000 3,000
1990	Homer senior Cinizens, inc. Hospice of Homer	3	Health/Human Services	2,000
1990	Hospice of Homer	3	Health/Human Services	2,000
1990	Hospice of the Central Paninsula	3	Health/Human Services	2,900
1990	Junior Achievement of Alaska	3	Youth Development	300
1990	Kechemak Bey Heritage Land Trust	3	Environment/Wildlife	2,500
1990	Kenai Peninsula Food Bank	3	Health/Human Services	17,000
1990	Kenai Peninsula Food Bank	3	Health/human Services	5,000
1990	Kenal Panninsula United Way	3	Health/Human Services	5,000
1990 1990	Kenal Poters Guild Kenal/Scidults Momen's Resource Center	3	Arts/Culture/Humsnittes	500
1990 1990	Kenal/Soldotna Women's Resource Center Kenny Lake Public Library	3 3	Health/Human Services Education	5,000
1990	Parants United	3	Healty/tuman Services	500 300
1990	People Count	3	Health/Human Services	20.000
1990	Port Lions Tribel Council	3	Community/Civic	500
1990	South Peninsula Womens Services, Inc.	3	Health/Human Services	5,000

Year 1990	Organization/Name Women's Resource and Crisis Center	Region 3	Organization/Type Health/Human Services	Amount 7,500
1990	Wrangell Mountains Expedition	3	Recreation/Leisure Activities	100
1990	Alaska Arta Southeast	4	Arts/Culture/Humanities	5,000
1990	Alaska Arts Southeast	4	Arts/Culture/Humanities	1,500
1990	Alaska Arts Southeast	4	Arts/Culture/Humanities	2,000
1990 1990	Alaska Children's Theelre Alaska Raptor Rehabilitation Center	4	Arts/Culture/Humanities Environment/Wildlife	3,000 · 25,000
1990	American Cancer Society/Juneau Chapter	-	Health/Human Services	1,000
1990	Big Brothers/Big Sisters of Juneau	4	Youth Development	2,500
1990	Big Brothers/Big Sisters of Juneau	4	Youth Development	3,000
1990	Big Brothers/Big Sisters of Ketchikan	4	Youth Development	2,000
1990 1990	Boy Scouts of America - Junesu	4	Youth Development Youth Development	5,000 1,000
1990	Boy Scouts, Southeast Area Council Capital Community Broadcasting, Inc.	4	Arts/Culturs/Humanities	6,250
1990	Chilicat Valley Historical Society, Inc.	4	Arta/Cultura/Humanities	2,000
1990	Giacler Swim Club - Juneau	4	Recreation/Leisure Activities	7,500
1990	Glory Hole - Juneau	4	Health/Human Services	15,000
1990	Hospice of Juneau	4	Health/Human Services	2,500
1990 1990	Hospice of Junesu Juneau Arts & Humanities Council	:	Health/Human Services Arts/Cultura/Humanities	2,000 10,000
1990	Juneau Arts & Humanities Council	4	Ans/Culture/Humanities	3,000
1990	Juneau Jazz and Classics	4	Arts/Culture/Humanities	6,850
1990	Juneau Jazz and Classica	4	Arts/Culture/Humanities	1,000
1990	Juneau Lyric Opera	4	Arts/Culture/Humanities	1,000
1990 1990	Juneau Lync Opera Juneau Symphony	4	Arts/Culture/Humanities Arts/Culture/Humanities	500 1,000
1990	Juneau World Alfairs Council	-	Community/Civic	1.000
1990	Ketchikan Senior Cilizens Services	4	Health/Human Services	2,500
1990	Ketchikan Theatre Ballet	4	Arts/Culture/Humanities	1,500
1990	Ketchikan Theatra Ballet	4	Arts/Culture/Humanities	1,500
1990	Ketchikan Thestre Bellet	4	Arts/Culture/Humanities	1,000
1990 1990	Ketchikan Youth Services Lynn Cenal Community Players, Inc.		Health/Human Services Arts/Culture/Humanities	2,500 1,000
1990	Persevarance Theatre	4	Arts/Culture/Humanities	10.000
1990	Persevarance Theetre	4	Arts/Culture/Humanities	1,000
1990	REACH	4	Health/Human Services	2,000
1990	Sitka Summer Music Feelival	4	Arts/Culture/Humanities	4,000
1990 1990	silka Summer Music Festival Silka Summer Music Festival	4	Arts/Culture/Humanities Arts/Culture/Humanities	1,000 150
1990	Silka Teen Resource Center	4	Youth Development	2,500
1990	Sitkans Against Family Violence	4	Health/Human Services	2,500
1990	Southeast Alaska State Fair, Inc.	4	Recreation/Leisure Activities	2,000
1990	Southeast Regional Resource Center	4	Education	5,000
1990	St. Francis House	4	Heelth/Human Services	17,500
1 990 1 9 90	St. Vincent DePaul - Juneau Bering Sea Women's Group	4	Health/Human Services Health/Human Services	5,000 1,500
1990	Bethel Council of the Arts	5	Arts/Culture/Humanities	1.000
1990	Kodiak Area Native Association	5	Community/Chric	2,000
1990	Kodiak Arts Council	5	Arts/Culture/Humanities	5,000
1990	Kodiak Arta Council	5	Arts/Culture/Humanitise	3,000
1990	Kodiak Brother Francia Homeless Shelter Kodiak Child Development Center	5 5	Hesilt/Human Services Education	5,000 5,000
1990	Kodiak Women's Resource and Crisis Center	5	Heelih/Human Services	5,000
1990	Southwestern Alaska Council for Prevention	5	Heelth/Human Services	4,000
1990	4-H/FFA Junior Livestock Auction - Fairbanks	8	Youth Development	3,000
1990	Access Aleska - Feirbanks	6	Heelth/Human Services	2,000
1990	Alaska Crippied Children & Adults, Inc.	6	Heelih/Human Services	5,000
1990 1990	Alaeka Crippied Children & Adults, Inc. American Cancer Society/Fairbanks Chapter	6	Heelit/Human Services Heelit/Human Services	5,000 1,000
1990	Big Brothers/Big Sisters of Fairbanks	6	Youth Development	2,000
1990	Big Brothers/Big Sisters of Fairbanks	6	Youth Development	2,500
1990	Boy Scouts of America - Fairbanks	6	Youth Development	11,000
1990	Boy Scouts, Midnight Sun Council	6	Youth Development	4,000
1990 1990	Fairbanks All-Star Game Fairbanks Amateur Hockey Association	6	Recreation/Leisure Activities Recreation/Leisure Activities	5,000
1990	Fairbanks Art Association	6	Arts/Cultura/Humanities	2,000
1990	Fairbanks Chamber of Commerce Spring Clean-Up	6	Environment/Wildlife	5,000
1990	Fairbanks Chamber of Commerce/Winter Camival	6	Recreation/Leisure Activities	1,000
1990	Fairbanks Christmas Hockey Tourney	6	Recreation/Leisure Activities	2,500
1990 1990	Feldenks Community Food Bank	6	Heelih/human Services	5,000
1990	Fairbanks Community Food Bank Service Fairbanks Concert Association	6	Health/Human Services Arts/Culture/Humanities	7,000 5,000
1990	Fairbanks Concert Association	6	Arts/Culture/Humanities	2,000
1990	Fairbanks Counseling and Adoption	6	Health/Human Services	5,000
1990	Fairbanks Light Opera Theetre	6	Arts/Culture/Humanities	1,000
1990	Fairbanka Resource Agency - Assists developmentally disabled	6	Health/Human Services	2,000
1990 1990	Fairbanks Summar Arts Festival Fairbanks Summer Arts Festival	6	Arts/Culture/Humanities Arts/Culture/Humanities	6,000 6,500
1990	Fairbanks Symphony Association	6	Arts/Culture/Humanities	7,500
1990	Fairbanks Symphony Association	6	Arts/Culture/Humanities	3,000
1990	Girt Scouts of America, Fairbanka	6	Youth Development	10,000
1990	Girt Scouts of America, Farthest North Council	8	Youth Development	4,100
1990 1990	Literacy Council of Alaska	6	Education Resident	7,200
1990	March of Dimes - Fairbanks North Star Dence Foundation, Fairbanks	6	Health/Human Services Arts/Culture/Humanities	1,000 1,000
1990	Presbyterian Hospitality House, Inc. (Fairbanks)	6	Health/Human Services	1,000
1990	Resource Center for Parents and Children	6	Health/Human Services	1,000
1990	United Way of Tanana Valley	6	Health/Human Services	15,000
1990	University of Alaska Fairbanks - Fine Arts Hall	6	Arts/Culture/Humanities	9.000
1990	University of Alaska Fairbanka - School of Mineral Eng.	6	Education	6,000

<u>.</u>

Year	Organization/Name	Region	Organization/Type	Amount
1990	University of Alaska Fairbanks - Summer Fine Arts Camp	8	Arts/Culture/Humanities	1,000
1990	University of Alaska Museum - Fairbanks	8	Arts/Culture/Humanities	20,000
1990	Women in Crisis	8	Health/Human Services	5,000
1990	World Eskimo Indian Olympics, Fairbanks	6	Recreation/Leisure Activities	3,000
1990	4-H/FFA Junior Livestock Auction - Palmer	7	Youth Development	8,000
1990	Friends of Independence Mine Foundation (AK)	7	Community/Civic	1,000
1990	Mayor's Seat Beit Salety Program - Palmer	7	Community/Civic	1,500
1990	Paimer Senior Cilizen's Center, Inc.	7	Health/Human Services	3,000
1990	United Way of Matanuska Valley	7	Health/Human Services	5,000
1990	Valley Performing Arts	7	Arts/Culture/Humanities	2,500
1990	Willow Winter Cemival	7	Recreation/Leisure Activities	1,500
1990	Bidarki Recreation/Leleure Activities Center - Cordova	8	Recreation/Leisure Activities	15.000
1990	Copper Valley Historical Society	8	Arts/Culture/Humanities	2.000
1990	Cordova Community College	8	Education	13.000
1990	Kenny Lake Public Library	8	Education	500
1990	Odlak Child Development Center - Cordova		Education	5.000
1990	Valdez Arts Council		Arts/Culture/Humanities	1.000
1990	Valdez Community College		Education	14.000
1990	Alaska Eskimo Whating Commission	Š	Environment/Wildlife	8,200
1990	Alaska Eskimo Whaling Commission		Environment/Wildlife	10,000
1990	Arctic Education Foundation	9	Education	5,000
1990	Arctic Education Foundation	9	Education	250
		9		2.500
1990	Barrow Bears	9	Recreation/Leisure Activities	
1990	Berrow Choir	-	Arts/Culture/Humanities	3,500
1990	Berrow High School	9	Education	500
1990	Barrow Volunteer Fire Department	9	Health/Human Services	500
1990	Barrow Women's Basketball (Quavik's)	9	Recreation/Leisure Activities	500
1990-	Inuplat History, Language & Cultural Commission	9	Arts/Culture/Humanities	2,500
1990	KBRW	9	Arts/Culture/Humanities	6,000
1990	Mother's Club of Barrow	9	Health/Human Services	5,000
1990	North Slope Borough School District Cooperation Lunch	9	Education	1,000
1990	Wainwright Dancers	9	Arts/Culture/Humanities	2,000
1990	Delta Library Association	10	Education	1,000
1990	Gwandak Public Broadcasting	10	Arts/Culture/Humanities	5,000
1990	Kids Stop	10	Community/Civic	2,000
1990	Nenana Arts Council	10	Arts/Culture/Humanities	2,000
1990	KOTZ-AM	11	Arts/Culture/Humanities	7,500
1990	Kotzebue Trade Fair	11	Community/Civic	1,000
1990	Manillag Association	11	Health/Human Services	4,000
1990	NANA Museum of the Arctic	11	Arts/Cultura/Humanities	2,000
			Statewide total	6,294,663
Year	Organization/Name	Region	Organization/Type	Amount
1991	Unspecified Organizations	0	Arts/Culture/Humanities	297,868
1991 1991	Unspecified Organizations	0	Arts/Culture/Humanities Arts/Culture/Humanities	297,968 19,465
		0		· · · · ·
1991	Unspecified Organizations	0 0 0	Arts/Culture/Humanities	19,465
1991 1991	Unspecified Organizations Unspecified Organizations	0	Arts/Cultura/Humanities Community/Civic	19,465 860,445
1991 1991 1991	Unspecified Organizations Unspecified Organizations Unspecified Organizations	0 0 0	Arts/Culture/Humanilies Community/Civic Community/Civic	19,465 860,445 4,039
1991 1991 1991 1991	Unspecified Organizations Unspecified Organizations Unspecified Organizations Unspecified Organizations	0 0 0	Arts/Culture/Humanities Community/Civic Community/Civic Education	19,465 860,445 4,039 323,582
1991 1991 1991 1991 1991	Unspecified Organizations Unspecified Organizations Unspecified Organizations Unspecified Organizations Unspecified Organizations	0 0 0 0	Arts/Culture/Humanities Community/Civic Community/Civic Education Education	19,465 860,445 4,039 323,582 57,712
1991 1991 1991 1991 1991 1991	Unspecified Organizations Unspecified Organizations Unspecified Organizations Unspecified Organizations Unspecified Organizations Unspecified Organizations	0 0 0 0 0	Arts/Culture/Humanities Community/Civic Community/Civic Education Education Environment/Wildlife	19,465 860,445 4,039 323,582 57,712 102,218
1991 1991 1991 1991 1991 1991 1991	Unspecified Organizations Unspecified Organizations Unspecified Organizations Unspecified Organizations Unspecified Organizations Unspecified Organizations	0 0 0 0 0 0	Arts/Culture/Humanities Community/Civic Community/Civic Education Education Environment/Wildlife Environment/Wildlife	19,465 860,445 4,039 323,582 57,712 102,218 6,055
1991 1991 1991 1991 1991 1991 1991 199	Unspecified Organizations Unspecified Organizations Unspecified Organizations Unspecified Organizations Unspecified Organizations Unspecified Organizations Unspecified Organizations Unspecified Organizations	0 0 0 0 0 0 0	Arts/Culture/Humanities Community/Civic Community/Civic Education Education Environment/WildTife Environment/WildTife Health/Human Services	19,465 860,445 4,039 323,582 57,712 102,218 6,055 502,784
1991 1991 1991 1991 1991 1991 1991 199	Unspecified Organizations Unspecified Organizations Unspecified Organizations Unspecified Organizations Unspecified Organizations Unspecified Organizations Unspecified Organizations Unspecified Organizations Unspecified Organizations	0 0 0 0 0 0 0 0	Arts/Culture/Humanities Community/Civic Education Education Environment/WildTife Environment/WildTife Health/Human Services Health/Human Services	19,465 860,445 4,039 323,582 57,712 102,218 6,055 502,784 50,065
1991 1991 1991 1991 1991 1991 1991 199	Unspecified Organizations Unspecified Organizations Unspecified Organizations Unspecified Organizations Unspecified Organizations Unspecified Organizations Unspecified Organizations Unspecified Organizations Unspecified Organizations Unspecified Organizations	0 0 0 0 0 0 0 0 0 0	Arts/Culture/Humanities Community/Civic Education Education Environment/WildTife Environment/WildTife Health/Human Services Health/Human Services Recreation/Leisure Activities	19,465 860,445 4,039 323,582 57,712 102,218 6,055 502,784 50,065 6,950
1991 1991 1991 1991 1991 1991 1991 199	Unspecified Organizations Unspecified Organizations	0 0 0 0 0 0 0 0 0 0 0 0	Arts/Culture/Humanities Community/Civic Community/Civic Education Education Environment/WildTife Environment/WildTife Health/Human Services Health/Human Services Recreation/Leisure Activities Unspecified Type	19,465 860,445 4,039 323,582 57,712 102,218 8,055 502,784 50,065 6,950 599,505
1991 1991 1991 1991 1991 1991 1991 199	Unspecified Organizations Unspecified Organizations		Arts/Culture/Humanities Community/Civic Education Education Environment/WildTife Environment/WildTife Health/Human Services Health/Human Services Recreation/Leleure Activities Unspecified Type Youth Development	19,465 860,445 4,039 333,582 57,712 102,218 6,055 502,784 50,065 6,950 6,950 589,505 133,208
1991 1991 1991 1991 1991 1991 1991 199	Unspecified Organizations Unspecified Organizations		Arts/Culture/Humanities Community/Civic Education Education Environment/Wildlife Environment/Wildlife Health/Human Services Health/Human Services	19,465 860,445 4,039 323,582 57,712 102,218 6,055 502,784 50,065 6,950 699,505 133,208 5,408
1991 1991 1991 1991 1991 1991 1991 199	Unspecified Organizations Unspecified Organizations	0 0 0 0 0 0 0 0 0 0 0 1	Arts/Culture/Humanities Community/Civic Education Education Environment/Wildlife Environment/Wildlife Health/Human Services Health/Human Services Recreation/Leleure Activities Unspecified Type Youth Development Youth Development Community/Civic	19,465 860,445 4,039 323,582 57,712 102,218 6,055 502,784 50,085 6,950 589,505 133,208 5,408 5,100
1991 1991 1991 1991 1991 1991 1991 199	Unspecified Organizations Unspecified Organizations Sth Anniversary of the Constitutional Convention Actfest	0 0 0 0 0 0 0 0 0 0 0 1 1	Arts/Culture/Humanities Community/Civic Education Education Environment/Wildlife Environment/Wildlife Environment/Wildlife Health/Human Services Health/Human Services Recreation/Leleure Activities Unspecified Type Youth Development Youth Development Community/Civic Arts/Culture/Humanities	19,465 860,445 4,039 323,582 57,712 102,218 6,055 502,784 50,065 6,950 589,505 133,208 5,408 5,100 1,000
1991 1991 1991 1991 1991 1991 1991 199	Unspecified Organizations Unspecified Organizations Asth Anniversary of the Constitutional Convention Actfeat Alasta Association for Computers in Education	0 0 0 0 0 0 0 0 0 0 0 1 1 1	Arts/Culture/Humanities Community/Civic Education Education Environment/WildTife Environment/WildTife Environment/WildTife Health/Human Services Health/Human Services Recreation/Leieure Activities Unspecified Type Youth Development Youth Development Community/Civic Arts/Culture/Humanities Education	19,465 860,445 4,039 323,582 57,712 102,218 6,055 502,784 50,065 6,950 569,505 133,208 5,408 5,100 1,000
1991 1991 1991 1991 1991 1991 1991 199	Unspecified Organizations Unspecified Organizations Advance Constitutional Convention Actfest Alasta Association for Computers in Education Assize Council on Economic Education	0 0 0 0 0 0 0 0 0 0 1 1 1 1	Arts/Culture/Humanities Community/Civic Education Education Environment/Wildfife Environment/Wildfife Health/Human Services Health/Human Services Health/Human Services Health/Human Services Health/Human Services Health/Human Services Health/Human Services Health/Human Services Health/Human Services Community/Civic Arts/Culture/Humanities Education Education	19,465 860,445 4,039 323,582 57,712 102,218 6,055 502,784 50,065 6,950 599,505 133,208 5,408 5,100 1,000 10,000 2,056
1991 1991 1991 1991 1991 1991 1991 199	Unspecified Organizations Unspecified Organizations Sight Anniversary of the Constitutional Convention Actfest Alaska Association for Computers in Education Alaska Council on Economic Education	0 0 0 0 0 0 0 0 0 0 0 1 1 1 1 1	Arts/Culture/Humanities Community/Civic Education Education Environment/Wildlife Environment/Wildlife Health/Human Services Health/Human Services Health/Human Services Health/Human Services Health/Human Services Health/Human Services Decreation/Leleure Activities Unspecified Type Youth Development Community/Civic Arts/Culture/Humanities Education Education	19,465 860,445 4,039 323,582 57,712 102,218 6,065 502,784 50,065 6,950 589,505 133,208 5,408 5,100 1,000 10,000
1991 1991 1991 1991 1991 1991 1991 199	Unspecified Organizations Unspecified Organizations Advance Council on Economic Education Advance Council on Economic Education Advance Council on Economic Education	0 0 0 0 0 0 0 0 0 0 0 0 1 1 1 1 1 1	Arts/Culture/Humanities Community/Civic Education Education Environment/Wildfife Environment/Wildfife Environment/Wildfife Health/Human Services Health/Human Services Health/Human Services Health/Human Services Health/Human Services Health/Human Services Health/Human Services Community/Civic Arts/Culture/Humanities Education Education Education	19,465 860,445 4,039 323,582 57,712 102,218 6,055 502,784 50,065 6,950 589,505 133,208 5,408 5,100 1,000 10,000 2,056 10,000 2,500
1991 1991 1991 1991 1991 1991 1991 199	Unspecified Organizations Unspecified Organizations Sisth Antiversary of the Constitutional Convention Actfest Alasta Association for Computers in Education Alaska Association for Education Alaska Council on Economic Education	0 0 0 0 0 0 0 0 0 0 1 1 1 1 1 1 1 1	Arta/Culture/Humanities Community/Civic Education Education Environment/WildTife Environment/WildTife Environment/WildTife Health/Human Services Health/Human Services Health/Human Services Health/Human Services Health/Human Services Health/Human Services Health/Human Services Health/Human Services Health/Human Services Health/Human Services Education Education Education Education	19,465 80,445 4,039 323,582 57,712 102,218 6,055 502,784 50,065 6,950 599,505 133,208 5,408 5,100 1,000 2,056 10,000 2,500
1991 1991 1991 1991 1991 1991 1991 199	Unspecified Organizations Unspecified Organizations Sisth Anniversary of the Constitutional Convention Actfest Alastic Association for Computers in Education Alasiz Council on Economic Education	0 0 0 0 0 0 0 0 0 1 1 1 1 1 1 1 1 1	Arts/Culture/Humanities Community/Civic Education Education Environment/Wildlife Environment/Wildlife Health/Human Services Health/Human Services Health/Human Services Health/Human Services Health/Human Services Health/Human Services Unspecified Type Youth Development Youth Development Community/Civic Arts/Culture/Humanities Education Education Education Education Education Education	19,465 860,445 4,039 323,582 57,712 102,218 6,055 502,784 50,065 6,950 599,505 133,208 5,408 5,100 1,000 10,000 2,056 10,000 2,056
1991 1991 1991 1991 1991 1991 1991 199	Unspecified Organizations Unspecified Organi	0 0 0 0 0 0 0 0 0 0 1 1 1 1 1 1 1 1 1 1	Arts/Culture/Humanities Community/Civic Education Education Environment/WildTife Environment/WildTife Health/Human Services Health/Human Services Health/Human Services Health/Human Services Health/Human Services Health/Human Services Health/Human Services Health/Humanities Unspecified Type Youth Development Community/Civic Arts/Culture/Humanities Education Education Education Education Education Education Environment/WildTife Environment/WildTife	19,465 860,445 4,039 323,582 57,712 102,218 6,055 502,784 50,085 6,950 589,505 133,208 5,408 5,100 1,000 10,000 2,056 10,000 2,500 200 12,000
1991 1991 1991 1991 1991 1991 1991 199	Unspecified Organizations Unspecified Organi	0 0 0 0 0 0 0 0 0 0 0 0 0 0 1 1 1 1 1 1	Arts/Culture/Humanities Community/Civic Education Education Environment/WildTife Environment/WildTife Health/Human Services Health/Human Services Health/H	19,465 840,445 4,039 333,582 57,712 102,218 6,055 502,784 50,065 6,950 133,208 5,408 5,100 10,000 2,056 10,000 2,500 200 12,000 78,500 3,000
1991 1991 1991 1991 1991 1991 1991 199	Unspecified Organizations Unspecified Organizations Sisth Antiversary of the Constitutional Convention Actfest Alasta Association for Computers in Education Alaska Association for Computers in Education Alaska Association for Education Alaska Council on Economic Relow Alaska Council Trout Unlimited Alaska Department of Fish and Game Research Fund Alaska Federation of Netives	0 0 0 0 0 0 0 0 0 0 1 1 1 1 1 1 1 1 1 1	Arta/Culture/Humanities Community/Civic Education Education Environment/WildTife Environment/WildTife Environment/WildTife Health/Human Services Health/Human Services Education Education Education Education Environment/WildTife Environment/WildTife Community/Civic	19,465 840,445 4,039 323,552 57,712 102,218 6,055 502,784 50,065 6,950 599,505 133,208 5,408 5,100 1,000 2,056 10,000 2,056 10,000 2,500 200 12,000 78,500 3,000 5,000
1991 1991 1991 1991 1991 1991 1991 199	Unspecified Organizations Unspecified Organizations Absize Council on Economic Education Absize Council on Economic Education Absize Council on Economic Education Absize Council on Economic Education Absize Council on Economic Baterston Absize Council on Organizations Absize Council on Economic Baterston Absize Council on Economic Baterston Absize Council on Economic Baterston Absize Council on Economic Baterston Absize Counci on Absize Absize Council on Ab	0 0 0 0 0 0 0 0 0 0 0 0 0 0 0 1 1 1 1 1	Arts/Culture/Humanities Community/Civic Education Education Environment/Wildlife Environment/Wildlife Health/Human Services Health/Human Services Health/Human Services Health/Human Services Health/Human Services Health/Human Services Health/Human Services Health/Human Services Health/Civic Arts/Culture/Humanities Education Education Education Education Education Education Education Environment/Wildlife Environment/Wildlife Environment/Wildlife Environment/Wildlife	19,465 860,445 4,039 323,582 57,712 102,218 6,055 502,784 50,065 6,950 599,505 133,208 5,408 5,100 1,000 10,000 2,056 10,000 2,056 10,000 2,000 12,000 78,500 3,000 5,000 13,000
1991 1991 1991 1991 1991 1991 1991 199	Unspecified Organizations Unspecified Organizations Sisth Anniversary of the Constitutional Convention Actifest Alaska Association for Computers in Education Alaska Council on Economic Education Alaska Faderation of Natives Alaska Health Fair Alaska Health Fair Alaska Health Fair	0 0 0 0 0 0 0 0 0 0 0 0 0 0 0 0 0 0 0	Arts/Culture/Humanities Community/Civic Education Education Education Environment/WildTife Environment/WildTife Health/Human Services Health/Human Services Health/Human Services Health/Human Services Recreation/Leleure Activities Unspecified Type Youth Development Community/Civic Arts/Culture/Humanities Education E	19,465 860,445 4,039 323,582 57,712 102,218 6,655 502,784 50,085 6,950 589,505 133,208 5,408 5,100 1,000 10,000 2,656 10,000 2,656 10,000 2,500 200 12,000 78,500 3,000 5,000
1991 1991 1991 1991 1991 1991 1991 199	Unspecified Organizations Unspecified Organizations Sisth Anniversary of the Constitutional Convention Actfest Alasta Association for Computers in Education Alasta Association for Computers in Education Alasta Council on Economic Reform Alasta Council on Economic Reform Alasta Council Trout Unlimited Alasta Education of Natives Alasta Federation of Natives Alasta Federation of Natives Alasta Humanities Fourm Alasta Lung Association	0 0 0 0 0 0 0 0 0 0 0 0 0 0 0 0 0 0 0	Arta/Culture/Humanities Community/Civic Education Education Environment/Wildfife Environment/Wildfife Environment/Wildfife Health/Human Services Health/Human Services Health/Human Services Health/Human Services Unspecified Type Youth Development Youth Development Youth Development Community/Civic Arts/Culture/Humanities Education Education Education Education Education Environment/Wildfife Environment/Wildfife Environment/Wildfife Environment/Wildfife Environment/Wildfife Environment/Wildfife Environment/Wildfife Environment/Wildfife Environment/Wildfife Environment/Wildfife Environment/Wildfife Environment/Wildfife Environment/Wildfife Environment/Wildfife Environment/Wildfife	19,465 860,445 4,039 323,582 57,712 102,218 6,055 502,784 50,065 6,950 133,208 5,408 5,100 1,000 2,056 10,000 2,500 200 12,000 78,500 3,000 5,000 15,000
1991 1991 1991 1991 1991 1991 1991 199	Unspecified Organizations Unspecified Organizations Atasia Hump Association Atasia Native Foundation	0 0 0 0 0 0 0 0 0 0 0 0 0 0 0 0 0 0 0	Arts/Culture/Humanities Community/Civic Education Education Environment/Wildfife Environment/Wildfife Environment/Wildfife Health/Human Services Health/Human Services Health/Human Services Health/Human Services Unspecified Type Youth Development Youth Development Community/Civic Arts/Culture/Humanities Education Health/Human Services	19,465 860,445 4,039 323,582 57,712 102,218 6,055 502,784 50,085 6,950 599,505 133,208 5,408 5,100 1,000 2,056 10,000 2,056 10,000 2,000 2,000 3,000 5,000 13,000 5,000 3,150 1,000
1991 1991 1991 1991 1991 1991 1991 199	Unspecified Organizations Unspecified Organizations Alasiza Health Fair Alasiza Health Fair Alasiza Lung Association Alasiza Public Radio Network	0 0 0 0 0 0 0 0 0 0 0 0 0 0 0 0 0 0 0	Arts/Culture/Humanities Community/Civic Education Education Education Environment/WildTife Environment/WildTife Health/Human Services Health/Human Services Health/Humanities Unspecified Type Youth Development Community/Civic Arts/Culture/Humanities Education Educati	19,465 840,445 4,039 333,582 57,712 102,218 6,055 502,784 50,065 6,950 133,208 5,408 5,100 1,000 2,056 10,000 2,056 10,000 2,500 200 12,000 78,500 3,000 5,000 13,000 5,000 15,000
1991 1991 1991 1991 1991 1991 1991 199	Unspecified Organizations Unspecified Organization Atasiz Council on Economic Education Atasiz Council on Economic Education Atasiz Council on Economic Education Atasiz Council on Economic Education Atasiz Department of Fish and Game Research Fund Atasiz Federation of Natives Atasiz Federation of Natives Atasiz Health Fair Atasiz Huminities Fourm Atasiz Lung Association Atasiz Native Foundation Atasiz Public Redio Network Atasiz Public Redio Network	0 0 0 0 0 0 0 0 0 0 0 0 0 0 0 0 0 0 0	Arts/Culture/Humanities Community/Civic Education Education Environment/Wildfife Environment/Wildfife Environment/Wildfife Health/Human Services Health/Human Services Health/Human Services Community/Civic Arts/Culture/Humanities Education Health/Human Services Education Health/Human Services	19,465 860,445 4,039 323,582 57,712 102,218 6,055 502,784 50,085 6,950 599,505 133,208 5,408 5,100 1,000 2,056 10,000 2,056 10,000 2,000 2,000 3,000 5,000 13,000 5,000 3,150 1,000
1991 1991 1991 1991 1991 1991 1991 199	Unspecified Organizations Unspecified Organizations Sth Anniversary of the Constitutional Convention Actfest Alasta Association for Computers in Education Alasta Association for Computers in Education Alasta Council on Economic Reform Alasta Council on Economic Reform Alasta Council Trout Unlimited Alasta Ducks Unlimited Alasta Federation of Natives Alasta Federation of Natives Alasta Lung Association Alasta Lung Association Alasta Public Racio Network Alasta Public Racio Network Alasta Science & Engineering Fair	0 0 0 0 0 0 0 0 0 0 0 0 0 0 0 0 0 0 0	Arts/Culture/Humanities Community/Civic Education Education Environment/Wildfife Environment/Wildfife Environment/Wildfife Health/Human Services Health/Human Services Health/Human Services Health/Human Services Health/Human Services Education Health/Human Services Education Health/Human Services Health/Human Services Arts/Culture/Humanities Arts/Culture/Humanities	19,465 800,445 4,039 323,552 57,712 102,218 6,055 502,784 50,065 6,950 599,505 133,208 5,408 5,100 1,000 2,056 10,000 2,056 10,000 2,056 10,000 2,000 12,000 78,500 3,000 5,000 15,000 15,000 15,000
1991 1991 1991 1991 1991 1991 1991 199	Unspecified Organizations Unspecified Organization Atasiz Council on Economic Education Atasiz Council on Economic Education Atasiz Council on Economic Education Atasiz Council on Economic Education Atasiz Department of Fish and Game Research Fund Atasiz Federation of Natives Atasiz Federation of Natives Atasiz Health Fair Atasiz Huminities Fourm Atasiz Lung Association Atasiz Native Foundation Atasiz Public Redio Network Atasiz Public Redio Network	0 0 0 0 0 0 0 0 0 0 0 0 0 0 0 0 0 0 0	Arta/Culture/Humanities Community/Civic Education Education Environment/WildTife Environment/WildTife Environment/WildTife Health/Human Services Health/Human Services Health/Human Services Health/Human Services Health/Human Services Education Environment/WildTife Community/Civic Community/Civic Health/Human Services Health/Human Services Health/Human Services	19,465 80,445 4,039 323,582 57,712 102,218 6,055 502,784 50,065 6,950 599,505 133,208 5,408 5,100 1,000 2,056 10,000 2,056 10,000 2,500 12,000 78,500 3,000 5,000 15,000 15,000
1991 1991 1991 1991 1991 1991 1991 199	Unspecified Organizations Unspecified Organizations Alasiza Council on Economic Education Alasiza Council on Economic Education Alasiza Council on Economic Education Alasiza Council on Economic Education Alasiza Department of Fish and Game Research Fund Alasiza Educin Unimited Alasiza Federation of Natives Alasiza Health Fisi Alasiza Health Fisi Alasiza Lung Association Alasiza Nublic Radio Network Alasiza Public Radio Network Alasiza Science & Engineering Fair Alasiza Science Teachers Association Alasiza State Chamber of Commerce/Annual Convention		Arta/Culture/Humanities Community/Civic Education Education Environment/Wildfife Environment/Wildfife Environment/Wildfife Health/Human Services Health/Human Services Health/Human Services Health/Human Services Health/Human Services Health/Humanities Education Environment/Wildfife Community/Civic Health/Human Services Health/Human Services Health/Human Services Health/Human Services Education Health/Human Services Education Education Education Education Health/Human Services Health/Human Services Education Education Education Education Education Environment/Wildfife Education Environment/Wildfife Community/Civic	19,465 860,445 4,039 323,582 57,712 102,218 6,055 502,784 50,065 6,950 133,208 5,408 5,100 1,000 2,056 10,000 2,500 200 12,000 78,500 3,000 5,000 15,000 15,000 2,500 2,500 1,000 15,000 10,000 15,000 10,000 1
1991 1991 1991 1991 1991 1991 1991 199	Unspecified Organizations Unspecified Organization Atasiz Council on Economic Education Atasiz Council on Economic Education Atasiz Council on Economic Education Atasiz Council on Economic Education Atasiz Ducis Unifimited Atasiz Council on Economic Education Atasiz Federation of Natives Atasiz Federation of Natives Atasiz Federation of Natives Atasiz Health Fair Atasiz Atary Foundation Atasiz Public Radio Network Atasiz Atary Federation Atasiz Science & Engineering Fair Atasiz Science & Engineering Fair Atasiz State Chamber of Commerce/Annual Convention Atasiz State Chamber of Commerce/Annual Convention	0 0 0 0 0 0 0 0 0 0 0 0 0 0 0 0 0 0 0	Arta/Culture/Humanities Community/Civic Education Education Environment/WildTife Environment/WildTife Environment/WildTife Health/Human Services Health/Human Services Health/Human Services Health/Human Services Health/Human Services Education Environment/WildTife Community/Civic Health/Human Services Health/Human Services Arts/Culture/Humanities Arts/Culture/Humanities Education Environment/WildTife Community/Civic Health/Human Services Health/Human Services Health/Human Services Arts/Culture/Humanities	19,465 800,445 4,039 323,582 57,712 102,218 6,055 502,784 50,065 6,950 599,505 133,208 5,408 5,100 1,000 2,056 10,000 2,056 10,000 12,000 78,500 3,000 5,000 15,000 15,000 15,000 15,000 2,500 8,500 15,000 10,000 15,000 10,0
1991 1991 1991 1991 1991 1991 1991 199	Unspecified Organizations Unspecified Organizations Sth Ansiversary of the Constitutional Convention Actfest Alasta Association for Computers in Education Alasta Council on Economic Reform Alasta Council on Natives Alasta Federation of Natives Alasta Federation of Natives Alasta Health Fair Alasta Autor Association Alasta Lung Alasociation Alasta Native Foundation Alasta Native Foundation Alasta Science Teachers Association Alasta Science Teachers Association Alasta State Federation of Commerce/Annual Convention Alasta State Science Teachers Association Alasta State Science Teachers Association Alasta State Science Teachers Association Alasta State Science Teachers Association Alasta State Science Teachers Association		Arts/Culture/Humanities Community/Civic Education Education Environment/Wildfife Environment/Wildfife Environment/Wildfife Environment/Wildfife Health/Human Services Health/Human Services Health/Human Services Health/Human Services Education Health/Human Services Health/Human Services Health/Human Services Arts/Culture/Humanities Arts/Culture/Humanities Education Environment/Wildfife Environment/Wildfife Environment/Wildfife Environment/Wildfife Environment/Wildfife Environment/Wildfife Environment/Wildfife Environment/Wildfife	19,465 800,445 4,039 323,552 57,712 102,218 6,055 502,784 50,065 6,950 599,505 133,208 5,408 5,100 1,000 10,000 2,056 10,000 2,056 10,000 2,056 10,000 3,000 5,000 15,000 15,000 15,000 15,000 15,000 15,000 15,000 3,150 1,000 15,000 3,150 1,000 15,000 3,000 15,000 10,000 15,000 10,000 15,000 10,000
1991 1991 1991 1991 1991 1991 1991 199	Unspecified Organizations Unspecified Organizations Alasiza Council on Economic Education Alasiza Department of Fish and Game Research Fund Alasiza Federation of Natives Alasiza Federation of Natives Alasiza Federation of Natives Alasiza Hump Association Alasiza Native Foundation Alasiza Native Foundation Alasiza Science Teachers Association Alasiza Science Teachers Association Alasiza Science Teachers Association Alasiza State Chamber of Commerce/Annual Convention Alasiza Youth Besketball Association		Arts/Culture/Humanities Community/Civic Education Education Environment/Wildfife Environment/Wildfife Environment/Wildfife Health/Human Services Health/Human Services Health/Human Services Health/Human Services Education Health/Human Services Education Health/Human Services Education E	19,465 860,445 4,039 323,582 57,712 102,218 6,055 502,784 50,085 6,950 599,505 133,208 5,408 5,100 1,000 10,000 2,056 10,000 2,056 10,000 2,000 78,500 3,000 5,000 10,000 10,
1991 1991 1991 1991 1991 1991 1991 199	Unspecified Organizations Unspecified Organizations Atasiz Council on Economic Education Atasiz Council on Institues Atasiz Health Fair Atasiz Federation of Natives Atasiz Health Fair Atasiz Health Fair Atasiz Health Fair Atasiz Nublic Radio Network Atasiz State Chamber of Commerce/Annual Convention Atasiz State Chamber of Commerce/Annual Convention Atasiz State Federation of Garden Clube Atasiz Worth Education Atasiz Youth Education Atasiz Youth Leadership Seminars		Arta/Culture/Humanities Community/Civic Education Education Environment/Wildfife Environment/Wildfife Environment/Wildfife Health/Human Services Health/Human Services Health/Human Services Health/Human Services Health/Human Services Health/Human Services Education Environment/Wildfife Environment/Wildfife Community/Civic Community/Civic Health/Human Services Health/Human Services Health/Human Services Health/Human Services Health/Human Services Health/Human Services Education Health/Human Services Health/Human Services Education Environment/Wildfife Community/Civic Environment/Wildfife Recreation/Leisure Activities Health/Human Services	19,465 860,445 4,039 323,582 57,712 102,218 6,055 502,784 50,085 6,950 599,505 133,208 5,408 5,100 1,000 2,056 10,000 2,500 200 12,000 78,500 3,000 5,000 15,000 3,150 1,000 15,000 2,500 8,500 1,000 15,000 15,000 15,000 15,000 15,000 15,000 1,000
1991 1991 1991 1991 1991 1991 1991 199	Unspecified Organizations Unspecified Organizations Sisth Antiversary of the Constitutional Convention Actfest Alasta Association for Computers in Education Alasia Council on Economic Education Alasia Public Reconsition Alasia Public Reconsition Alasia Federation of Natives Alasia Federation of Natives Alasia Lung Association Alasia Lung Association Alasia State Federation Economic Alasia State Chamber of Commerce/Annual Convention Alasia State Federation of Commerce/Annual Convention Alasia Youth Besketball Association Alasia Youth Besketball Association Alasia Youth Besketball Association Alasia Youth Besketball Association Alasia Youth Besketball Association	0 0 0 0 0 0 0 0 0 0 0 0 0 0 0 0 0 0 0	Arta/Culture/Humanities Community/Civic Education Education Environment/Wildlife Environment/Wildlife Environment/Wildlife Health/Human Services Health/Human Services Health/Human Services Health/Human Services Health/Human Services Education Environment/Wildlife Community/Civic Health/Human Services Arta/Culture/Humanities Arta/Culture/Humanities Education Ervironment/Wildlife Community/Civic Environment/Wildlife Recreation/Leisure Activities Recreation/Leisure Activities Recreation/Leisure Activities Recreation/Leisure Activities Recreation/Leisure Activities Recreation/Leisure Activities Recreation/Leisure Activities Recreation/Leisure Activities Recreation/Leisure Activities	19,465 800,445 4,039 323,582 57,712 102,218 6,055 502,784 50,065 6,950 599,505 133,208 5,408 5,100 1,000 2,056 10,000 2,056 10,000 2,056 10,000 78,500 3,000 15,000 10,000 10,000 15,000 10,000 15,000 15,000 15,000 15,000 15,000 15,000 10
1991 1991 1991 1991 1991 1991 1991 199	Unspecified Organizations Unspecified Organizations Alasiza Council on Economic Education Alasiza Federation of Natives Alasiza Federation of Natives Alasiza Federation of Natives Alasiza Heath Fair Alasiza Native Foundation Alasiza Native Foundation Alasiza Native Foundation Alasiza State Federation of Commerce/Annual Convention Alasiza State StateOrganization Alasiza Women's Pau Alasiza Women's Pau Alasiza Chamber of Commerce/Annual Convention Alasiza Wome		Arts/Culture/Humanities Community/Civic Education Education Environment/Wildfife Environment/Wildfife Environment/Wildfife Health/Human Services Health/Human Services Health/Human Services Health/Human Services Health/Human Services Health/Human Services Education Health/Human Services Health/Human Services Health/Human Services Health/Human Services Health/Human Services Health/Human Services Education Environment/Wildfife Community/Civic Health/Human Services Health/Human Services Health/Human Services Health/Human Services Arts/Culture/Humanities Arts/Culture/Humanities Education Environment/Wildfife Recreation/Leisure Activities Recreation/Leisure Activities Recreation/Leisure Activities Recreation/Leisure Activities	19,465 800,445 4,039 323,552 57,712 102,218 6,055 502,784 50,065 6,950 599,505 133,208 5,408 5,100 1,000 10,000 2,056 10,000 2,056 10,000 2,056 10,000 3,000 5,000 10,000 10,
1991 1991 1991 1991 1991 1991 1991 199	Unspecified Organizations Unspecified Organizations Atasiza Councel on Economic Education Atasiza Councel on Economic Education Atasiza Councel on Economic Education Atasiza Councel on Economic Education Atasiza Department of Fish and Game Research Fund Atasiza Department of Fish and Game Research Fund Atasiza Health Fair Atasiza Health Fair Atasiza Health Fair Atasiza Health Fair Atasiza Health Fair Atasiza Health Fair Atasiza Public Radio Network Atasiza Public Radio Network Atasiza Public Radio Network Atasiza Science & Engineering Fair Atasiza Science & Engineering Fair Atasiza Science & Engineering Fair Atasiza Science Tachers Atasociation Atasiza State Chamber of Commerce/Annual Convention Atasiza Youth Leedership Seminars American Legion Baseball Tournament Program American Bair Cross		Arta/Culture/Humanities Community/Civic Education Education Environment/Wildfife Environment/Wildfife Environment/Wildfife Youth Development Community/Civic Arta/Culture/Humanities Education Health/Human Services Health/Human Services Education Environment/Wildfife Environment/Wildfife Environment/Wildfife Environment/Wildfife Recreation/Leisure Activities Flaceation/Leisure Activities Flaceation/Leisure Activities Flaceation/Leisure Activities Flaceation/Leisure Activities Health/Human Services	19,465 840,445 4,039 333,582 57,712 102,218 6,055 502,784 50,065 6,950 133,208 5,408 5,100 1,000 2,056 10,000 2,056 10,000 12,000 78,500 3,000 5,000 13,000 5,000 15,000 15,000 2,500 6,950 13,000 5,000 15,000 15,000 15,000 15,000 15,000 1,00
1991 1991 1991 1991 1991 1991 1991 199	Unspecified Organizations Unspecified Organizations Ausita Council on Economic Education Ausita Council on Economic Education Ausita Council on Economic Education Ausita Council on Economic Education Ausita Department of Fish and Game Research Fund Ausita Ducks Unfimited Ausita Federation of Natives Ausita Eucle Ausion Ausita Lung Association Ausita Native Foundation Ausita State Chamber of Commerce/Annual Convention Ausita State Chamber of Commerce/Annual Convention Ausita State Federation of Garden Clubs Ausita Women's Run Ausita Youth Easteabal Association Ausita Counce Society/Ausita Chapter American Legion Basebal Tournament Program American Red Cross Big Brothera/Big Sisters of America		Arta/Culture/Humanities Community/Civic Education Education Environment/Wildfife Environment/Wildfife Environment/Wildfife Environment/Wildfife Youth Development Youth Development Community/Civic Arta/Culture/Humanities Education Education Education Education Education Education Education Education Education Education Education Education Education Education Education Education Education Education Environment/Wildfife Environment/Wildfife Community/Civic Community/Civic Health/Human Services Health/Human Services Health/Human Services Health/Human Services Health/Human Services Health/Human Services Health/Human Services Health/Human Services Health/Human Services Health/Human Services Education Environment/Wildfife Recreation/Leisure Activities Recreation/Leisure Activities Recreation/Leisure Activities Health/Human Services Health/Human Services Health/Human Services	19,465 800,445 4,039 323,582 57,712 102,218 6,055 502,784 50,065 6,950 599,505 133,208 5,408 5,100 1,000 2,056 10,000 2,500 2,000 12,000 78,500 3,000 5,000 15,000 15,000 2,500 0,100 15,000 15,000 15,000 15,000 15,000 10,000 1,000 2,500 1,000 1,000 1,000 2,500 1,000 1,000 1,000 1,000 2,500 1,000 2,500 2,500 1,000 1,000 2,500 2,500 2,500 1,000 1,000 2,500 2,500 2,500 2,500 1,000 1,000 2,000 1,00
1991 1991 1991 1991 1991 1991 1991 199	Unspecified Organizations Unspecified Organizations Alaska Council on Economic Education Alaska Federation of Natives Alaska Federation of Natives Alaska Health Fair Alaska Federation of Natives Alaska Health Fair Alaska Federation of Natives Alaska Public Radio Network Alaska Public Radio Network Alaska Public Radio Network Alaska State Federation of Commerce/Annual Convention Alaska State Chamber of Commerce/Annual Convention Alaska State Chamber of Commerce/Annual Convention Alaska Youth Besketball Association Alaska Youth Dedership Seminars American Carcor Society/Alaska		Arta/Culture/Humanities Community/Civic Education Education Environment/Wildfife Environment/Wildfife Environment/Wildfife Health/Human Services Health/Human Services Health/Human Services Health/Human Services Health/Human Services Education Health/Human Services Arta/Culture/Humanities Arta/Culture/Humanities Education Environment/Wildfife Community/Civic Environment/Wildfife Community/Civic Environment/Wildfife Recreation/Leisure Activities Health/Human Services Recreation/Leisure Activities Health/Human Services	19,465 800,445 4,039 323,552 57,712 102,218 6,055 502,784 50,065 6,950 599,505 133,208 5,408 5,100 1,000 2,056 10,000 2,056 10,000 2,056 10,000 2,000 15,000 10,000 1,000 10,
1991 1991 1991 1991 1991 1991 1991 199	Unspecified Organizations Unspecified Organizations Sisth Anniversary of the Constitutional Convention Actient Aasta Association for Computers in Education Alaska Council on Economic Education Alaska Education of Natives Alaska Federation of Natives Alaska Federation of Natives Alaska Federation of Natives Alaska Federation of Natives Alaska Public Radio Network Alaska State Foundation Alaska State Federation of Commerce/Annual Convention Alaska State Federation of Gormerce/Annual Convention Alaska State Federation of Garden Clubs Alaska Women's Faun Alaska Youth Besketball Association Alaska Youth Besketball As		Arta/Culture/Humanities Community/Civic Education Education Environment/Wildlife Environment/Wildlife Environment/Wildlife Health/Human Services Health/Human Services Health/Human Services Health/Human Services Health/Human Services Health/Human Services Education Education Education Education Education Education Education Education Education Education Education Education Education Education Education Education Education Education Education Health/Human Services Health/Human Services Health/Human Services Health/Human Services Arts/Culture/Humanities Arts/Culture/Humanities Education Environment/Wildlife Environment/Wildlife Environment/Wildlife Education Education Education Health/Human Services Health/Human Services	19,465 800,445 4,039 323,552 57,712 102,218 6,055 502,784 50,065 6,950 599,505 133,208 5,408 5,100 1,000 10,000 2,056 10,000 2,056 10,000 2,056 10,000 3,000 5,000 10,000 1,000
1991 1991 1991 1991 1991 1991 1991 199	Unspecified Organizations Unspecified Organizations Alaska Council on Economic Education Alaska Federation of Natives Alaska Federation of Natives Alaska Health Fair Alaska Federation of Natives Alaska Health Fair Alaska Federation of Natives Alaska Public Radio Network Alaska Public Radio Network Alaska Public Radio Network Alaska State Federation of Commerce/Annual Convention Alaska State Chamber of Commerce/Annual Convention Alaska State Chamber of Commerce/Annual Convention Alaska Youth Besketball Association Alaska Youth Dedership Seminars American Carcor Society/Alaska		Arta/Culture/Humanities Community/Civic Education Education Environment/Wildfife Environment/Wildfife Environment/Wildfife Health/Human Services Health/Human Services Health/Human Services Health/Human Services Health/Human Services Education Health/Human Services Arta/Culture/Humanities Arta/Culture/Humanities Education Environment/Wildfife Community/Civic Environment/Wildfife Community/Civic Environment/Wildfife Recreation/Leisure Activities Health/Human Services Recreation/Leisure Activities Health/Human Services	19,465 800,445 4,039 323,552 57,712 102,218 6,055 502,784 50,065 6,950 599,505 133,208 5,408 5,100 1,000 2,056 10,000 2,056 10,000 2,056 10,000 2,000 15,000 10,000 1,000 10,

4

,

4

ł

Ţ

İ

۲

ĩ

emailing the stand of the stand of the stand of the standard o

лөөд

009'61

5'000

3'200

000'01

7,500

000.01

0**00'l**

3'200

000'01

S2'000

12'000

3'000

000'05

000's

S2'000

580

000'

52'000

2,500

15,000

520

00Z

000'1

2'000 2'300 520

3'000

000'S

17,500

520

000'\$

000'89

3'000

000'01

1,500

30,000

000'0E

000'1

50'000

100

3'000

000'Z

000'L

3'000

000'L

520

000'9

000'01

000'09

12'000

3,000

000'09

500

009

520

001,75

2,500

0**00'9**

000'09

000'09

3'200

14'542

000'09

000'51

150'000

0001

000'09

000'9

000'S

000'1

000'L

1'200

000'5

546'7

000'9

000'9

000'0+

000'L

200

100

001

notesuba	5	notebruo? Yierd. egenorban	1661
Community/Chvic	5	toolory coard child equivorant	1661
Recretion Celevie Activities	3	notebosen yexber egenorban	1861
eetinsmuH\eruftuO\enA	3	Security to terdeal against	1661
settinsmuH/enutle/	3	Anchorage Feedbard of Music	1661
eetinsmuH/enthuO/enA	5	Anchorage Featival of Music	1661
COMMUNITY/Civic	5	Anchorage Economic Development Corporation	1661
Health Human Services	5	rodrigien of rodrigien/even yied egenorany	1661
etiibiiW/nemnorive3	ž	Anchorage Creek Cleanup	1661
settinemuh/erutiu//artA	ž	Anchorage Concert Association	1661
settinemuh/eruties	ž	Anchorage Concert Association	1661
		Anchorage Committy Mich	
Services	5		1661
Heelity Human Services	2	Anthrough Community MACA	1661
settinsmuff/enutiv//anA	3	Anchorage Community Theatra	1661
Education	3	toelorg SZIMecremmo to redmento egenotronA	1661
Community/Civic	z	Mange Chember of Commonways, P.A. Program	1661
ettibutwinemnotivn3	3	Anchorage Chamber of Commerce Spring Clean-Up	1661
Community/Civic	. 3	sciences of Common to redmark economy	1661
ascived namufivitiash	3	Anchorage Center for Families	1661
sections namurivities!	3	selling to reproduce the selling of	1661
ettibilWitnemnothva3	3	Visios notional egrotoma	1661
Heelih/Human Services	3	enclaritelimitical testinuloy to noteloosea egenotional	1661
Health Human Services	5	American Fied Cross	1661
Health Human Services	z	American Cancer Society/Anchorage Chapter	1661
Recretion Colors Activities	ž	sevitsment enda	1661
Hecresson Leisure Activities	z	sevitsment ender	1001
selfivita erusie Anoliseraen	2	-	
Environment/Wildine Activities	3 5		1661
		Algorithms for Light Prevention and Recycling	1661
	2	Charles and the neuronany states and the states	1661
ettibii/W/Inemnorityn3	2	Control on the restance of the	1661
embilWinemnontee	5	Assistants for Litter Prevention and Recycling	1661
Health fuman Services	3	noteboseA constrieeA 201A natariA	1661
embilivv/memootiva3	3	COX EXERT	1661
e ilibilW\fnemnorivn3	5	COZ EXCENT	1661
Community/Chic	3	RonuoD stistik bhow sissik	1661
eetinsmutheruthOvanA	3	many to ensent master	1661
Recreation/Leleure Activities	3	need noval-notebosed prices bue god beld misely	1661
Recreation Advites	3	Alasica Sid Education Foundation	1661
Education	5	Alana Pacific University	1661
Education	z	VIRIAVIN SINCE EXCENT	1661
eetinsmuH/erutivO/anA	z	Xief egement evident exists	1061
Educetion	z		1661
		Alseks Mineral & Energy Resource Education	
HORINHUMAN Services	5	noBaloosaA Allaohi isinghi axissiA	1661
eeitinsmuHteruthOtenA	5	refearly toirub stastA	1661
sections nemutivities!	5	Alastar Foster Grandparent/Senior Companion	1661
eetinsmuH/eruthO/shA	5	Other Invited Astal	1661
eetinamuH/enuteO/anA	2	Visita Dance Company	1661
sectors namufivities!	5	Alaska Coefficient for the Homeless	1661
sections nemultivities!	Z	Sections Services	1661
sections namufivities!	2	Alastra Children's Services	1661
eelinemuH/erufluO/strA	2	Alsoin Conter for the Performing Arts	1661
eeliinsmuH/eruhuO/shA	2	Alasia Center for the Performing Arts	1661
eellinsmuHvenutien	z	Abolia Center for the Performing Arts	1661
Community/Chvic	z	Anata Black Caucus/Solidarity Day	1661
embitWinemoor	z	Abate Avian Research and Rehabilitation Center	1661
	2		
			1661
Heelihituman Services	5	eigmeT entrits siteA iA	1661
sectors nemutivities	5	etenta accord	1661
econes nemutivities	3	Abused Women's Aid In Crisis	1661
Heelih Auman Services	L.	Women in Criste and Counseling Assistance-Rural Outreach	1661
eettinsmuHteruttoStanA	L	Very Special Arts Alaska	1661
eqeT beittoeqanU	L L	encitazinegio befficeqanU	1661
Community/Civic	L L	enotazinagnO befficeqanU	1661
Education	L L	notisbruo-1 obsidita - stasla to yfistevinu	1661
Recreation Activities	L	(0001\$ tebru) agintatoanog2 maeT ebiwetat2	1661
Recreation/Leisure Activities	L L	extents - exigmy(O telbeq2	1661
eeolves namutivillaeti	L	ALLIN UODBATES	1661
uogeonpg	L	Principals' Scholarship Program	1661
empliwinemroniva3	i.	Nature Conservey of Alexan	1661
Environment/wijdite	Ĺ	Mature Conservancy of Alasta	1661
ellibiWinemnotyn3		etuiten saemebilik lenoitak	1661
selivites Activities	i	Netional Precision Strating Championships	
	ь 1	Visioo8 notional landian	1661
Environment/Wildille			1661
Services	•	CUR EVEL RESIDERA YOQUARA SECONDARY	1661
Education	L	Strucouten	1661
Community/Civic	L	nation i stall	1661
Education	L	Literacy Council of Maska	1661
entronment/Wildlife	L	La Ruta Maya Conservation Foundation	1661
Recreation Activities	L	estimmed fan Committee	1661
Recreation Activities	L	eatimmed hart boatin	1661
sections nemutivities	L	Heelth Fair, Inc.	1661
COMMUNITY/CINIC	i	Covernor's Volunieer Awards	1661
Community/Civic	L	Governor's Amutal Picnic	1661
Heath/Human Services	i	Example to share book	1001
Heath Human Services	i	Extract to Area Book	1661
Healthy Bervices	i	Food Bank of Alaska	1661
eilibiiwinemnoniva3		Ecological Economics of Alexis	
	L L	area Economics to summer and the summer of t	1661
Silloli Wildille			1661
Education	Ļ	Cook Intel Hegion Inc. Scholarship Fund	1661
Education	L	Close-Up Foundation	1661
eqyT\noi!szinsg?O	uojõey	emañhrottazinagro	Yeer

eqvivoitazinageO noigen

1nuemA 000,8 002,5 000,2 000,2 000,21 000,21 000,21

Year	Organization/Name	Region	Organization/Type	Amount
1991 1991	Anchorage Library Foundation	2 2	Education Education	1,000 11,600
1991	Anchorage Literacy Project Anchorage Literacy Project	2	Education	10,000
1991	Anchorage Literacy Project	2	Education	100
1991	Anchorage Museum Association	2	Arts/Culture/Humanities	1,000
1991 1991	Anchorage Museum Association	2	Arts/Culture/Humanities Arts/Culture/Humanities	500 25.000
1991	Anchorage Museum of History and Art Anchorage Museum of History and Art	2	Arts/Culture/Humanities	10,000
1991	Anchorage Musical Theatre	2	Arts/Culture/Humanities	1,500
1991	Anchorage Neighborhood Housing Services	2	Community/Civic	500
1991	Anchorage Opera Association	2 2	Arts/Culture/Humanities	20,000
1991 1991	Anchorage Opera Association Anchorage Rescue Mission	2	Arts/Culture/Humanities Health/Human Services	15,000 300
1991	Anchorage Senior Center - Blind and Deaf Adults	2	Health/Human Services	260
1991	Anchorage Symphony Orchestra	2	Arts/Culture/Humanities	18,00 0
1991	Anchorage Symphony Orchestra	2	Arts/Culture/Humanities	10,000
1991 1991	Anchorage Symphony Orchestra Anchorage Women's Club	2	Arts/Culture/Humanities Community/Civic	500 1.000
1991	Association for Retarded Citizens of Anchorage	2	Heelth/Human Services	5,000
1991	Ballet Alaska	2	Arts/Culture/Humanities	3,000
1991	Bean's Cale and Outreach Center	2	Health/Human Services	5,750
1991	Bean's Cale and Outreach Center	2	Health/Human Services	500
1991 1991	Big Brothers/ Big Sisters of Anchorage Bird Treatment and Learning Center	2	Youth Development Environment/Wildlife	2,750 50,00 0
1991	Boy Scouts of America - Anchorage	2	Youth Development	2,000
1991	Boy Scouts of America, Western Alaska Council	2	Youth Development	10,000
1991	Boys and Girls Club of Alaska	2	Youth Development	4,000
1991 1991	Boys and Girls Club of Alaska Boys and Cirls Club of Alaska	2 2	Youth Development Youth Development	1,000
1991	Boys and Girls Club of Anchorage Boys and Girls Club of Anchorage	2	Youth Development	40,000 10,000
1991	Brother Francis Shelter	2	Health/Human Services	1,500
1991	Camp Fire Alaska Council	2	Youth Development	47,500
1991	Cetholic Social Services	2	Heelih/Human Services	2,000
1991 1991	Challenge Alaska Challenge Alaska	2 2	Recreation/Leisure Activities Recreation/Leisure Activities	3,000 1,750
1991	Child Care Connection Inc. (Anchorage)	2	Hasilh/Human Services	1,000
1991	Children's Mirscle Network Telethon	2	Heatth/Human Services	250
1991	Chugiak Junior Dog Mushera	2	Recreation/Leisure Activities	100
1991	Chuglak/Eagle River Chamber of Commerce	2	Community/CMic	1,500
1991 1991	Clare House (Anchorage) Consumer Credit Counseling Service of Alaska	2 2	Health/Human Services Health/Human Services	10,000 1,000
1991	Covenant House Alaska	2	Health/Human Services	20.000
1991	Covenant House Alaska	2	Heelth/Human Services	30,000
1991	Devid Douthit Memorial Fund	2	Health/Human Services	1,000
1991 1991	Detta Sigma Theta Sorority Girl Scouts of America, Anchorage	2	Education Youth Development	1,000 2,000
1991	Girl Scouts of America, Sustina Council	2	Youth Development	3,500
1991	Hilltop Ski Area	2	Recreation/Leisure Activities	200
1991	Hope Cottages	2	Health/Human Services	10,000
1991 1991	Hope Cottagee Poster/Essay Contest Hospice of Anchorage	2 2	Health/Human Services Nealth/Human Services	1,500 2,500
1991	Hospice of Anchorage	2	Health/Human Services	6,000
1991	I Care Patients Network	2	Health/Human Services	1,000
1991	t Care Padents Network	2	Health/Human Services	1,000
1991 1991	Imaginarium	2	Education	40,000
1991	Imaginarium Jesse L. Cerr Charity Fund Golf Tournament	2 2	Education Community/Civic	12,000 1,000
1991	Junior Achievement of Alaska	2	Youth Development	30,000
1991	Junior Achievement of Alaska	2	Youth Development	3,000
1991	Junior Achievement of Alaska	2	Youth Development	500
1991		2	Arts/Culture/Humanities	40,000
1991 1991	KARM KARM	2 2	Arts/Culture/Humanities Arts/Culture/Humanities	50,000 12,054
1991	KAKM	2	Arts/Culture/Humanities	25,000
1991	KSKA	2	Arts/Culture/Humanities	5,450
1991	KSKA Latin Music Faatival	2	Arts/Culture/Humanities	5,000
1991 1991	Lash Music Feetval Leadership Experience - Community Schools	2 2	Arts/Culturs/Humanities Education	10,000 8,200
1991	Nertin Luther King Jr. Center for Norviolent Social Change	2	Community/Civic	5,000
1991	Martin Luther King Jr. Foundation of Alaska	2	Community/Civic	1,000
1991	Martin Luther King Jr. Foundation of Alaska	2	Community/Civic	100
1991 1991	McCauley Manor Music Machine	2 2	Health/Human Services Arts/Cultura/Humanities	9,000 5,000
1991	Music Machine	2	Anta/Culture/Humanitiee	5,000
1991	Mustang Hockey Association	2	Recreation/Leisure Activities	500
1991	NAACP Special Contributions Fund, AK	2	Community/Civic	1,000
1991	Operation Releigh	2	Youth Development	3,000
1991 1991	Our Lady of Compassion Nursing Home Pacific Legal Foundation	2 2	Health/Human Services Community/Civic	500 2,500
1991	Providence Health Care Foundation	2	Health/Human Services	5,000
1991	Providence Health Care Foundation	2	Health/Human Services	10,000
1991	Selvation Army	2	Health/Human Services	1.000
1991 1991	Science Fair Southcentral Counseling/Compeer	2	Education Health/Human Services	2,500 4,000
1991	Sourcentral Counseling/Compeen Special Needs Day Care	2	Heath/Human Services	4,000
1991	Special Olympics - Alaska	2	Recreation/Leisure Activities	100
1991	U. S. Forest Service Glacler Ranger	2	Environment/Wildlife	25,000
1991 1991	United Way of Anchorage United Way of Anchorage	2	Heelth/Human Services Heelth/Human Services	763 345.000
1991	United Way of Anchorage	2	Health/Human Services	345,000
	· -• · · ·•-	-		
Appendix	Page 58		McDowe	li Group, Inc.

Year	Organization/Name	Region	Organization/Type	Amount
1991	University of Aleska Anchorage - Great Alaska Shootout	2	Recreation/Leisure Activities	10,000
1991	Visual Arts Center of Alaska	2	Arts/Culture/Humanities	5,000
1991	Volunteers of America	2	Health/Human Services	5,500
1991	Volunteers of America	2	Health/Human Services	2,000
1991	Youth Crime Prevention Education Committee	2	Education	2,000
1991	YWCA of Anchorage, Women of Achievement Awards	2	Community/Civic	10,000
1991	Alaska Foster Paranta Association	3	Heelth/Human Services	100
1991	Augustine's Artista	3	Arts/Culture/Humanities	1,000
1991	Boy Scouts of America - Kenai	3	Youth Development	300
1991	Boys and Girls Club of the Konai Peninsula	3	Youth Development	4,000
1991	Boys and Girls Club of the Kenal Peninsula	3	Youth Development	10,000
1991	Boys and Girls Club of the Kenal Peninsula	3	Youth Development	15,000
1991	Camp Fire, Alaska Council	3	Youth Development	200
1991	Chellenge Alaska	3	Recreation/Leisure Activities	250
1991	City of Hope	3	Community/Civic	1,000
1991	DARE - Central Peninsula Crime Stoppers	3	Community/Civic	2,000
1991	Frontier Training Center	3	Education	1,600
1991	Homer Council on the Arts	3	Arts/Culture/Humanities	1,000
1991	Homar Council on the Arts	3	Arts/Culture/Humanities Environment/Wildlife	2,000 2,000
1991	Homer Society of Natural History	3		
1991	Hospice of Central Península	3	HealtvHuman Services HealtvHuman Services	2,500 2,500
1991	Hospice of Homer	3	Health/Human Services	2,500
1991	Hospice of Homer	3 3	Community/Civic	2,000
1991	Internship Program for Alaska Junior Achievament of Alaska	3	Youth Development	300
1991 1991	Kechemak Bay Heritage Land Trust	3	Environment/Wildtile	2,500
1991	KDLL - Alaska Public Radio	3	Arts/Cutture/Humanities	2,500
1991	Kenai Peninsula Food Bank	3	Health/Human Services	20,000
1991	Kenai Peninsula Food Bank	3	Health/Human Services	5,000
1991	Kenai Peninsula Food Bank	3	Health/Human Services	1,000
1991	Kenai Penninsula United Way	3	Health/Human Services	5,000
1991	Kenai Panninsula United Way	3	Health/Human Services	2,000
1991	Kenai Senior Connection	3	Healty/Human Services	3.000
1991	Kensi/Soldoina Women's Resource Center	- 3	Health/Human Services	2,500
1991	March of Dimes	3	Health/Human Services	250
1991	People Court	3	Health/Human Services	18.000
1991	Pier One Theatre- Homer	3	Arts/Culture/Humanities	1,000
1991	Plar One Theatre-Homer	3	Arts/Culture/Humanities	1,000
1991	Soldotna Area Senior Citizens, Inc.	3	Health/Human Services	2.000
1991	Soldoina Silver Salmon Derby	3	Community/Civic	5,000
1991	South Peninsula Womens Services, Inc.		Health/Human Services	2,500
1991	Special Olympics - Central Peninsula	3	Recreation/Leisure Activities	1.000
1991	Women's Resource and Crisis Center	3	Health/Human Services	2.000
1991	Alaska Arts Southeast	4	Arts/Cutture/Humanities	5.000
1991	Aleaka Arts Southeast	4	Arts/Culture/Humanities	2,000
1991	Alaska Raptor Rehabilitation Center	.4	Environment/Wildlife	25,000
1991	Algeira Trout Unlimited - Sitica	. 4	Environment/Wikilite	5,000
1991	Allance for Juneau's Future	4	Community/Civic	1,000
1991	Big Brothers/Big Sisters of Juneau	4	Youth Development	3,000
1991	Big Brothers/Big Sisters of Ketchikan	4	Youth Development	2,000
1991	Friends of the Alaska State Museum	4	Arts/Culture/Humanities	3,000
1991	Gestineau Human Services Corporation	4	Health/Human Services	2,000
1991	Glory Hole - Juneau	4	Health/Human Services	10,000
1991	Haines Arts Council, Inc.	4	Arts/Culture/Humanities	2,000
1991	Haines Senior Cilizens, Inc.	4	Health/Human Services	2,000
1991	Hospice of Juneau	4	Health/Human Services	2,500
1991	Hospice of Juneau	4	Health/Human Services	2,000
1991	Juneau Arts & Humanities Council	4	Arts/Culture/Humanities	7,000
1991	Juneau Arts & Humanities Council	4	Arts/Culture/Humanitiea	5,000
1991	Juneau Jazz and Classics	4	Arts/Culture/Humanities	6,550
1991	Juneau Jazz and Classics	4	Arts/Culturs/Humanities	4,000
1991	Juneau Lyric Opera	4	Arts/Culture/Humanities	1,500
1991	Juneau Lyric Opera	4	Arta/Cultura/Humanities	500
1991	Juneau School District	4	Education	1,000
1991	Juneau Symphony	4	Arts/Culture/Humanities	1,000
1991	Juneau Symphony	4	Arts/Culture/Humanities	1,000
1991	Ketchikan Homeless Committee	4	Health/Human Services	500
1991	Ketchikan Youth Services	4	Health/Human Services Arts/Cultura/Humanities	4,500
1991	KTOO	•		3,000
1991 1991	KTOO Perseverance Theatre	4	Arts/Culture/Humanities Arts/Culture/Humanities	4,600 1,000
			Heeliiv/Human Services	
1991	REACH	4		5,000
1991	REACH Other Revenues Marsin Easthand		Healit/Human Services Arts/Culture/Humanities	2,000
1991	Sitika Summer Music Festival Sitika Summer Music Festival	•	Arts/Culture/Humanities	4,400 250
1991		-	Arts/Culture/Humanities	2,000
1991 1991	Sitica Summer Writers Symposium Sitica Teen Resource Center		Youth Development	2,000
1991	Siticane Against Family Violence		Heelih/Human Services	2,500
1991	Sittens Against Family Violence		HealityHuman Services	2,500
1991	Southeast Aleska Guidance Association	-	Youth Development	6.000
1991	Southeast Regional Resource Center	Ă	Education	5,000
1991	Southeast Regional Resource Center	Ă	Education	2.000
1991	St. Vincent DePaul - Juneau	Ă	Health/Human Services	5.000
1991	Youth Advocates of Sitks	4	Health/Human Services	2,550
1991	Kodat Arts Council	5	Arts/Culture/Humanities	1,000
1991	Kodak Arts Council	5	Arts/Culture/Humanitias	5,000
1991	Kodak Brother Francis Homeless Sheller	5	Heelth/Human Services	5,000
1991	Kodak Child Development Center	5	Education	5,000
1991	Kodiak Women's Resource and Crisis Center	5	Health/Human Services	2,500
1991	Nome Community Center - Netive Youth Project	5	Youth Development	5,000
	•			

à

. 7

<u>.</u>

.

1 i.

111 à

f

ş ź. * ź

Ŧ 4

1 Î

Year	Organization/Name	Region	Organization/Type	Amount
1991	4-H/FFA Junior Livestock Auction - Fairbanks	6	Youth Development	3,000
1991	Alaska Crippled Children & Adults, Inc.	6	Health/Human Services	5,000 4,500
1991	Alaska Crippled Children & Adults, Inc.	6	Health/Human Services Environment/Wildlife	3.000
1991	Alaska Salmonid Education Program	6	Youth Development	2,000
1991 1991	Big Brothers/Big Sisters of Fairbanks Boy Scouts of America - Fairbanks	6	Youth Development	5,000
1991	Boy Scouts of America, Midnight Sun Council	6	Youth Development	4,500
1991	Doyon Foundation Education Program	6	Education	3,000
1991	Fairbanks Chember of Commerce Spring Clean-Up	6	Environment/Wildlife	5,000
1991	Fairbanks Chember of Commerce/Golden Days	6	Recreation/Leisure Activities	1,000
1991	Fairbanks Chamber of Commerce/Winter Cemival	6	Recreation/Leisure Activities Health/Human Services	2,000 5,000
1991	Fairbanks Community Food Bank	6	Health/Human Services	25.000
1991	Fairbanks Community Hospital Foundation	6	Health/Human Services	500
1991 1991	Fairbanks Community Hospital Fund Fairbanks Concert Association	6	Arts/Culture/Humanities	5,800
1991	Faltbanks Concert Association	6	Arts/Culture/Humanities	5,000
1991	Fairbanks Counseling and Adoption	6	Health/Human Services	2,000
1991	Fairbanks Counseling and Adoption	6	Health/Human Services	5,000
1991	Fairbanks Crisis Foundation/Volunteer Hot Line	6	Heelth/Human Services	2,000
1991	Fairbanks Historical Preservation Foundation	6	Arts/Culture/Humanities	1,000
1991	Fairbanks Industrial Development Corporation	6	Community/Civic	5,000 2,000
1991	Falibanks Light Opera Theatre	6	Arts/Culture/Humanities Arts/Culture/Humanities	5,000
1991	Fairbanks Summer Arts Festival Fairbanks Summer Arts Festival	6	Arts/Culture/Humanities	10.000
1991 1991	Fairbanks Symphony Association	6	Arts/Culture/Humanities	6,000
1991	Fairbanks Symphony Association	6	Arts/Culture/Humanities	3,000
1991	Fairbanka Symphony Association	6	Arts/Culture/Humanities	1,000
1991	Girl Scouts of America, Fairbanks	6	Youth Development	10,000
1991	Girl Scouts of America, Farthest North Council	6	Youth Development	2,700
1991	Greater Fairbanks Community Hospital Foundation	6	Health/Human Services	14,000
1991	Hospice of Tanana Valley	6	Health/Human Services	1,000
1991	Hospice of Tanana Valley	6	Health/Human Services Ants/Culture/Humanities	2,000 2,000
1991	KUAC	6	Education	3.600
1991 1991	Literacy Council of Alaska Monroe Foundation, Inc., Fairbanks		Education	1,600
1991	North Star Dance Foundation	ě	Arts/Culture/Humanitiea	1,000
1991	Presbyterian Hospitality House, Inc. (Fairbanks)	6	Health/Human Services	1,500
1991	Resource Center for Parents and Children	6	Health/Human Services	1,000
1991	United Way of Tenana Valley	6	Health/Human Services	10,000
1991	University of Alaska Fairbanks	6	Education	1,000
1991	University of Alaska Fairbanka	6	Education	5.000 13,062
1991	University of Alaska Fairbanka	6	Education	40,000
1991	University of Alaska Fairbanks - Geology Department	6	Arts/Culture/Humanities	3,500
1991 1991	University of Alaska Foundation-Fine Arts Camp World Eakimo Indian Olympics, Fairbanka	6	Recreation/Leisure Activities	5,000
1991	World ice Carvers Exhibit - Fairbanks	6	Recreation/Leisure Activities	5,000
1991	4-H/FFA Junior Livestock Auction - Palmer	7	Youth Development	6,000
1991	Met-Su Retired Senior Volunteer Program	7	Community/Civic	1,000
1991	Mid-Valley Seniors	7	Health/Human Services	1,000
1991	Palmer Senior Citizen's Center, Inc.	7	Health/Human Services	3,000
1991	United Way of Matanuska Valley	777	Health/Human Services Arts/Cutture/Humanities	5,000 2,500
1991	Wasila Historical Society Bidarid Recreation/Leisure Activities Center - Cordova	8	Recreation/Leioure Activities	15,000
1991 1991	KCHU	å	Arts/Culture/Humanities	5,000
1991	Odiak Child Development Center	8	Health/Human Services	10,000
1991	Prince William Sound Science Center	8	Environment/Wildlife	5,000
1991	Valdez Convention and Visitors Bureau	8	Community/Civic	3,000
1991	Alaska Eskimo Whaling Commission	9	Environment/Wildlife	10,000
1991	Arctic Community Theater	9	Arts/Culture/Humanities	1,000 8,000
1991	Arctic Education Foundation	9	Education Arts/Culture/Humanities	3,000
1991	Berrow Choir Berrow Cultural Center	9	Arts/Culture/Humanities	5.000
1991 1991	Barrow Plyers		Recreation/Leisure Activities	2,500
1991	Barrow High School	9	Education	500
1991	Barrow Recreation/Leieure Activities Department	9	Recreation/Leisure Activities	500
1991	City of Barrow	9	Community/Civic	2,000
1991	KEFW	9	Arts/Culture/Humanities	25,000
1991	KEFW	9	Arts/Culture/Humanities	2,000
1991	KBRW	9	Arts/Culture/Humanities Health/Human Services	3,000
1991	Mother's Club of Barrow	9	Environment/Wildlife	50,000
1991 1991	North Stope Borough/Whale Population Study North Stope Environmental Achievement Awards	9	Environment/Wildlife	40,000
1991	Walnwright Dancers	9	Arts/Culture/Humanities	2,000
1991	Delta Library Association	10	Education	2,000
1991	Engle Historical Society of Aleska	10	Arts/Culture/Humanities	2,000
1991	Nenana Arts Council	10	Arts/Culture/Humanities	2,000
1991	Manillag Association	11	Health/Human Services	4,000
			Statewide total	6,219,019
		• aler	Organization (Trees	Amount
Year	Organization/Name	Region	Organization/Type Arts/Culturs/Humanities	428,010
1992	Unspecified Organizations	0	Arts/Culture/Humanities	19,465
1992 1992	Unspecified Organizations Unspecified Organizations	ŏ	Community/Civic	604,979
1992 1992	Unspecified Organizations	ŏ	Community/Civic	4,039
1992	Unspecified Organizations	0	Education	559.450
1992	Unspecified Organizations	0	Education	57,712
1992	Unspecified Organizations	0	Environment/Wildlife Environment/Wildlife	162,600 6,055
1992	Unspecified Organizations	0	Health/Human Services	430,236
1992	Unspecified Organizations	. 0	Health/Human Services	50,065
1992	Unspecified Organizations	Ū		

settinamuhtenuhuOkahA

eetinsmuH/entitud/anA

settinsmutt/enutro/anA

settinsmuH/erufieO/shA

sellinemuH/enutleO/shA

Education

Education

Education

Education

Education

Recreation/Lelaure Activities

ŝ

3

3

3

z

2222222222222222

3 Ś Ĺ L 1 L L L L L L L L L L L L L L Ł

L L

L L i L L L L L L L L L L L

L 0

0

0 0

noigen

3,000

520

000'9

000.01

000'8

000'L

300'000

000'06

000'L

000'0Z

3'000 5'000

retuct to establish askala	1992
Alasta Stage Company	1992
	2661
Aster Paldaia Project Anoro noocia-notisboceA pribar page bite steal Anoro noocia prosection and the policies steal	1885 1885
VIISIONIU SILLAR PARA	1992
VisiovinU Sitter Break	1885
Alasta Pacific University	1992
All the second sec	2661 2661
Alsafe Mineral & Energy Resource Education Alsafe Mineral & Energy Resource Education	2661
Reinagroo voineStineragonario versori aitesiA	2661
entreef leviced exterio	1885
enthern levine analy	2661
Alsiels Dence Company Alsiels Dence Company	1885 1885
Alastia Chela Line	2661
Alaska Children's Services	2661
Notion Strated States	1885
Alasia Chember Singers	1885
Alsaire Conter for the Performing Arts Alsaire Chember Singers	1885 1885
Alaska Center for the Performing Arts	2661
Aleader Cencus/Solidarity Dey	1885
eigmeT entrit2 stisA M	1885
Abused Women's Aid In Crieis Abused Women's Education	2661
Abused Women's Aid In Crisis Abused Women's Aid In Crisis	1885 1885
Women in Crisis and Counseling Assistance-Rural Outresch	1885
WISE (Winning In Stronger Education)	1885
Very Special Arts Aleska	1885
Unepecified Organizations Very Special Arts Alsaira	1885 1885
anotasinagno bettoeganu	1885
quististiones - notisbruch extent to vitravinU	1985
notabruo a steat to yterevinU	1992
(00013 rebru) adiristosnog2 meet ebiwetas2	1885
seven Amy Seven Amy - Alasia	1885 1885
Principals' Scholarship Program	2861
extrait to test and the state	1885
stimula to quore seheriaritie	1992
Matte Conservancy of Alaska	1885
Netional Wildomesa Institute Netio Conservaticy of Alteria	1885 1885
Visioo nodubuk isnotiski	1885
MUSCUTAR DYSTOPHY ASSOCIATION LOVE FUN	1885
semid to that	1885
Literacy Council of Alexie	1885
Iditated Trail Committee Literacy Council of Masta	1885 1885
estimate Link Committee	1885
Governor's Annual Picnic	1885
extend to strate bood	1885
Elizable to Maria	1885
First Ladys Volunteer Awards Food Bank of Alecta	1885
Cook miel Region inc. Schokrip Fund	266 L
Close-Up Foundation	1885
Center for Alsakan Coastal Studies	1885
Boys and Girls Cub of Masta	1885
Achema is statistic gitting and a statistic gitting and a statistical position and a statistical positical positic	1885 1885
Acherot of the VOKA of the USA Acherot of Analysis of Analysis	1992
American Reheries Society, Alexica Chapter	1885
American Cancer Society/Alaska Chapter	1992
rituoY een? gund a tot anakealA	1885
Aleate Science & Engineering Fair Aleate Women's Flun	1885 1885
Anality Public Notice	1992
Anower other allow and allow an allow	1985
nomow sears shield	1885
notednuci eviten strate	1885
ije? rikeeli susala ije? rikeeli susala	1885 1885
SEVERN TO TOTEPODE THAT	1885
berimiting actors therein	1992
Market Council Inter the Participation of the Participation States	1885
Mater Council on Economic Reform Mater Council Trout United	1885 1885
Algebra Council on Economic Education	1992
Assist Council on Economic Education	1992
Alente Council on Economic Education	1992
Algorithm According (Council action Francisco Algorithm Council on Economic Education	2861
Alexa Academic Decondary School Principals Alexa Academic Decondary School Principals	1885 1885
Unspectified Organizations	2661
anoltazinagno bethtoqanU	2661
anotazinagro befitteranu	2661
Unspecting Organizations	2661

emeWnobazineerO

And

5'000	Heelity Human Services
000'1	selinamuh/anuhuO/anA selinamuh/anuhuO/anA
2,000 2,000	eelinsmuhteruiteSeha eelinsmuhteruiteSeha
2'000	settinsmut/verut/o/anA
2,000	Heelth Human Services
000.1	Heelity Human Services
005	Arts/Cutture/Humanifies
000'1	settinamult/entites
054	Arts/Culture/Humanities
000'0+	settinemuH/eru#uO/enA
15'000	settinamuh/erumo/enA
004'1	Community/Civic
320	eschneß namufivitieeH
000,1	eiiibiiWunemnorivn∃
009	sectors namufivities
52'000	sections nemutivities!
5,000	sectors named the
000'62	Education
000'1	settinemutiverutivo/snA
3'000	Atta/Cuture/Humanities
000'01	eqeT beltoegenU
000,04	Community/Civic
0001	Education
51'200	Recrettion Coloris Activities
000'09	Hecteritory elente Activities
009'1	Health Human Services
150,000	Education
009	Heelity Human Services
000'L	etitoliw/inemrotive
000'1	Environment/Wildfite
000'04	Environment/Witdite
000'r	etiibiiWinemnorivn3
000'1	eiiibiiWinemnoilen
609	Heelth/Human Services
200	sections insmuth/meet
5,000	notecuba
5'000	uogeonpg
001	eethvitoA erusie.AnoitzeroeA
000.8	Recression/Leisure Activities
200	Community/Civic
5,000	sectors namuHuttash
005.7	services namuHvhhaeH
50'000	sectores namutivitiaett
052	Community/Civic
3'000	Education
8,000	Education Education
5,000	Youth Development
000°01	Health Runsinger Services
5,000	Youth Development
000.1	Heelitvituan Services
000,01	EUNROUMBULTWING
000'9	Health Human Services
000.1	Heelity Human Services
000'06	Recreation Leisure Activities
009	Education
000'01	selfinsmuH/eruftuO/anA
000,01	eeltinsmu ttteruttuOtehA
009	eetinsmuH\erufivO\efiA
200	sections namultivitieeH
30,000	sections namurify these
000'S	Heelth Services
5,500	Community/Civic
2,000	ettibitW/nemnotivn3
005'88	etiibiiWinemnorivn3
000,21	ettibitWinemnortvn3
520	Education
5'200	Education
2,000	Education
000'8	Education
000'6	Education
000'1	Education
5,000	Education
807'9	Youth Development Youth Development
148'201 939'492	Vorth Development
284 352	Recreation/Leisure Activities
InvomA Oaser	Drganization device Activities
·····	

Year	Organization/Name	Region	Organization/Type	Amount
1992	Alaska World Alfairs Council	2	Community/Civic	2,500
1992	Alaska Zoo	2	Environment/Wildlife	7,500
1992 1992	Aleska's Youth: Ready for Work	2 2	Youth Development	5,000 2,500
1992	Alaska's Youth: Ready for Work Alaskans for Litter Prevention and Recycling	2	Youth Development Environment/Wildfife	15,000
1992	Aleskens for Litter Prevention and Recycling	2	Environment/Wildlife	3,000
1992	Alaskans for Litter Prevention and Recycling	2	Environment/Wildlife	250
1992	Alpine Alternatives	2	Recreation/Leisure Activities	1,000
1992	Alphie Alternatives	2	Recreation/Leisure Activities	3,000
1992	Alpine Alternatives	2	Recreation/Leisure Activities	1,000
1992	Amazing Feels (Employee match)	2	Recreation/Leisure Activities	500
1992	American Cancer Society/Anchorage Chapter	2 2	Health/Human Services Health/Human Services	100
1992 1992	American Diabetes Association	2	Health/Human Services	750
1992	American Lung Association American Lung Association	2	Health/Human Services	1,000
1992	American Red Cross	2	Health/Human Services	7,500
1992	American Red Cross	2	Health/Human Services	450
1992	Anchor Foster Care Association	2	Health/Human Services	750
1992	Anchorage Association of Volunteer Administrators	2	Health/Human Services	15,000
1992	Anchorage Audubon Society	2	Environment/Wildlife	2,500
1992	Anchorage Center for Families	2	Health/Human Services	15,000
1992 1992	Anchorage Center for Families	2	Health/Ruman Services Community/Civic	1,500 5,000
1992	Anchorage Chamber of Commerce Anchorage Chamber of Commerce Spring Clean-Up	2 2	Environment/Wildlife	25.000
1992	Anchorage Chember of Commerce/Governor's Econ. Summit	2	Community/Civic	4.000
1992	Anchorage Community YMCA	2	Heelih/Human Services	8,000
1992	Anchorage Community YMCA	2	Heelth/Human Services	16,000
1992	Anchorage Concert Association	2	Arts/Culture/Humanities	25,000
1992	Anchorage Concert Association	2	Arts/Culture/Humanities	10,000
1992	Anchorage Creek Cleanup	2	Environment/Wildlife	2,500
1992	Anchorage Delly News/Neighbor to Neighbor	2	Health/Human Services	1,000
1992	Anchorage Delly News/Newspapers in Education	2	Education	150,000
1992 1992	Anchorage Feetival of Music	2	Arts/Culture/Humanities	4,000 7,500
1992	Anchorage Festival of Music Anchorage Gymnastic Association	2	Arts/Culture/Humanities Recreation/Leisure Activities	7,500
1992	Anchorage Hockey Association	2	Recreation/Leisure Activities	2,500
1992	Anchorage International Rotary Club	2	Community/Civic	200
1992	Anchorage Library Foundation	2	Education	1,000
1992	Anchorage Literacy Project	2	Education	10,000
1992	Anchorage Literacy Project	2	Education	500
1992	Anchorage Museum Association	2	Arts/Culture/Humanities	5,000
1992	Anchorage Museum Association	2	Arts/Culture/Humanities	4,000
1992	Anchorage Museum Association	2	Arts/Culture/Humanities	1,000
1992 1992	Anchorage Museum of History and Art Anchorage Musical Theatre	2	Arts/Culture/Humanities Arts/Culture/Humanities	25,000 1,500
1992	Anchorage Neighborhood Housing Services-Paint the Town	2	Community/Civic	1,000
1992	Anchorage Neighborhood Housing Services-Paint the Town	2	Community/Civic	500
1992	Anchorage Nordic Ski Patrol	2	Recreation/Leisure Activities	500
1992	Anchorage Opera Association	2	Arts/Culture/Humanities	18,000
1992	Anchorage Opera Association	2	Arts/Culture/Humanities	10,000
1992	Anchorage Petroleum Wives Club	2	Community/Civic	250
1992	Anchorage Rescue Mission	2	Health/Human Services	2,500
1992	Anchorage Rescue Mission	2 2	Health/Human Services	637
1992 1992	Anchorage Symphony Orchestra Anchorage Symphony Orchestra	2	Arts/Culture/Humanities Arts/Culture/Humanities	18,000 10,000
1992	Anchorage Symphony Orchestra	2	Arts/Culture/Humanities	5,000
1992	Anchorage Symphony Orchestra	2	Arts/Culture/Humanities	500
1992	Anchorage Vocational and Academic Institute of Leerning	2	Education	10,000
1992	Anchorage Youth Symphony	2	Arts/Culturs/Humsnities	1,000
1992	Association for Retarded Citizens of Anchorage	2	Health/Human Services	3,000
1992	Bean's Cafe and Outreach Center	2	Heelh/Human Services	750
1992	Bean's Cele and Outreach Center	2	Health/Human Services	4,000
1992 1992	Bean's Cale and Outreach Center Big Brothers/ Big Sisters of Anchorage	2	Heelit/Human Services Youth Development	250 1.000
1992	Big Brothers/Big Sisters of Anchorage	2	Youth Development	750
1992	Bird Treatment and Learning Center	. 2	Environment/Wildlife	45,000
1992	Bird Treatment and Learning Center	2	Environment/Wildlife	41,800
1992	Bootstraps of America	2	Education	5,000
1992	Boy Scouts of America - Anchorage	2	Youth Development	2,000
1992	Boy Scouts of America, Western Alaska Council	2	Youth Development	10,000
1992	Boys and Girls Club of Aleska	2	Youth Development Youth Development	1,000 700
1992	Boys and Girls Club of Anchorage	2	Youth Development	15.000
1992 1992	Boys and Girls Club of Anchorage Brother Francis Shelter	2	Health/Human Services	1.000
1992	Camp Fire Alaska Council	2	Youth Development	20,000
1992	CASA's for Children (Court-appointed Special Advocates)	2	Health/Human Services	3,000
1992	Catholic Social Services	2	Heelth/Human Services	43,000
1992	Catholic Social Services	2	Health/Human Services	750
1992	Catholic Social Services	2	Heelth/Human Services	1,000
1992	Challenge Alaska	2	Recreation/Leisure Activities	1,000
1992	Challenge Alaska Challenge Alaska	2	Recreation/Leisure Activities	1,000
1992 1992	Challonge Allacka Children's Miracte Network Telethon	2	Recreation/Leisura Activities Heelth/Human Services	2.000 250
1992	Chuglak Junior Dog Mushers	2	Recreation/Leisura Activities	100
1992	Chugiak Volunteer Fire Department	2	Community/Chric	500
1992	Chuglak/Eagle River Chamber of Commerce	2	Community/Chvic	1,500
1992	Clere House (Anchorage)	2	Health/Human Services	7,500
1992	Clare House (Anchorage)	2	Healtivituman Services	365
1992	Commonwealth North	2	Community/Civic	500
1992	Commonwealth North/Higher Education Study	2	Education	3,000

Yeer 1992	Organization/Name	Region	Organization/Type Recreation/Leisure Activities	Amoun 750
1992	Cook Inlet Soccer Club Cook Inlet Tribal Council, Inc.	2	Community/Civic	500
1992	Covenant House Alaska	2	Health/Human Services	30,000
1992	Covenant House Alaeka	2	Health/Human Services	750
1992 1992	Covenant House Alaska Covenant House Alaska	2 2	Health/Human Services Health/Human Services	30,000 250
1992	Crime Stoppers of Anchorage, Inc.	2	Community/Civic	250
1992	Crop Walk (Employee match)	2	Health/Human Services	500
1992	Deek & Demick Club of Anchorage	2	Community/Civic	500
1992	Disabled American Vets Department of Alaska	2	Health/Human Services	200
1992 1992	Downtown Anchorage Association Eagle River Elementary PTA	2	Community/Civic Education	1,000
1992	EARTH, Inc.	2	Health/Human Services	250
1992	Eldemot	2	Health/Human Services	700
1992	Family Food Center	2	Health/Human Services	500
1992	Friends of the Library	2	Education	3,000
1992 1992	Friends of the Library - Reedmore Owl Geophysical Society of Alaska	2	Education Community/Civic	11,000 100
1992	Girl Scouts of America, Anchorage	2	Youth Development	2.000
1992	Girl Scouts of America, Sustina Council	2	Youth Development	3,500
1992	Hillop Ski Area	2	Recreation/Leisure Activities	250
1992	Hilliop Youth, Inc.	2	Recreation/Leisure Activities	500
1992 1992	Hope Cottages Hope Cottages	2	Health/Human Services Health/Human Services	5,000 250
1992	Hospice of Anchorage	2	Health/Human Services	3.500
1992	Hugh O'Brian Youth Foundation	2	Youth Development	1,000
1992	Hugh O'Brien Youth Foundation	2	Youth Development	1,000
1992 1992	I Care Patients Network	2	Health/Human Services Education	1,000
1992	imaginarium Imaginarium	2	Education	40,000 750
1992	imegination	2	Education	10.000
1992	imaginarium	2	Education	6,000
1992	Imegisarium	2	Education	250
1992 1992	Jesse L. Carr Charity Fund Golf Tournament Junior Achievement of Alaska	2	Community/Civic	10,000
1992	Junior Achievement of Alaska	2	Youth Development Youth Development	35,000 12,660
1992	Junior Achievement of Alaska	2	Youth Development	500
1992	KAKM	2	Arts/Culture/Humanities	10,000
1992	KAKM	2	Arts/Culture/Humanities	40,000
1992 1992	KARJI KARJI	2	Arts/Culture/Humanities Arts/Culture/Humanities	750 36.000
1992	KAKM	2	Arts/Culture/Humanities	100,000
1992	KSKA	2	Arts/Culture/Humanities	3,420
1992	KSKA	2	Arts/Culture/Humanitiee	18,500
1992 1992	McCauley Manor	2	Health/Human Services	8,000
1992	Mothers Against Drunk Driving Mit. View PTA	2	Health/Human Services Education	100 500
1992	Nusic Machine	2	Arts/Culture/Humanities	5.000
1992	Music Machine	2	Arts/Culture/Humanities	7,500
1992	NAACP Special Contributions Fund, AK	2	Community/Civic	1,000
1992 1992	National Multiple Scierosis Society Nordic Siding Association of Anchorage	2	Health/Human Services Recreation/Leisure Activities	250 1. 60 0
1992	North to the Future Business & Professional Women's Club	2	Community/Civic	500
1992	Older Persons Action Group (OPAG)	2	Health/Human Services	100
1992	Providence Health Care Foundation	2	Health/Human Services	2,500
1992 1992	Providence Health Care Foundation	2	Health/Human Services	10,000
1992	Science Fair Service High School-Science Olympics	2	Education Education	3,500 3,000
1992	Society of Petroleum Engineers	2	Community/Civic	250
1992	Southcentral Counseling/Compeer	2	Health/Human Services	5,000
1992	Special Needs Day Care	2	Health/Human Services	3,500
1992 1992	Special Olympics - Alaeka The Lodge - Vocational Iraining	2	Recreation/Leisure Activities Education	250 5,000
1992	U. S. Forest Service Glacier Ranger	2	Environment/Wildlife	12.000
1992	United Nations -USA of Alaska, Environmental forum	2	Environment/Wildlife	2,000
1992	United Way of Anchorage	2	Health/Human Services	1,000,000
1992 1992	United Way of Anchorage United Way of Anchorage	2	Health/Human Services Health/Human Services	380,000 1,700
1992	United way of Alaska Anchorage	2	Education	1,700
1992	University of Alaska Anchorage	2	Education	10,000
1992	University of Alaska Anchorage - Great Alaska Shootout	2	Recreation/Lelours Activities	5,000
1992	Unspecified Organizations	2	Health/Human Services	250
1992 1992	Volunteers of America Youth Crime Prevention Education Committee	2 2	Health/Human Services Education	3,000 1,000
1992	YWCA of Anchorage, Women of Achievement Awards	2	Community/Civic	5,000
1992	Alaska Council Trout Unlimited	3	Environment/Wildlife	500
1992	Alaska Flylishers	3	Recreation/Leisure Activities	750
1992 1992	Alaska Fosler Paranta Association Boy Scouts of America - Kenai	3	Health/Human Services Youth Development	100 125
1992	Boys and Girls Club of the Kenai Peninsula	3	Youth Development	125 3,000
1992	Boys and Girls Club of the Kenal Peninsula	3	Youth Development	10.000
1992	Boys and Girts Club of the Kenal Peninsula	3	Youth Development	20,000
1992	Challenge Aleeka DARE Control Designate Origina Stangart	3	Recreation/Leisure Activities	250
1992 1992	DARE - Central Peninsula Crime Stoppers Homer Council on the Arts	3 3	Community/Civic Arts/Cultura/Humanities	2,000
1992	Homer Council on the Arts	3	Arts/Culture/Humanities	1,000
1992	Homer Senior Citizana, Inc.	3	Health/Human Services	1,000
1992	Homer Society of Natural History	3	Environment/Wildlife	2,000
1992 1992	Hospice of Central Peninsuta Hospice of Central Peninsuta	3	Health/Human Services	1.000
	Inding a raina Langga	3	Health/Human Services	.1,000

Year	Organization/Name	Region	Organ
1992 1992	Hospice of Homer	3	Health/ Health/
1992	Hospice of Homer Junior Achievement of Alaska	3	Youth
1992	Junior Achievement of Alaska	3	Youth
1992	Kachamak Swim Club	3	Recrea
1992 1992	KDLL - Alaaka Public Radio Kanal Community Library	3	Arts/Ci Educat
1992	Kenal Paninsula Borough School District	3	Educat
1992	Kenal Peninsula Food Benk	3	Health
1992 1992	Kensi Peninsula Food Bank Kensi Peninsula Food Bank	3	Health/ Health/
1992	Kenal Penninsuta United Way	3	Health
1992	Kenal Penninsula United Wey	3	Health
1992	Kenal Senior Connection Kenal/Soldotna Women's Resource Center	3	Healt/
1992 1992	Name/Soldona women's resource camer	3	Health
1992	Nikisi Senior Citizens	3	Health
1992	Ninlichik Senior Cilizens	3	Health
1992	Peninsula Dancers People Count	3 3	Arts/C Healt/
1992	Phi Deta Kappa	3	Educat
1992	Pler One Theatre- Homer	3	Arts/C
1992 1992	Pler One Theatre- Homer Selvation Army	3 3	Arts/C/ Health/
1992	Seward Senior Clizena	3	Health
1992	Soldoma Silver Selmon Derby	3	Comm
1992	South Peninsula Women's Services - Children's safety prog.	3	Health/ Health/
1992 1992	South Peninsuta Womens Services, Inc. Special Olympics - Central Peninsuta	3	Recret
1992	Women's Resource and Crisis Center	3	Health
1992	Alaska Arts Southeast	4	Arts/C
1992 1992	Aleska Raptor Rehabilitation Center Aleska Raptor Rehabilitation Center	4	Enviro Enviro
1992	Big Brothers/Big Sisters of Juneau	4	Youth
1992	Big Brothers/Big Sisters of Ketchikan	4	Youth
1992	Boy Scouts of America - Juneou	4	Youth
1992 1992	Boy Scouts of America, Southeast Area Council Central Council Tlingit & Heida Indian Tribe	4	Youth Comm
1992	Friends of the Haines Borough Public Library	4	Educat
1992	Glory Hole - Juneau	4	Health
1992 1992	Haines Senior Cilizene, Inc. Hospice of Juneau	4	Health/ Health/
1992	Hospice of Juneau	4	Health
1992	Juneau Arts & Humanities Council	4	Arts/C
1992 1992	Juneau Arts & Humanities Council Juneau Jazz and Classics	4	Arts/Ci Arts/Ci
1992	Juneau Jazz and Classics	4	Arts/C
1992	Juneau Lyric Opera	4	Arts/C
1992 1992	Juneau Lyric Opera Juneau Symphony	4	Arts/Ci Arts/Ci
1992	Juneau World Alfairs Council	4	Comm
1992	Ketchikan Youth Services	4	Health
1992 1992	Litter Free, inc. Perseverance Theatre	4	Enviro Arts/Ci
1992	Persoverance Theatre	4	Arts/C
1992	Perseverance Theatre	4	Arts/C
1992	REACH	4	Health
1992 1992	Sheidon Museum and Cultural Center, Inc. Silka Summer Music Feelival	4	Arts/C
1992	Silka Summer Music Feelival	4	Arts/C
1992	Silka Teen Resource Center	4	Youth
1992 1992	Silka Teen Resource Center Silkans Against Family Violence	4	Youth Heelin/
1992	Silkans Against Family Violence	4	Heslih/
1992	Southeast Alaska Guidance Association	4	Youth
1992 1992	Southeast Alaska Guidance Association Southeast Regional Resource Center	4	Youth Educat
1992	Thome Bay Boosters/Region V Sports Programs	4	Recrea
1992	Bering Sea Women's Group	5	Health
1992 1992	Calista Elders Council City of Unateska	5	Commi
1992	Kodiak Arta Council	5	Arts/C
1992	Kodiak Arts Council	5	Arts/C
1992	Kodlak Brother Francie Homeless Shelter	5	Health
1992 1992	Kodiak Public Broadcasting Kodiak Senior Center	. 5	Arts/Ci Healt/
1992	Kodiak Women's Resource and Crisis Center	5	Health/
1992	Nome Arts Council	5	Arts/C
1992 1992	4-H/FFA Junior Livestock Auction - Fairbanks Alaska Crippied Children & Adulte, Inc.	6	Youth : Health/
1992	Aleska Selmonid Education Program	6	Enviror
1992	Aleska Women in Business-Fairbanks	6	Comm
1992 1992	Big Brothers/Big Sisters of Fairbanks Boy Scouts of America - Fairbanks	6	Youth 1 Youth 1
1992	Boy Scouts of America, Midnight Sun Council	6	Youth
1992	Denall Center for the Frail Elderty	6	Healt/
1992 1992	Doyon Foundation Education Program Fairbanks Amateur Hockey Association	6	Educat Recrea
1992	Fairbanks Chamber of Commerce	6	Commi
1992	Fairbanks Chember of Commerce Spring Clean-Up	6.,	Enviror

'n	Organization/Type	Amount
	Health/Human Services	1 ,00 0
	Hesith/Human Services Youth Development	2,000 300
	Youth Development	300
	Recreation/Leisure Activities	700
	Arts/Culture/Humanities Education	500 1,500
	Education	10,000
	Health/Human Services	20,000
	Health/Human Services Health/Human Services	5,500 1,000
	Health/Human Services	5,000
	Health/Human Services	2,000
	Health/Human Services Health/Human Services	3,000 2,500
	Health/Human Services	250
	HealtvHuman Services HealtvHuman Services	5,000 1,000
	Arts/Culture/Humanities	1,500
	Health/Human Services	10,000
	Education Arts/Culture/Humanities	3,500 1,000
	Arts/Culture/Humanities	500
	Health/Human Services	300
	Health/Human Services Community/Civic	1,200 5,000
	Health/Human Services	2,500
	Health/Human Services	5.000
	Recreation/Leisure Activities Health/Human Services	1,000 2,000
	Arts/Culture/Humanities	1,500
	Environment/Wildlife	1,000
	Environment/Wildlife	25,000
	Youth Development Youth Development	1,000 1,000
	Youth Development	2,000
	Youth Development	3,000
	Community/Civic Education	2,000 1,000
	Health/Human Services	5,000
	Heelth/Human Services	1,000
	Health/Human Services Health/Human Services	3,000 1,500
	Arts/Culturs/Humenities	6,000
	Arts/Culture/Humanities	2,000
	Arts/Culture/Humanities Arts/Culture/Humanities	5,000 3,000
	Arts/Culture/Humanities	1,500
	Arts/Culture/Humanities	500
	Arts/Culture/Humanities Community/Civic	1, 00 0 1, 00 0
	Heelth/Human Services	4,000
	Environment/Wildlife	1,000
	Arts/Culturs/Humanities Arts/Culturs/Humanities	1,000 6,000
	Arts/Culture/Humanities	1,000
	Healt/Human Services	5,000
	Arts/Culture/Humanities Arts/Culture/Humanities	2,000 2,500
	Arts/Culture/Humanilles	150
	Youth Development	1,000
	Youth Development Health/Human Services	1,000 3,000
	Hesith/Human Services	1,000
	Youth Development	18,000
	Youth Development Education	3,000 4,000
	Recreation/Leisure Activities	2,400
	Health/Human Services	1,500
	Community/Civic Community/Civic	2,500 2,500
	Arts/Culture/Humanities	5,000
	Arts/Culture/Humanities	3,000
	Heelih/Human Services Arts/Culture/Humanities	3,000 2,000
	Health/Human Services	5,000
	Heelth/Human Services Arts/Cultura/Humanities	2,000
	Youth Development	500 2,150
	Health/Human Services	4,000
	Environment/Wildlife	3,000
	Community/Civic Youth Development	500 1,000
	Youth Development	3,000
	Youth Development Health/Human Services	4,000
	Education	30,000 5,000
	Recreation/Leisure Activities	500
	Community/Civic Environment/WildRife	1,000 1,000
		1,000

		B	O-realizables Press	Amount
Year 1992	Organization/Name	Region 6	Organization/Type Recreation/Leisure Activities	1,000
1992	Fairbanks Chamber of Commerce/Winter Cemival Fairbanks Community Food Bank	6	Health/Human Services	3,000
1992	Fairbanks Community Food Bank Service	6	Heelth/Human Services	3,000
1992	Fairbanks Concert Association	6	Arts/Culture/Humanities	5,500
1992	Fairbanks Concert Association	6	Arts/Culture/Humanities	10,000
1992	Fairbanks Counseling and Adoption	6	Heelth/Human Services	3,000
1992	Fairbanks Historical Preservation Foundation	6	Arts/Culture/Humanities	1,000
1992	Fairbanks Industrial Development Corporation	6	Community/Civic	5,000
1992	Fairbanks Summer Arts Festival	6	Arts/Culture/Humanities	3,500
1992	Fairbanks Summer Arts Festival	6	Arts/Culture/Humanities	10,000
1992	Fairbanks Symphony Association	6	Arts/Culture/Humanities	6,500
1992	Fairbanks Symphony Association	6	Arts/Culturs/Humanities	2,500
1992	Fairbanka Symphony Association	6	Arts/Culture/Humanities	1,000 10,000
1992 1992	Girl Scouts of America, Feirbanks Greater Feirbanks Community-Denail Ctr for Frail Edenty	6	Youth Development Health/Human Services	36,000
1992	Hospice of Tanana Valley	6	Health/Human Services	1,200
1992	Hospice of Tanana Valley	6	Heelth/Human Services	1.500
1992	ice Alaske-Faltbanke	6	Recreation/Leisure Activities	11,000
1992	Institute of Alaska Native Arts	6	Arts/Culture/Humanities	2,000
1992	Literacy Council of Alaska	6	Education	6.400
1992	Midnight Sun Boy Scout Council	6	Youth Development	1,000
1992	Monroe Foundation, Inc., Felibanks	6	Education	500
1992	North Star Dance Foundation	6	Arts/Culturs/Humanities	1,000
1992	North Star Dance Foundation, Fairbanks	6	Arts/Culture/Humanities	1,000
1992	United Way of Tanana Valley	6	Health/Human Services	7,000
1992	University of Alaeka Fairbanks	6	Education	1,000
1992	University of Alaska Fairbanka	6	Education	1,000
1992	University of Alaska Fairbanka - Arctic Policy Conference	6	Environment/Wildlife	2,000
1992	University of Alaeka Fairbanka - Arctic Science Conf.	6	Environment/Wildlife	5,000 40,000
1992	University of Alaska Fairbanka - Geology Department	6	Education	2,000
1992	University of Alaska Fairbanka - Meth Scholarship	6 6	Education Education	500
1992 1992	University of Alaska Fairbanks - Petroleum Development Leb University of Alaska Foundation-Fine Arts Camp	6	Arts/Culture/Humanities	4,000
1992	Women in Crisis-Counseling and Assistance	6	Heelth/Human Services	3.000
1992	World Eakimo Indian Olympics, Fairbanks	6	Recreation/Leioure Activities	3,000
1992	Kiwanis Club of Palmer/4-H	7	Youth Development	2,700
1992	Knik Litte Leegue	7	Recreation/Leleure Activities	500
1992	Md-Valley Seniors	7	Hesith/Human Services	1,200
1992	Palmer Senior Citizen's Center, Inc.	7	Health/Human Services	2,000
1992	United Way of Matanuska Valley	7	Health/Human Services	3,000
1992	Westla Area Seniors, Inc.	7	Health/Human Services	1,000
1992	Bidarki Recreation/Leisure Activities Center - Cordova	8	Recreation/Leieure Activities	1,500
1992	Emergency Assistance and Food Bank of Vaidez	8	Heelth/Human Services	1,000
1992	KCHU	8	Arts/Culture/Humanities	3.000
1992	Prince William Sound Science Center	8	Environment/Wildlife	5,000
1992	Prince William Sound Science Center	8	Environment/WildIIIe	5,000
1992 1992	Valdez Chamber of Commerce/Saimon Derby Alaeka Eskimo Whaling Commission	9	Community/Civic Environment/Wildlife	1,000 8,000
1992	Arctic Education Foundation	9	Education	8,000
1992	Alcasuk Dance Group	9	Arts/Culture/Humanities	500
1992	Barrow Choir		Arts/Culture/Humanities	2,500
1992	Barrow Dancers	9	Arts/Culture/Humanities	3.000
1992	Berrow Flyers	9	Recreation/Leisure Activities	500
1992	Barrow High School	9	Education	509
1992	Barrow Tigers	9	Recreation/Leisure Activities	2,500
1992	Barrow Volunteer Fire Department	9	Heelth/Human Services	500
1992	City of Nulquit (Bell Park)	9	Recreation/Leisure Activities	2,500
1992	Inuit Circumpolar Conference	9	Arts/Culture/Humanities	15,000
1992	Inuplat History, Language & Cultural Commission	9	Arts/Culture/Humanities	5,400
1992 1992	Kaktovik Eskimo Dence Group KBFW	9	Arts/Culture/Humanities Arts/Culture/Humanities	2,000 6,000
1992	Nother's Club of Barrow	9	Health/Human Services	2.500
1992	North Slope Environmental Achievement Awards	9	Environment/Wildilfe	40,000
1992	Nulgsut Kuulgikmiut Dencers	9	Arts/Culture/Humanities	2,500
1992	Titigag School	9	Education	500
1992	Tikigaq Traditional Dancers	9	Arts/Culture/Humanities	2,000
1992	Delta Library Association	10	Education	1,000
1992	Eagle Historical Society of Alaska	10	Arts/Culture/Humanities	2,000
1992	Manillag Association	11	Health/Human Services	2,000
			Statewide total	7,494,832
Year	Organization/Name	Region	Organization/Type	Amount
1993	Unspecified Organizations	0	Arts/Culture/Humanities	277,786
1993	Unspecified Organizations	0	Arts/Culture/Humanities	19,465
1993 1993	Unspecified Organizations Unspecified Organizations	0	Community/Civic Community/Civic	659,406 4,039
1993	Unspecified Organizations	ŏ	Education	4,039 531,556
1993	Unspecified Organizations	0	Education	57,712
1993	Unspecified Organizations	ō	Environment/Wildlife	176,000
1993	Unspecified Organizations	· 0	Environment/Wildlife	8,055
1993	Unspecified Organizations	Ō	Health/Human Services	896,375
1993	Unspecified Organizations	Ō	Health/Human Services	50,085
1993	Unspecified Organizationa	0	Recreation/Leisure Activities	131,872
1993	Unspecified Organizations	0	Unspecified Type	621,254
1993	Unspecified Organizations	0	Youth Development	209,447
1993	Unspecified Organizations	0	Youth Development	5,408
1993 1993	Alaska Academic Decathion Alaska Association of School Governments	1	Education Education	2,500
1993	Alaska Association of School Governments Alaska Association of School Governments	1	Education	500 500
1993	Alaska Association of the Deal	1	Health/tuman Services	200
		•		244

Year	Organization/Name	Region	Organization/Type	Amount
1993	Alaska Conservation Foundation	1	Environment/Wildlife	25,800
1993 1993	Alaska Council on Economic Education Alaska Council on Economic Education	1	Education Education	20,000 7,500
1993	Aleska Council on Economic Education Aleaka Council on Economic Education	1	Education	5,000
1993	Alaska Council on Economic Education	1	Education	2,500
1993	Alaska Council Trout Unimited	1	Environment/Wildlife	10,000
1993	Alaska Department of Fish and Game Ressarch Fund	1	Environment/Wildlife	85,000
1993	Alaska Ducks Unlimited	1	Environment/Wildlife	3,000
1993	Alaska Federation of Nativas	1	Community/Civic	2,500
1993	Alaska Health Feir	1	Health/Human Services	12,000
1993	Alaska Netive Foundation	1	Health/Ituman Services	250
1993	Alaska Paranting News-Young Writers Contest	1	Arts/Culture/Humanities	4,500
1993 1993	Alaska Public Radio Notwork Alaska Public Radio Notwork	1	Arts/Culture/Humanities Arts/Culture/Humanities	21,500 8,000
1993	Alaska Fuchic Fucho Hermolik Alaska Science & Engineering Fair	1	Education	3,500
1993	Alaska Science & Engineering Fair	;	Education	1,000
1993	Alaska Space Grant Program	1	Education	500
1993	Aleaka State Federation of Garden Clubs	1	Environment/Wildlife	1,000
1993	Alaska Women's Run	1	Recreation/Leisure Activities	5,000
1993	Alaskans for a Drug Free Youth	· 1	Heelth/Human Services	1,000
1993	American Association of Blacks in Energy	1	Community/Civic	2,000
1993	American Cancer Society/Alaska Chapter	1	Health/Human Services	1,000
1993	American Cancer Society/Alaska Chapter	1	Health/Stuman Services	11,000 200
1993 1993	American Legion American Society for Circumpolar Health	1	Community/Civic Health/Human Services	25.000
1993	American Society for Circumpolar Health Armed Services of the YMCA of the USA	1	Heelth/Human Services	200
1993	Armed Services of the YMCA of the USA	i	Heelth/Human Services	1,000
1993	Big Brothers/Big Sisters of America	1	Youth Development	2.000
1993	Blood Bank of Alaska	1	Hesth/Human Services	500
1993	Blood Bank of Alaska	1	Heelth/Human Services	1,000
1993	Boys and Girls Club of Alaska	1	Youth Development	40,000
1993	Business and Professional Women's Club	1	Community/Chric	600
1993	Close-Up Foundation	1	Education	7,000
1993	Cook Iniel Region Inc. Scholarship Fund	• 1	Education	400
1993	Eizabeth Peratrovich Memorial Fund	1	Community/Civic	500
1993 1993	First Lady's Volunteer Awards Food Bank of Alaska	1	Community/Civic Health/Human Services	1,000 10,000
1993	Food Bank of Alaska	1	Heelth/Human Services	2,000
1993	Food Bank of Alaska	i	Health/Human Services	7.500
1993	Food Bank of Alaska	i	Health/Human Services	100
1993	Future Farmers of America	i	Youth Development	500
1993	Governor's Annual Picnic	1	Community/Civic	500
1993	Health Fair, Inc.	1	HeelitvHuman Services	25,000
1993	Iditarod Trail Committee	1	Recreation/Leisure Activities	5,000
1993	Junior Achievement of Alaska-teacher economics training	1	Education	30,000
1993	Junior Achievement of Alasta-teacher economics training	1	Education	35,000
1993	Literacy Council of Aleska	1	Education	2,000
1993 1993	Literacy Council of Alaska National State Council of State Localdaters	1	Education Community Chain	2,000 1,000
1993	National Black Caucus of State Legislators National Engineers Week	1	Community/Civic Community/Civic	500
1993	Nätina Conservaticy of Alaska	;	Environment/Wildille	50,000
1993	Nature Conservancy of Alaska	1	Environment/Wildille	1,000
1993	Principals' Scholarship Program	1	Education	120,000
1993	Selvation Army	1	Heelth/Human Services	7,000
1993	Sen. Murkowski's Intern Program	1	Education	600
1993	Special Olympics - Alaaka	1	Recreation/Leisure Activities	50,000
1993	U.S. Nevy Leegue- Millary Appreciation	1	Community/Civic	500
1993	University of Alaska Foundation	1	Education	5,000
1993 1993	Unspecified Organizations -Unspecified Organizations	1	Community/Civic Unspecified Type	40,000
1993	Very Special Arts Alaska		Arts/Culture/Humanities	40,000 7,500
1993	Very Special Arts Alaska	÷	Arts/Culturs/Humanities	500
1993	W.L.S.E. (Winning in Stronger Education)	i	Education	20,000
1993	Women in Crisis and Counseling Assistance-Rural Outreach	1	Health/Human Services	1,500
1993	Young Women of the Year	1	Community/Civic	750
1993	Youth Sports-Teem Sponsorships	1	Recreation Activities	33,000
1993	Abused Women's Aid in Crisis	2	Hesiliv/Human Services	47,500
1993	Abused Women's Aid in Crisis	2	Heelih/Human Services	2,400
1993	Abused Women's Aid in Crisis	2	Health/Human Services	300
1993	Al Aska Shrine Temple	2	Health/Human Services	200
1993 1993	Alaska Black Caucus/Solidarity Day Alaska Center for the Performing Arts	2	Community/Civic Arts/Culturs/Humanities	1,000 23.000
1993	Alaska Center for the Performing Arts	2	Arts/Culture/Humanities	40,000
1993	Alaska Center for the Performing Arts	2	Arts/Cultura/Humantiles	1,000
1993	Alaska Chember Singers	2	Arts/Cultura/Humanities	500
1993	Alaska Chese Leegue	2	Recreation/Leisure Activities	500
1993	Aleska Children's Services	2	Health/Human Services	1,000
1993	Aleska Children's Services	2	Health/Human Services	200
1993	Aleska Chinese Association	2	Community/Civic	750
1993	Aleska Council-Prevent Alcohol/Drug Abuse	2	Heelth/Human Services	200
1993	Aleska Dance Company	2	Arts/Cultura/Humanities	11,500
1993	Alaska Dance Company Alaska Eamly Support Cours	2	Arts/Culture/Humanities	1,000
1993 1993	Aleska Family Support Group Aleska Feetival Thesize	2	Health/Human Services Arts/Culture/Humanities	500
1993	Alaska Fastival Theatre	2	Arts/Culture/Humanities	1 3,50 0 1,000
1993	Aleska Foster Grandparent/Senior Companion	2	Heelth/Human Services	2,500
1993	Aleska Humane Society	2	Community/Chric	750
1993	Alaska Junior Theater	2	Arts/Culture/Humanities	2,000
1993	Alaska Mineral & Energy Resource Education	2	Education	30,000
1993	Aleska Mineral & Energy Resource Education	2	Education	5,000

Yeer

emaN/nobazinagro

78 egaq

00090003

Z

z

z

z

3

3

Z

2

3

z

3

3

3

3

2

2

3

2

3

3

z

2

z

Z

3

3

2

3

3

Z

3

z

z

z

2

3

3

3

z

3

3

3

3

2

3

2

z

3

3

3

z

3

2

3

3

3

3

3

3

3

2

3

3

z

z

z

z

3

2

3

3

3

z

3

2

z

3

3

2

3

2

z

3

3

2

Z

2

3

Z

Z

UCIDEN

009'ZL

Anchorage Vocational and Academic Institute of Learning	266 L
Elisentro ynoriginys egerorban	1883
Entertain Stratege Synonymy Cranada	1883
Ettertino ynorigmye egetoriana	E661
Actionage Rescue Massion Antimore and action of the second and a second	1883 1883
Anchorage Petroleum Whyes Club	E661
notatioesA steed of the state o	1883
notebosaA stepo operorbnA	£661
Inemoleveb bird-sestives gnisuoti boorhodrgieti egenorban	1883
Anter a second the second the second se	1883
ha bra trothorhood theat to muscula operation to the test of test	2661 2661
notaioeea mueeuk egenorona	666L
notationean museum egenoriona	E661
notalocaaA museulii aganchanA	£661
nottetoosaA muesula egetortonA	E661
Anchorage Literary Auditary	1883
Anchorage Literacy Project	2661 2661
Anchorage Literacy Project	2001
Anchorage Library Foundation	1003
Anchorage Library Foundation	£661
toeior9 soard abin aganotonA	1003
eeihedoris hivaati egenorban bejors eselis episiorban	1883
South to teverage strategy and the strat	1883 1883
Anchorage Fastivel of Music	E661
Anchorage East Rotary Club	1883
Anchorage Defy News/News/Repairs in Education	2 66 1
Anchorage Deliy News/Neighbor to Neighbor	666L
authoria de creation de la creation	2661 2661
Anchorage Concert Association	2001 2661
Anchorage Concell Association	6661
Anchorage Community YMCA	1883
Anchorage Community YNCA	1883
Anchorage Community YMCA	£661
Anchorage Community Theatre	2661 2661
Anchorage Chember of Commerce/Gold Par Awards	£661
Anchorage Chamber of Commerce Spring Clean-Up	E661
Anchorage Chember of Commerce Master Materials Exchange	566 L
estermon to rectmenth egyptothank	E661
Anchorage Center for Fermies Anchorage Center for Fermies	6661
Anchorage Center for Families	1863 1863
Anchorage Association of Volunteer Administrators	E661
Anchor Foster Care Association	£661
asorD beR rechemA	1 66 1
asono ben naciema	£661
American Lung Association	1863 1863
egenorbinA - noteioceaA traek recitemA	2001
American Heart Association - American Heart Rechercher	1883
notisioozak zetedaili nachemak	566L
American Diabetes Association	1 66 3
American Cencer Society/Anchorage Chapter	1863 1863
sevitementa enida	2001
priloyaen bre notinevering territurial and analysis.	E661
gnibycen has notinevery tettil tot analesiA	E661
Britoyoan bas notimevery tatic. Tot snakesty	E661
Alsakan ter brance Park Alsakana ter Unter Prevention and Recycling	E661
notsice Activity Activity and a straight a	1883 1883
notbioozaa Gonsialeza Scha nextaala	E661
MOW TO YOURS STATE	£661
show not ybash thus a salest	2 66 1
COT AMAGIA	1883
notisbruch there there are a sector to the more and the sector and	1883 1883
Aasta World Milain Council	2001 2661
Alaska Women's Resource Center	£661
Ontream ARU ANAL	1883
druct to entreart arts the	£661
Asses State Hockey Association Asses State Outlet Horse Association	666L
Alaska Stage Company	2661 2661
neqO noxoc3-notteloossA gribart bre god bets extentA	6661
Tail Schender & Engineering Fair	E661
tial Schender & Schender A scheduler	666 L
Alaska Posce Officers Association Alaska Posce Cheptain Ministies	2661 2661
contrainers a subject a state of	E661
Alaska Pacific University	E661
Vitate Pacific University	E661
Alastic National Missiony Acsociation - Campbell Cir. Center	566 L
noitsouto Education & Seneral Market Market A Market Market A Market	6651 6661
	E001

seltinsmult/enutro/env 001 000'9 \$911U8U/01/01/01/01/5UV 12'000 009'SE settinemuH/enutivo/enA 007 Health/Human Services 520 Community/Chilo settinsmutiverunuOlatiA 009'2 005'16 settinsmuH\eruftuO\eriA 000'S uogeonpg 000'L Health Human Services Health'Human Services 000'09 300 settinsmuH\erofluO\enA 2,000 settinsmutt/entiteO/sha 000'9 aeitinamuH/enutleO/ahA 2,500 aettinamuhteruttuOvanA 000'0Z settinemuH/enthu0/shA 0.05 SPOKING URWINLIAUSON 00Z LOUGOUDA 000'/ **LOGICIEDU** 00080003 000'91 Education 300 Education 0001 Community/China OSL Community/Civic 000'L settinamuH/anthuO/anA 009 000'5 selfinsmuH/erofluO/anA Arts/Culture/Humanities 000'9 5,000 Community/Civic rotection 000'091 Heelitvitumen Services 000'L embliw/inemnonivn3 00E 000'L eliibiiWitnemnorivna 000"11 aettinemu/f/erutiuO/shA eetilnemuHveruftuOverA 005'67 Health/Human Services 000'1 005'9 Health Human Services 000'91 sectores remutivities eetinsmuh/eruituO/ariA 3'200 ettibliw/inemnorivn3 00S'E Community/Civic 000'9 etilbilW/Inemnorivn3 52'000 50'000 Community/Civic Community/Civic 450 000'0E Health/Human Services Health Human Services 2,500 000'L Health'Human Services 000.81 HORITY HUMAN Services sections remutivities! 092 092 Heeld'/Human Services 120 Health/Human Services 005'1 sectives namurivateet 005 Health Human Services 001 Health/Human Services 000'L Regivies nemutives 00 L HOMINY MUSIC SOLVICES Health/Human Services 005'Z 008 Heelth/Human Services 000'L Recreation/Leisure Activities 2'000 Macreation/Leteure Activities 001 ellipitAA/tueuuo/jaug 000' eliibiiWitnemnoityn3 000'9 eliibiiw/inemnoilvn3 000'9Z eliioliwy/nemnoriwa 5'200 cellinsmuH/anthU/shA 500 Health'Human Services 000'Z HORED AND SERVICES 520 Inemqoleved muoy 5.500 Youth Development 000'L eliibliwinemneilen3 005.7 eliibiiW/Inemnorivn3 000'S Health/Human Services 2,000 Community/Civic 001 Health/Human Services **300** Recreation/Leleure Activities 009'L eetinsmuH/entinO/shA 005 Recreation/Leleure Activities 2'000 Recretion/Leleure Activities 000'9 cettinemuH\enufluO\enA 000.01 Recreation/Leteure Activities **086** eogeonog 300 UCORDONO R **300** Heelth/Human Services **06E** Community/Civic 19,850 VODESNOS 1,000 LOUGSOUD-000'981 00080000 000'6 eliionaa/lueuluollauti settinemuff/eruffuO/shA 000'L FOUCEBON 520 ed& L/uogazjuetiaO 1000UN

Year 1993	Organization/Name Anchorage Women's Club-Scholarship Fund	Region 2	Org Edu
1993	Anchorage Youth Symphony	2	Arts
1993 1993	Anchorage Youth Symphony Bellet Aleska	2	Arts Arts
1993	Bartlett High School Gymnastics	2	Rec
1993 1993	Bayshore Elementary PTA Bean's Cale and Outreach Center	2 2	Edu
1993	Been's Cale and Outreach Center	2	Hee
1993	Bean's Cafe and Outreach Center	2	Hee
1993 1993	Big Brothers/ Big Sisters of Anchorage Big Brothers/ Big Sisters of Anchorage	2 2	You You
1993	Big Brothers/Big Sisters of Anchorage	2	You
1993	Bird Treatment and Learning Center	2	Env
1993 1993	Bird Treatment and Learning Center Bootstrape of America	2	Env
1993	Bootstraps of America	2	Edu
1993 1993	Bootstraps of America Bootstraps of America	2 2	Eđu Eđu
1993	Bootstraps of America	2	Edu
1993	Boy Scouts of America - Anchorage	2	You
1993 1993	Boy Scouts of America, Western Alaska Council Boy Scouts of America, Western Council- Scouting For Food	2	You You
1993	Boys and Girls Club of Alaska	2	You
1993	Boys and Girls Club of Anchorage	2	You
1993 1993	Brother Francis Sheiter Brother Francis Sheiter	2	Hea
1993	Camp Fire Alaska Council	2	You
1993 1993	CASA's for Children (Court-appointed Special Advocates) Cetholic Social Services	2	Hea Hea
1993	Catholic Social Services	2	Hee
1993	Challenge Alaska	2	Rec
1993 1993	Challongo Alaska Charlie's Classic Cars	2	Rec Rec
1993	Child Care Connection Inc. (Anchorage)	2	Hea
1993	Children's Hospital Foundation	2	Hea
1993 1993	Children's Miracle Network Telethon Christmas in May- Housing Renovation Program	2	Hee Con
1993	Christmas in May- Housing Renovation Program	2	Con
1993	Chuglak/Eagle River Chamber of Commerce	2	Con
1993 1993	Civit Air Patrol - Arcturus Squadron Civit Air Patrol - Polarts Squadron	2	Hee
1993	Clere House (Anchorage)	2	Hea
1993 1993	Clars House (Anchorage) Commonwealth North	2 2	Hea
1993	Community Economic Development Corp., Anchorage	2	Con
1993	Cook Inlet Academy	2	Edu
1993 1993	Cook Iniet Soccer Club Covenant House Alaska	2	Fiec Hee
1993	Covenant House Alaska	2	Hee
1993	Covenant House Alaska	2	Hea
1993 1993	Covenant House Alaska Covenant House Alaska	2	Hee
1993	Downtown Anchorage Association	2	Con
1993	Eagle River Fine Arts Academy	2	Arts
1993 1993	Eagle River Lions Club Earth Fair '93	2	Con
1993	EARTH, Inc.	2	Hee
1993	Family Food Center	2	Hea
1993 1993	Finger Lake Elementary School Friends of the Library	2	Edu Edu
1993	Friends of the Library - Readmore Owl	2	Edu
1993 1993	Geophysical Society of Alaska Girl Scouts of America, Anchorage	2	Con You
1993	Girl Scouts of America, Sustina Council	2	You
1993	Girl Scouts of America, Troop 469	2	You
1993 1993	Girl Scouts of America, Troop 990 - Sustina Council Hillings Stat Area	2	You Rec
1993	Hope Cottages	2	Hes
1993	Hope Cottages	2	Hee
1993 1993	Hope Cottages Hospice of Anchorage	2 2	Hec Hec
1993	Hospice of Anchorage	2	Hes
1993	Hugh O'Brien Youth Foundation Youth Foundation	2 2	You Edu
1993 1993	imaginarium Imaginarium	2	Edu
1993	Imaginarium	2	Edu
1993 1993	imaginarium Junior Achievement of Alaska	2 2	Edu You
1993	Junior Achievement of Alaska	2	You
1993	KAKM	2	Arts
1993 1993	KAKM KAKM	2 2	Arts Arts
1993	Korsan Community of Anchorage	2	Con
1993	KSKA	2	Arts
1993 1993	KSKA KSKA	2	Arts Arts
1993	KSKA	2	Arts
1993 1993	Mertin Luther King Jr. Foundation of Alaska McCauter Manage	2	Con
1993	McCauley Manor Mental Health Association	2 2	Hes Hes
. –		-	

Organization/Type	Amount
Education	1,000
Arts/Culture/Humanities Arts/Culture/Humanities	1,000 3 00
Arts/Culture/Humanities	1,000
Recreation Leisure Activities	1,000
Education Health/Human Services	750
Heelth/Human Services	4,000
Health/Human Services	400
Youth Development Youth Development	2,0 00 1, 5 00
Youth Development	750
Environment/Wildlifs	84,500
Environment/Wildlife Education	25,000 5,000
Education	2,000
Education	100
Education	200 14,000
Education Youth Development	2.000
Youth Development	26,000
Youth Development	5,000
Youth Development Youth Development	1,050 65,000
Health/Human Services	2,500
Health/Human Services	400
Youth Development Health/Human Services	40,000 4,000
Health/Human Services	48,900
Health/Human Services	750
Recreation/Leisure Activities	1,000
Recreation/Leisure Activities Recreation/Leisure Activities	2,0 00 1, 0 00
Health/Human Services	10,000
Health/Human Services	100
Nesitivitiuman Services Community/Civic	250 5.0 00
Community/Civic	1,000
Community/Civic	2,000
Health/Human Services Health/Human Services	500 500
Health/Human Services	6.000
Health/Human Services	300
Community/Civic	500 600
Community/Civic Education	750
Recreation/Leisure Activities	750
Health/Human Services	60,000
Heelth/Human Services Heelth/Human Services	5,0 00 2,0 00
Heelth/Human Services	250
Health/Human Services	300
Community/Civic Arts/Cultura/Humanities	1,500 1,000
Community/Civic	1,000
Environment/Wildlife	20,000
Health/Human Services Health/Human Services	500 2,500
Education	450
Education	6,650
Education	10,500
Community/Civic Youth Development	100 3,500
Youth Development	6,000
Youth Development	250
Youth Development Recreation/Leisure Activities	500 250
Health/Human Services	10,000
Health/Human Services	400
Health/Human Services Health/Human Services	100 2,000
Hesth/Human Services	3,600
Youth Development	1,000
Education	75,000
Education Education	2,0 00 1,000
Education	250
Youth Development	10,000
Youth Development Arts/Culture/Humanities	750 7 ,50 0
Arts/Culture/Humanities	40,000
Arts/Culture/Humanities	31,800
Community/Chric Arts/Culture/Humanities	1,000
Ans/Culture/Humanities Arts/Culture/Humanities	750 4.080
Arts/Culture/Humanities	200
Arts/Culture/Humanities	6,500
Community/Civic Health/Human Services	2,500 7,500
Health/Human Services	200

Year	Organization/Name	Region	Organization/Type	Amount 250
1993 1993	Mental Health Consumers of Alsoka	2	Healit/Human Services Healit/Human Services	500
1993	Mothers Against Drunk Driving Mountain View Community Patrol	2	Community/Chvic	250
1993	Mt. View PTA	2	Education	500
1993	Muttiple Scierosis Society	2	Health/Human Services	200
1993	Neusic Machine	2	Arts/Culture/Humanities Arts/Culture/Humanities	9,500 7,500
1993 1993	Music Machine NAACP Special Contributions Fund, AK	2	Community/Civic	2,500
1993	National Bank of Alaska	2	Community/Civic	500
1993	Nordic Siding Association of Anchorage	2	Recreation A elsure Activities	5,000
1993	Older Persons Action Group (OPAG)	2	Health/Human Services	100
1993	Out North Thestre Company	2	Arts/Culture/Humanities	1,000 100
1993	Out North Theetre Company	2 2	Arts/Culture/Humanities Arts/Culture/Humanities	1,000
1993 1993	PEP Partnership-KAKM Patroleum Accountant Society of Anchorage	2	Community/Chric	750
1993	PREEMPT, Inc.	2	Education	600
1993	Providence Heelih Care Foundation	2	Health/Human Services	2,500
1993	Providence Health Care Foundation	2	Health/Human Services	10,000 750
1993	Revenwood PTA	2 2	Education Environment/Wildtile	30
1993 1993	Re-group Resource Apprenticeship Program for Students	2	Environment/Wildlife	17,000
1993	Robert Service High School	2	Education	300
1993	Rogers Park Community School Governments	2	Education	500
1993	Service High School-Science Olympics	2	Education	3,000
1993	Society of Petroleum Engineers	2	Community/Chric	1,000
1993	Southcentral Counseling/Compeer	2	Health/Human Services	1,000
1993	Special Needs Day Care	2 2	Health/Human Services Recreation/Leisure Activities	3,500 100
1993	Special Olympics - Aleska	2	Healit/Human Services	500
1993 1993	St. Francis House STAR (Standing Together Against Rape)	2	Health/Human Services	3,500
1993	STAR (Standing Together Against Rape)	2	Health/Human Services	200
1993	Tumagain Fencing Club	2	Recreation A. elsure Activities	500
1993	U. S. Forest Service Glacier Ranger	2	Environment/Wildlife	12,000
1993	U.S. Olympic Blathion Trials	2	Recreation/Leisure Activities	1,000
1993	United Way of Anchorage	2	Health/Iuman Services	10,000 235,000
1993	United Way of Anchorage	2 2	Health/Human Services Education	235,000
1993 1993	University of Alaska Anchorage University of Alaska Anchorage	2	Education	750
1993	University of Alaska Anchorage	2	Education	5,000
1993	Volunteers of America	2	Health/Human Services	11,000
1993	Winter Cities Anchorage '94, Inc.	2	Community/Civic	5,000
1993	Winter Goll Classic - Girl Scouts	2	Youth Development	5,00 0
1993	YMCA of Anchorage	2	Health/Human Services	10,000
1993	YWCA of Anchorage, Women of Achievement Awards	2	Community/Civic	10,000 500
1993 1993	Alaska Council Trout Unimited Alaska Ducks Unlimited	3	Environment/Wildlife Environment/Wildlife	300
1993	Aleska Flydshera	3	Recreation/Leisure Activities	750
1993	Boy Scouts of America - Kenai	3	Youth Development	700
1993	Boys and Girls Club of the Kenal Peninsula	3	Youth Development	3,000
1993	Boys and Girls Club of the Kenal Peninsula	3	Youth Development	200
1993	Boys and Girls Club of the Kenal Peninsula	3	Youth Development	10,000 40,000
1993	Boys and Girls Club of the Kenai Peninsula	3 3	Youth Development Youth Development	40,000
1993 1993	Camp Fire, Alaska Council Can's Quality Center	3	Health/Human Services	68
1993	Central Peninsula High School	3	Education	300
1993	Chellenge Alesia	3	Recreation/Leisure Activities	50 0
1993	Columbia Paint and Decoration	3	Community/Civic	497
1993	Cook Inist Academy	3	Education	250
1993	Cook Inlet Lions	3	Community/Civic	150 200
1993	Cub Scout Pack #35	3	Youth Development Youth Development	100
1993 1993	Cub Scout Pack #65 DARE - Central Peninsula Crime Stoppers	3	Community/Civic	2.000
1993	Fratemal Order of Eks	3	Community/Civic	600
1993	Fratemal Order of Elks Lodge #2425 Kenal	3	Community/Civic	130
1993	Fratemal Order of Elks Lodge #2706 Soldotna	3	Community/Civic	2,069
1993	Fratemal Order of Elks Lodge #2706 Soldoma	3	Community/Civic	700
1993	Homer Council on the Arts	3	Arts/Culture/Humanities	1,500 5,000
1993 1993	Homer Senior Cilizana Homer Senior Cilizana, Inc.	3 3	Health/Human Services Health/Human Services	2,000
1993	Hospice of Central Peninsuta	3	Health/Human Services	1,000
1993	Hospice of Homer	3	Health/Human Services	2,000
1993	Hospice of Homer	3	Healt/Human Services	1,000
1993	Junior Achievement of Alaska	3	Youth Development	300
1993	Junior Achievement of Alaska	3	Youth Development	250
1993	HCHU	3	Arts/Culture/Humanities	100
1993	KDLL - Alaska Public Radio	3	Arts/Culture/Humanities	500 591
1993	Kenal Arts & Humanities Kenal Central High School	3	Arts/Culture/Humanitiaa	550
1993 1993	Kenal Central High School Kenal Chamber of Commerce	3	Community/Civic	500
1993	Kenal Civil Air Patrol	3	Health/Human Services	200
1993	Kenal Community Library	3	Education	6,000
1993	Kenal Little League	3	Recreation/Leisure Activities	500
1993	Kenai Little League	3	Recreation/Leisure Activities	600
1993	Kenai Peninsula Borough	3	Community/Civic	2,610
1993	Kenai Peninsula Borough School District	3	Education Health/Human Services	6,500 15,000
1993 1993	Kenai Peninsuta Food Bank Kenai Peninsuta Food Bank	3	Health/Human Services	5,000
1993	Kanal Peninsula Food Bank	3	Health/Human Services	1,000
1993	Kenal Peninsula Food Bank	3	Health/Human Services	500
1993	Kenal Peninsula Hockey Association	3	Recreation/Leisure Activities	750

1

Ì

]

.

Boy Scouts of America, Michight Sun Council	£661
estnectural - acherna lo acros you	26 6 I
ജനംക്ഷില് നലംഭത്തിന്റെ ഇതില് ഇതി. മനംക്ഷി നലംഭാഷിയ ഇതില്ലാം ഇതില	663 6661
Arctic Audubon Society	566L
arinadria-resonizua ni nomow arizala	£661
Alesta Selmonid Education Program	6661
Alseita Crippied Children & Adutts, Inc. Alseita Crippied Children & Adutts, Inc.	1883 1883
Aleste Crippied Children & Adults, Inc.	£561
Services Community Services	5 6 1
Unside the City School District - HAFFA Junior Livestock Auction - Fairbanks	666L 666L
Tund diversions School Pund	£661
Kodisk Women's Recourse and Crisic Center	E661
Kodak Senior Center	E661
Kodisk Brother Francis Homeless Sheller Kodisk Public Brostossting Corporation	666 L 666 L
Kodisk Arts Council	£661
Round and Astronomy	E661
Bering See Women's Group Holy Resumedion Pussian Orthodox Church	666 L 666 L
Yelecter Netwo Association-Youth Science Camp	E661
St. Vincent DePart - Juneau	E66 L
notacona construct artest resolution	666 L
econology yitting the standard and the standard terrain and the standard terrain of the standard terra	2661 2661
Side Teen Resource Center	E661
Lavesen steuts mills	1 86 3
Sheldon Museum and Cultural Center, Inc. Sifika Summer Music Feetival	566L
Sheldon Jackson College	1863 1863
Prince of Weles Emergency Resources (Creig)	£661
Perseverantice These	E661
Perseverance Theere	2661 2661
Liner Frae, Inc.	E061
Bechard Youth Services	E661
Anordany and a second	6 68 1
Junesu Jess and Clessics Junesu Lyric Opera	1863 1863
foruoD settinamuti & the userul.	6661
Lunesw Arts & Humanities Council	6 66 1
Hospics of Morenu	1863 1863
Hospice of Juneau	E661
Heines Senior Citizens, Inc.	£661
Glocy Hole - Junesu	£661
Friends of the Heines Borough Public Library Girl Scouts of America, Tongass Council	1863 1863
Central Council Titing? & Heids Indian Tribe	6661
Celholic Community Services	E661
Boy Scouts of America, Southeast Area Council Capital Community Broadcasting, Inc.	2661 2661
Boy Scouts of America. Southeau	E661
userial to stately playmentary pla	666L
userut to statistic glavardious gla	E661
Aleste Region Registron Center Aleste Region Registron Center	1863 1863
Women's Resource and Crisis Center	E661
Sterling Area Service Calcana	1861
Special Olympics - Central Peninsula Special Olympics - Central Peninsula	6661
South Perinsus Womens Services, Inc.	1863 1863
South Peninsula Womens Services, Inc.	6661
notationesh retained latinalit alushinen rituna	1883
soldothe Migh School Derby Soldothe Kight and Derby	1863 1863
Several Life Action Council - Domestic violence prevention	6661
Ecros constant themes	666 L
Sandows Save Our Sere Saveston Army	1863 1863
Her One Theathe Homer	E661
People Count	1863
	266L
Perinsula Winter Games	6661 6661
meonad alushinad	£661
North Perinada Chember of Commerce	866L
Mildalit Pool Foundation Minitahik Senior Chiltens	6661 6661
Middal Jr. Sr. High School	666L
eigmeT binosalá	1883
ICPHA Mildget Comp Team Lions Club of Kenal	2661 5881
Kenal/Soldoma Women's Resource Center KPNA Michael Comp.	2661 2661
Kenal Serior Connection	£661
	666L
semai saina Winka Waya Kana kaninana kanay	6661 6661
sman/notissinage0	"And"

000,01 000,01	tnemqoleveQ rituoY
000'1	Inemgoleved rituoY
2'500	Inemgeleved rituel
000,8	Community/Chvic Environment/Wildlife
000'S	elitbilwinemnosiva
3'00 0	sectors nametrates
000'9	Herrift Human Services
3'200	Community/Chric
3'000	Educetion Youth Development
006	noteouba
000'1	eentres annihititee
000'S1	settinemutterutter Anton Sovices
5'200	Health Human Services
000°S 005'6	eeiiinsmuhleeuiiuOlahA
000.1	CommunityChic Ana/Cutture/Humanities
5,000	Health fuman Services
000'0L	Education Health Human Services
3'000	Yourth Development
50'000	Inemocieved rough
3'000 4'000	Younh Development Younh Development
005'1	settinemult/enthu/tanA
000'9	settinsmuH/enthutho/anA
000'SI	Education Estimantumutiu Citation
5,000	Health Autors Services
5'200	settinemuH/eruttuOvervA
005'+ 005	Community/Civic Arts/Culture/Humanities
5'000	Environment/Wildlife
000°L	
5'200	eetiinamuHterutteOtehA eetiinamuHterutteOtehA
000'8	Arts/Cuffure/Humanities
000, I I	eeitinsmuH∖erutivo\tathA eeitinsmuH\erutivo\tathA
000'L	Health Haman Services
000'1	eestres namuhtmiseh
000°1	eeolynes namuffyttieeh anviora samuffyttieeh
5,500	sections namuritation
4,000	Your Development
000'L	Education Community/Civic
15,700	Heekin Human Services
000'01 10'000	Yound Development SettinamuHlanuhuChanA
000'1	Yourth Development
009'1	Fiemqoleved rhueY
000'9	Principane Company Strain Stra
000'9	settinamuHteruttuOtanA
5,000	Services Immity (11110)
5000 S	Recreation Leisure Activities Heeliivituman Services
000'1	Recreation Austernation
2,000 2,500	Heelin Human Services Heelin Human Services
000'5	actives name for the
005'5	Community/Chric
SLL 000'S	Education Heelivituman Services
5,000	Heelin's number
009	Environment/Wildine
05¥ 005'6	Ars/Cuiture/Humanities Ars/Coitures
5,000	estives namuriviliaeri
000'6	HORITY HUMAN Services
520 12	Recreation disure Activities Recreation disure Activities
000'1	Arts/Cutture/Humanities
430	Community/Civic
000'+	Recreation Letture Activities Health Furnan Services
1'350	Education
001	Community/Chric Community/Chric
00 L	Recretion/Lelsure Activities
000'1	Heelth'Human Services
3'000	Heelivitumen Services Heelivitumen Services
5'00 0 5'00 0	eechoes namuelvoteett
500	Hectergory elente Activities
JnuemA.	eqyTinoffecinegro

Year	Organization/Name	Region	Organization/Type
1993	Doyon Foundation Education Program	6	Education
1993	Doyon Foundation Education Program	6	Education
1993	Fairbanks Chamber of Commerce Spring Clean-Up	6	Environment/Wildfille
1993	Fairbanks Chamber of Commerce/Golden Days	6	Recreation Leisure Activities
1993 1993	Fairbanks Chamber of Commerce/Winter Camival	6	Recreation Leisure Activities Heatth/Human Services
1993	Fairbanks Community Food Bank Fairbanks Community Food Bank Service	6	Health/Human Services
1993	Fairbanks Concert Association	6	Arts/Culture/Humanities
1993	Fairbanks Concert Association	6	Arts/Culture/Humanities
1993	Fairbanks Counseling and Adoption	- 6	Health/Human Services
1993	Fairbanks Crisis Clinic Foundation	6	Health/Human Services
1993	Fairbanks Daily News-Miner-Newspapers in Education	6	Education
1993	Fairbanks Neighborhood Housing Svcs - Home ownership camp.	6	Community/Civic
1993	Feirbanks Summer Arts Feetival	6	Arts/Culture/Humanities
1993	Fairbanks Summer Arts Feetival	6	Arts/Culture/Humanities
1993 1993	Fairbanks Symphony Association	6	Arts/Culture/Humanities Arts/Culture/Humanities
1993	Fairbanks Symphony Association Fairbanks Symphony Association	6	Arts/Culture/Humanities
1993	Farthest North Girl Scout Council	6	Youth Development
1993	Friends of the University of Alaska Museum	6	Arts/Culture/Humanities
1993	Girl Scouts of America, Farthest North Council	- 6	Youth Development
1993	Hospice of Tanana Valley	6	Heelth/Human Services
1993	Hospice of Tanana Valley	6	Heelih/Human Services
1993	ice Aleska-Feitbanks	8	Recreation/Leisure Activities
1993	Literacy Council of Alaska	6	Education
1993	Monroe Foundation, Inc., Fairbanks	6	Education
1993 1993	Municipality of North Pole Chamber of Commerce	6	Community/Civic
1993	North Pole Middle School North Star Dance Foundation	6	Arts/Culture/Humanities
1993	Resource Center for Parants and Children	6	Health/Human Services
1993	Tanana Valley State Fair Association-Volunteer Recog. Event	6	Community/Civic
1993	Tanana Yukon Historical Society	6	Arts/Cultura/Humanities
1993	Tri-Valley School	6	Education
1993	UAF, Avian Energetics & Nutritional Ecology	6	Education
1993	United Way of Tanana Valley	6	Health/Human Services
1993	United Way of Tanana Valley	6	HasilivHuman Services
1993	United Way of Tanana Valley	6	Heelitvituman Services
1993	University of Alaska Fairbanka	6	Education
1993	University of Alaska Fairbanks	6	Education
1993	University of Alaska Fairbanka - Geology Department	6	Education Education
1993 1993	University of Alaska Fairbanks - Science Dept. Scholarship University of Alaska Foundation-Fine Arts Camp	6	Arts/Culture/Humanities
1993	World Eskimo Indian Olympics, Fairbanks	6	
1993	Kiwanis Club of Palmer	7	Community/Civic
1993	Masek Racing Kennels	7	Recreation/Leisure Activities
1993	Mid-Valley Seniors	7	Heelth/Human Services
1993	United Way of Matanuska Valley	7	Health/Human Services
1993	Valley Performing Arts	7	Arts/Culture/Humanities
1993	Valley Women's Resource Center	7	Health/Human Services
1993	Wastila Youth Soccar Association	7	Recreation/Leisure Activities
1993	Wasilia Youth Soccer Association	7	RecreationA.elsure Activities
1993 1993	Copper River Delta Institute Cordova Chamber of Commerce	6	Education Community/Civic
1993	Cordova Chamber of Commerce/Shorebird Festival	2	Recreation Leisure Activities
1993	KCHU		Arts/Culture/Humanities
1993	Prince William Sound Science Center	i	Environment/Wildlife
1993	University of Alaska - PWS Community College Theatre Conf.	6	Arts/Culture/Humanitiea
1993	Valdez Chamber of Commerce/Salmon Derby	8	Community/Civic
1993	Ataska Anthropological Association	9	Arts/Culturs/Humanities
1993	Alaska Eskimo Whaling Commission	9	Environment/Wildlife
1993	City of Barrow	9	Community/Civic
1993	Inuit Circumpolar Conference	. 9	Arts/Cultura/Humanities Arts/Cultura/Humanities
1993 1993	Inuplat History, Language & Cultural Commission KERW	9	Arts/Culture/Humanities
1993	North Slope Environmental Achievement Awards	9	Environment/Wild#fe
1993	City of Delta Junction, Delta Fair Association	10	Recreation Leisure Activities
1993	Eagle Historical Society of Alaska	10	Arts/Culture/Humanities
1993	Takeetna Historical Society	10	Arts/Culturs/Humanities
1993	Manillag Association	11	Heelih/Human Services
1993	Robert 'Aqqaluk' Newlin Sr. Memorial Trust	11	Education
			Statewide total
	· · · · ·		
Year	Organization/Name	Region	Organization/Type
1994	Unspecified Organizations	0	Arts/Culture/Humanitiea
1994	Unspecified Organizations	0	Arts/Culturs/Humanities
1994	Unspecified Organizations	0	Community/Civic
1994	Unspecified Organizations Unspecified Organizations	0	Community/Civic Education
1994 1994	Unspecified Organizations	0	Education
1994 1994	Unspecified Organizations	0	Environment/Wildlife
1994	Unspecified Organizations	ŏ	Environment/Wilditte
1994	Unspecified Organizations	ŏ	HeeWyHuman Services
1994	Unspecified Organizations	0	HeelitvHuman Services
1994	Unspectfed Organizations	0	Recreation/Leisure Activities
1994	Unspecified Organizations	0	Unspecified Type
1994	Unspecified Organizations	0	Youth Development
1994	Unspecified Organizations	0	Youth Development
1994	Alaska Academic Decatikon	1	Education
1994	Ataska Allance for Science Ataska Blathion Association	1	Recreation Activities
1994		•	

Amount 5,000

10,000 5,000 1,000

1,000 3,000 8,000

12,000

2,000 1,500 25,000 2,500 3,000

19,000 14,000 2,000

1,000

2,500 1,500 2,000 1,000 15,000

16,800 500 2,000 250 1,000 1,000 1,000 500 500

2,000 1,200 10,000 2,000 2,775

3,000 20,000 2,000 6,000 3,000 7,564 1,500 2,700 15,000 5,500 3,000 750 750 15,000 300 1,000 1,000 30,000 1,500 1,000 2,000 7,500 2,000 3,000 6,400 4,000 25,000 2,000 2,000 1,500 2,000 2.000 7,434,434

> Amount 231,900 19,465 616,596 4,039 385,106 57,712 78,875 6,055 347,100 50,085 24,488 492,837 179,993 5,408 2,500 5,000 1,000

ļ

1

1

Į

1

}

Year 1994	. Organization/fiame Alaska Bird Conference	Region 1	Organization/Type Environment/Wildlife
1994	Alaska Council on Economic Education	1	Education
1994 1994	Alaska Council on Economic Education Alaska Council on Economic Education	1	Education Education
1994	Alaska Council Trout Unimited	1	Environment/Wildlife
1994	Alaska Department of Fish and Game Research Fund	1	Environment/Wildlife
1994 1994	Alaska Ducks Unlimited	1	Environment/Wildlife
1994	Alaska Employer's Coalition Alaska Federation of Natives	1	Community/Civic Community/Civic
1994	Alsaka Federation of Nativas	1	Community/Civic
1994	Alaska Heart Rus	1	Recreation/Leisure Activit
1994 1994	Alaska Historical Society Alaska Native Foundation	1	Arts/Culture/Humanities Hesitiv/Human Services
1994	Alaska Netive Foundation	1	Health/Human Services
1994	Alaska Native Justice Center, Inc.	1	Community/Civic
1994 1994	Alaska Parenting News-Young Writters Contest Alaska Public Radio Network	1	Arts/Culture/Humanities Arts/Culture/Humanities
1994	Alaska Science & Engineering Fair	1	Education
1994	Alaska Science & Engineering Fair	1	Education
1994 1994	Alaska Space Academy Alaska State AFL-CIO	1	Education Community/Civic
1994	Alaska State Chember of Commerce/Annual Convention	i	Community/Civic
1994	Alaska State Chamber of Commerce/Legislative Workshop	1	Community/Civic
1994 1994	Alaska Statewide High School Science Symposium Alaska Trucking Association-Annual Convention	1	Education Community/Civic
1994	Alaska Women's Run	1	Recreation/Leisure Activit
1994	Alaskans for a Drug Free Youth	1	Health/Human Services
1994 1994	American Cancer Society/Alaska Chapter	1	Health/Human Services
1994	American Flaheries Society, Alaska Chapter Arctic Winter Gemes	1	Environment/Wildlife Recreation/Leisure Activit
1994	Armed Services of the YMCA of the USA	i	Health/Human Services
1994	Associated General Contractors of Alaska	1,	Community/Civic
1994 1994	Athletic Services of Alaska Big Brothers/Big Sisters of America	1	Pecreation/Leisure Activit Youth Development
1994	Blood Bank of Alaska	1	Heelit/Human Services
1994	Boys and Girls Club of Alaska	1	Youth Development
1994 1994	Boys and Girls Club of Alaska Bureau of Land Management-Resource Apprenticeship Prog.	1	Youth Development Education
1994	Close-Up Foundation	1	Education
1994	Cook Iniet Region Inc. Scholarship Fund	1	Education
1994 1994	Cook Inlet Region Inc. Scholarship Fund Easter Seal Society of Alaska	1	Education Health/Human Services
1994	Eizabeth Peratrovich Memoriai Fund	· 1	Community/Civic
1994	First Lady's Volunteer Awards	1	Community/Civic
1994 1994	Food Bank of Alaska Food Bank of Alaska	1	Health/Human Services
1994	Food Bank of Alaska	1	HeelitvHuman Services HeelitvHuman Services
1994	Governor's Annual Picnic	1	Community/Civic
1994	Health Feir, Inc.	1	Health/Human Services
1994 · 1994 ·	iditarod Trail Committee Inauguration Committee	1	Recreation/Leisure Activit Community/Civic
1994	International Institute of Municipal Clerks	1	Community/Civic
1994	Junior Achievement of Alaska-statewide programs	1	Youth Development
1994 1994	Kids Voting Literacy Council of Alaska	1	Education Education
1994	Literacy Council of Alaska	1	Education
1994	Multiple Bolerosis Society	1	Heelth/Human Services
1994 1994	National Audubon Saciety National Black Caucus of State Legislators	1	Environment/Wildlife Community/Civic
1994	National Management Association	i	Community/Civic
1994	National Society of Fund Raising Executives	1	Community/Civic
1994 1994	National Widemess Institute Nature Conservancy of Alaska	1	Environment/Wildlife Environment/Wildlife
1994	Nature Conservancy of Alaska	1	Environment/Wildlife
1994	Principals' Scholarship Program	1	Education
1994 1994	Resource Development Council Selvation Army	1	Environment/Wildlife
1994	Sen. Murkowski's Intern Program	1	Heelth/Human Services Education
1994	Society of Petroleum Engineers, UA chapter	1	Education
1994	Society of Petroleum Engineers-Scholarship program	1	Education
1994 1994	Special Olympics - Alaska Special Olympics - Alaska	1	Recreation/Leisure Activiti Recreation/Leisure Activiti
1994	State of Alaska, DF&G-Mine Site Rehabilitation Studies	1	Environment/WildRfe
1994	University of Alaska Foundation	1	Education
1994 1994	Unspecified Organizations Unspecified Organizations	1	Community/Civic Unspecified Type
1994	Very Special Arts Alaska	1	Arts/Culture/Humanities
1994	W.I.S.E. (Winning in Stronger Education)	1	Education
1994 1994	Western Association of Fish and Wildlife Agencies Women in Crisis and Counseling Assistance-Rural Outreach	1	Environment/Wildlife Health/Human Services
1994	Abused Women's Aid in Crisis	2	Health/Human Services
1994	Abused Women's Aid in Crists	2	Health/Human Services
1994 1 99 4	Alaska Academic Decathion	2	Education Arts/Culture/Humanities
	Alaska Center for the Performing Arts Alaska Center for the Performing Arts	2	Arts/Culture/Humanities
1994		-	
1994 1994	Alaska Chamber Singers	2	Arts/Culture/Humanities
1994 1994 1994	Aleska Chember Singers Aleska Children's Services	2	Health/Human Services
1994 1994	Alaska Chamber Singers	_	

Environment/Wildlife	2,000
Education	12,500
Education Education	13,000 2,500
Environment/Wildlife	2,500 1 0,00 0
Environment/Wildlife	51,400
Environment/Wildlife Community/Civic	3,00 0 1 ,00 0
Community/Civic	2,500
Community/Civic	2,500
Recreation/Leisure Activities	5,000
Arts/Culture/Humanities Hesitiv/Human Services	500 500
Health/Human Services	1,000
Community/Civic	2,500
Arts/Culture/Humanities Arts/Culture/Humanities	10,800 8,000
Education	9,000
Education	1,000
Education	500
Community/Civic Community/Civic	1,000 25,000
Community/Civic	2,500
Education	250
Community/Civic Recreation/Leisure Activities	250 5.000
Health/Human Services	5,000
Hesith/Human Services	5,000
Environment/Wildlife	5,000
Recreation/Leisure Activities Health/Human Services	1,000 1,000
Community/Civic	500
Recreation/Leisure Activities	500
Youth Development	4,000
Healt/Human Services Youth Development	1,000 1,100
Youth Development	30,000
Education	10,000
Education Education	6.000 5.000
Education	300
Health/Human Services	150
Community/Civic	500
Community/Civic Health/Human Services	1,000 7,500
Health/Human Services	2,000
Health/Human Services	100
Community/Chric	500
Health/Human Services Recreation/Leisure Activities	25,000 5,000
Community/Civic	500
Community/Civic	1,350
Youth Development Education	15,000 2,000
Education	2,000
Education	6,000
Heelih/Human Services Environment/Wildlife	5,000 1,780
Community/Civic	1,000
Community/Civic	500
Community/Civic	1,000
Environment/Wildfife Environment/Wildfife	10,000 40,000
Environmeni/Wildlife	1.000
Education	116,000
Environment/Wildlife Health/Human Services	25,000 5,000
Education	5,000
Education	200
Education	250
Recreation/Leisure Activities Recreation/Leisure Activities	50,000 1,000
Environment/WildRfe	45,000
Education	10,000
Community/Civic Unspecified Type	40.000 40,000
Arts/Culture/Humanities	1,000
Education	10,000
Environment/Wildlife	2,500
Healt/Human Services Healt/Human Services	1,00 0 3,00 0
Health/Human Services	400
Education	200
Arts/Culture/Humanities Arts/Culture/Humanities	2,000 1,000
Arts/Culture/Humanities	500
Health/Human Services	500
Community/Civic Community/Civic	750
Arts/Culture/Humanities	500 1,000

Amount

Year	Organization/Name	Region	Organization/Type	Amount
1994	Alaska Family Support Group	2	Health/Human Services	750
1994	Alaska Festival Theatre	2	Arts/Culture/Humanities	2,000 2,500
1994 1994	Alaska Foster Grandparent/Senior Companion Alaska Humane Society	2	Health/Human Services Community/Civic	2,500
1994	Aleska Junior Theater	2	Arts/Culture/Humanities	2,000
1994	Aleska Mineral & Energy Resource Education	2	Education	5,000
1994 1994	Aleska Mineral & Energy Resource Education Aleska Mountain Rescue Group	2	Education Healin/Human Services	270 750
1994	Alaska Moving Image Preservation Association	2	Arts/Culture/Humanities	100
1994	Alaska Pacific University	2	Education	160,000
1994 1994	Alseka Pacific University Alseka Peace Officers Association	2	Education Community/Civic	11,000 264
1994	Alaska Police Chaptain Ministries	2	Hesith/Human Services	300
1994	Aleska Science & Engineering Fair	2	Education	20 0
1994	Alaska Science & Engineering Fair	2	Education	785
1994 1994	Aleska Sied Dog and Racing Association-Exxon Open Aleska Women's Resource Center	2	Recreation/Leisure Activities Health/Human Services	10,000 300
1994	Alaska World Alfairs Council	2	Community/Chric	2,000
1994	Aleska's Youth: Ready for Work	2	Youth Development	1,000
1994 1994	Alaska's Youth: Ready for Work Alaskan AIDS Assistance Association	2	Youth Development Health/Human Services	450 1,000
1994	Alaskan AIDS Assistance Association	2	Health/Human Services	250
1994	Alaskan Scottish Club	2	Community/Civic	250
1994	Alaskans for Litter Prevention and Recycling	2	Environment/Wildlife	5,000
1994 1994	Alaskans for Litter Prevention and Recycling Alaskans for Olympic Gymnasts, Inc.	· 2 2	Environment/Wildlife Recreation/Leisure Activities	4,00 0 750
1994	Alpine Alternatives	2	Recreation/Leisure Activities	1,000
1994	Alpine Alternatives	2	Recreation/Leisure Activities	1,000
1994 1994	Atzheimers Disease Association of Alaska American Cancer Society/Anchorage Chapter	2	Health/Human Services Health/Human Services	150 550
1994	American Cancer Society/Anchorage Chapter	2	Healt/Human Services	10,000
1994	American Diabetes Association	2	Health/Human Services	1,500
1994	American Diabetes Association	2	Health/Human Services	100
1994 1994	American Heart Association - Anchorage American Red Cross	2	Health/Human Services Health/Human Services	1,000 7,500
1994	American Red Cross	2	Health/Human Services	150
1994	American Red Cross	2	Health/Human Services	750
1994 1994	Anchor Foster Care Association Anchorage ACES	2 2	Health/Human Services Recreation/Leisure Activities	200 1,000
1994	Anchorage Association for the Education of Young Children	2	Education	325
1994	Anchorage Association of Volunteer Administrators	2	Health/Human Services	15,000
1994	Anchorage Center for Families	2	Health/Human Services	2,000
1994 1994	Anchorage Chamber of Commerce Spring Clean-Up Anchorage Chamber of Commerce/Gold Pan Awards	2 2	Environment/Wildlife Community/Civic	25,000 2,500
1994	Anchorage Civic Opera	2	Arts/Culture/Humanities	10,000
1994	Anchorage Community YMCA	2	Health/Human Services	5,000
1994 1994	Anchorage Community YMCA Anchorage Concert Association	2 2	Heekt/Humen Services Arts/Culture/Humanities	1,000 13,000
1994	Anchorage Concert Association	2	Arts/Culture/Humanities	10,000
1994	Anchorage Creek Cleanup	2	Environment/Wildlife	2,000
1994 1994	Anchorage Delity News/Newspapers in Education Anchorage Festival of Music	2	Education Arts/Culture/Humanities	75,000 3,000
1994	Anchorage Folk Festival	2	Arts/Culture/Humanities	500
1994	Anchorage Historic Properties	2	Arts/Culture/Humanities	750
1994	Anchorage Hockey Association	2	Recreation/Leisure Activities	500
1994 1994	Anchorage Kids Place Project Anchorage Kids Place Project	2	Community/Civic Community/Civic	1,000 350
1994	Anchorage Library Foundation	2	Education	1,000
1994	Anchorage Lileracy Project	2	Education	7,400
1994 1994	Anchorage Medical Audilary Anchorage Montessori School	2 2	Healt/Human Services Education	400 750
1994	Anchorage Museum Association	2	Arts/Culture/Humanities	5,000
1994	Anchorage Museum Association	2	Arts/Culture/Humanities	5,000
1994	Anchorage Nordic Sid Patrol	2	Recreation/Leisure Activities	500
1994 1994	Anchorage Opera Association Anchorage Police Chaplin Ministry	2 2	Arts/Culture/Humanities Health/Human Services	5,0 00 2,0 00
1994	Anchorage Rescue Mission	2	Health/Human Services	700
1994	Anchorage Sports Association	- 2	Recreation/Leisure Activities	615
1994 1994	Anchorage Symphony Orchestra Anchorage Symphony Orchestra	2 2	Arts/Culture/Humanities Arts/Culture/Humanities	15,000 15,000
1994	Anchorage Symphony Orchastra	2	Arts/Culture/Humanities	2,500
1994	Anchorage Women's Club	2	Community/Civic	1,000
1994	Anchorage Writers Guild	2 2	Arts/Culture/Humanities Education	6 00
1994 1994	Anchorage Youth Court Anne Frank in the World	2	Arts/Culture/Humanities	2,500 2,000
1994	Anthony Estabrook/In-School Presentation	2	Health/Human Services	2,500
1994	ARCA (Association for Retarded Citizens)	2	Henith/Human Services	750
1994 1994	Astan Alaskan Cultural Center Assoc. of US Army/Ft. Richardson Playground Equipment	2 2	Arts/Culture/Humanities Recreation/Leisure Activities	500 500
1994	Aval	2	Education	1,000
1994	Ballet Alaska	2	Arts/Culture/Humanities	1,000
1994 1994	Bartlett High School Gymnastics Bayshore Elementary PTA	2 2	Recreation/Leisure Activities Education	500 750
1994	Bean's Cafe and Outreach Center	2	Health/Human Services	750
1994	Bean's Cafe and Outreach Center	2	Health/Human Services	4,000
1994	Bean's Cafe and Outreach Center	2	Health/Human Services	600
1994 1994	Better Business Bureau Big Brothers/ Big Sisters of Anchorage	2 2	Community/Civic Youth Development	500 1,000
1994	Big Brothers/Big Sisters of Anchorage	2	Youth Development	750
1994	Bird Treatment and Learning Center	2	Environment/Wildlife	25,000

1

Year	Organization/Name
1994	Bootstrape of America
1994	Bootstrape of America
1994	Bootstrape of America
1994	Boy Scouts of America - Anchorage
1994	Boy Scoute of America, Western Alaska Council
1994	Boy Scouts of America, Western Council- Scouting For Food
1994	CASA's for Children (Court-appointed Special Advocates)
1994	Challenge Alaska
1994	Cherle's Cleasic Cars
1994	Chugiak/Eagle Pliver Chember of Commerce
1994	City View Little League
1994	Civil Air Patroi
1994	Civil Air Patrol - Polaris Squadron
1994 1994	Clere House (Anchorage) Commonwealth North
1994	Cook Iniet Historical Society
1994	Council of Petroleum Accountants
1994	Covenant House Alaska
1994	Covenant House Alaska
1994	Crow Creek Pipes and Drums
1994	Dimond West Little League
1994	Eagle River Fine Arts Academy
1994	Eagle River Lions Club
1994	Eagle River Triathion
1994	Fellowship in Serving Humanity
1994	Fire Lake PTA
1994	Friends of the Library - Readmore Owl
1994	Friends of the Library - Readmore Owl
1994	Geophysical Society of Alaska
1994	Girl Scouts of America, Anchorage
1994	Girl Scouts of America, Troop 990 - Sustina Council
1994	Hilliop Ski Area
1994	Hope Cottages
1994	Hope Cottages
1994	Hospice of Anchorage
1994	Hugh O'Brien Youth Foundation Youth Foundation
1994	imaginatum:
1994 1994	Imaginarium Jesse L. Cerr Charity Fund Golf Tournament
1994	Junior Achievement of Alaska
1994	Junior Achievement of Alaska
1994	Junior Achievement of Alaska
1994	Junior Achievement of Anchorage
1994	KAKM
1994	KAKM
1994	KSKA
1994	KSKA
1994	Martin Luther King Jr. Foundation of Alaska
1994	McCaulay Manor
1994	Mental Health Consumers of Alaska
1994	Mountaineering Club of Ataska
1994	Multiple Scierosis Society
1994	Municipality of Anchorage
1994	Music Machine
1994	Mustang Booster Club
1994 1994	Nordic Skiling Association of Anchorage
	North to the Future Business and Professional Women's Club
1994 1994	Northem Lights Swim Club. OA Nanuk Lodge #355, Western Alaska Council BSA
1994	Okier Persons Action Group (OPAG)
1994	Out North Theatre Company
1994	Power Tesm
1994	Providence Health Care Foundation
1994	Providence Health Care Foundation
1994	Recource Apprenticeship Program for Students
1994	Selvation Army
1994	Service High School-Science Olympics
1994	
	Simonian Little League
1994	Simonian Little Leegue Simonian Little Leegue
1994	Simonian Little League Saciety of Women Engineers
1994 1994	Simonian Little Leegue Saclety of Women Engineers Society of Women Engineers
1994 1994 1994	Simonian Little Leegue Saclety of Women Engineers Society of Women Engineers Southcentral Courseling/Compeer
1994 1994 1994 1994	Simonian Little Leegue Society of Women Engineers Society of Women Engineers Soufficentral CourseRng/Compeer Special Needs Dey Care
1994 1994 1994 1994 1994 1994	Simonian Little Leegue Society of Women Engineers Society of Women Engineers Southcentral CounseRng/Compeer Special Needs Dey Care Special Needs Dey Care
1994 1994 1994 1994 1994 1994 1994	Simonian Little League Society of Women Engineers Society of Women Engineers Southcentral Counseing/Compeer Special Needs Dey Care Special Olympics - Alesta Speketacutar IncJunior Volieyball
1994 1994 1994 1994 1994 1994 1994	Simonian Little Leegue Society of Women Engineers Society of Women Engineers Southcentral Counseing/Compear Special Needs Day Care Special Nieds Day Care Special Olympics - Alaska Splicatouria IncJunior Volleyball St. Elizabeth Ann Seton Catholic School
1994 1994 1994 1994 1994 1994 1994 1994	Simonian Little Leegue Society of Women Engineers Society of Women Engineers Soufficentral CourseRng/Compeer Special Needs Dey Care Special Needs Dey Care Special Olympics - Alasta Spiketacutar IncJunior Volieyball St. Elizabeth Ann Seton Cetholic School STAR (Standing Together Against Rape)
1994 1994 1994 1994 1994 1994 1994 1994	Simonian Little Leegue Society of Women Engineers Society of Women Engineers Southcentral Counseing/Compeer Special Needs Dey Care Special Needs Dey Care Special Olympics - Alaska Splictacutar IncJunior Volleyball St. Elizabeth Ann Seton Cathofic School STAR (Standing Together Against Rape) STAR (Standing Together Against Rape)
1994 1994 1994 1994 1994 1994 1994 1994	Simonian Little Leegue Society of Women Engineers Society of Women Engineers Southcentral Counseiing/Compeer Special Needs Dey Care Special Needs Dey Care Special Needs Dey Care Special Otympics - Alaska Spiketacutar IncJuntor Volleyball St. Elizabeth Ann Seton Cetholic School STAR (Standing Together Against Rape) STAR (Standing Together Against Rape) STAR (Standing Together Against Rape)
1994 1994 1994 1994 1994 1994 1994 1994	Simonian Little Leegue Society of Women Engineers Society of Women Engineers Southcentral Counseing/Compeer Special Needs Day Care Special Needs Day Care Stare (Standing Together Against Rape) Stare (Standing Together Against Rape) Stare (Standing Together Against Rape) Stare (Standing Together Against Rape) Stare (Standing Together Against Rape)
1994 1994 1994 1994 1994 1994 1994 1994	Simonian Little Leegue Society of Women Engineers Society of Women Engineers Southcentral Counseiing/Compeer Special Needs Dey Care Special Needs Dey Care Special Needs Dey Care Special Otympics - Alaska Spiketacutar IncJuntor Volleyball St. Elizabeth Ann Seton Cetholic School STAR (Standing Together Against Rape) STAR (Standing Together Against Rape) STAR (Standing Together Against Rape)
1994 1994 1994 1994 1994 1994 1994 1994	Simonian Little Leegue Society of Women Engineers Society of Women Engineers Southcentral CourseRing/Compeer Special Needs Day Care Special Needs Day Care State (Standing Together Against Rape) STAR (Standing Together Against Rape) STAR (Standing Together Against Rape) State (Leedership Project - Ready for Work Competition Umoja Community Association
1994 1994 1994 1994 1994 1994 1994 1994	Simonian Little Leegue Society of Women Engineers Society of Women Engineers Southcentral CourseRng/Compeer Special Needs Dey Care Special Needs Dey Care State (Standing Together Against Rape) STAR (Standing Together Against Rape) State (Standing Together Against Rape) State (Leedership Project - Ready for Work Competition Umoja Community Association Umbed Way of Anchorage
1994 1994 1994 1994 1994 1994 1994 1994	Simonian Little Leegue Society of Women Engineers Society of Women Engineers Southcentral Counseling/Compeer Special Needs Day Care Special Needs Day Care Special Needs Day Care Special Olympics - Alaska Splictacutar IncJunior Volleyball St. Elizabeth Ann Seton Catholic School STAR (Standing Together Against Rape) STAR (Standing Together Against Rape) STAR (Standing Together Against Rape) STAR (Standing Together Against Rape) StAR (Standing Together Against Rape) Student Leedership Project - Ready for Work Competition Umoja Community Association Umidel Way of Anchorage United Way of Anchorage
1994 1994 1994 1994 1994 1994 1994 1994	Simonian Little Leegue Society of Women Engineers Society of Women Engineers Southcentral CounseRng/Compeer Special Needs Dey Care Special Needs Dey Care State (Standing Together Against Rape) STAR (Standing Together Against Rape) Student Leedership Project - Ready for Work Competition Umited Community Association United Way of Anchorage University of Alaska Anchorage University of Alaska Small Businesa Development Center
1994 1994 1994 1994 1994 1994 1994 1994	Simonian Little Leegue Society of Women Engineers Society of Women Engineers Southcentral Counseiing/Compeer Special Needs Dey Care Special Needs Dey Care Special Oympics - Alaska Splicatourial riceturior Volleyball St. Elizabeth Ann Seton Catholic School STAR (Standing Together Against Rape) STAR (Standing Together Against Rape) Student Leedership Project - Ready for Work Competition Umide Way of Anchorage University of Alaska Anchorage University of Alaska Anchorage University of Alaska Small Business Development Center Volumeers of America
1994 1994 1994 1994 1994 1994 1994 1994	Simonian Little Leegue Society of Women Engineers Society of Women Engineers Southcentral CourseIng/Compeer Special Needs Day Care Special Course Special Course State (Standing Together Against Rape) STAR (Standing Together Against Rape) STAR (Standing Together Against Rape) STAR (Standing Together Against Rape) STAR (Standing Together Against Rape) State (Leedership Project - Ready for Work Competition Umoja Community Association Umoja Community Association University of Alaska Anchorage University of Alaska Small Businesa Development Center Volutiers of America
1994 1994 1994 1994 1994 1994 1994 1994	Simonian Little Leegue Society of Women Engineers Society of Women Engineers Southcentral CourseBing/Compeer Special Needs Day Care Special Needs Day Care State (Standing Together Against Rape) STAR (Standing Together Against Rape) STAR (Standing Together Against Rape) STAR (Standing Together Against Rape) State (Leedership Project - Ready for Work Competition Umoja Community Association Umoja Community Association University of Alaska Anchorage University of Alaska Care of Anchorage University of Alaska Care of Anchorage, Women of Achievement Awards Alaska Council Trout Unimited
1994 1994 1994 1994 1994 1994 1994 1994	Simonian Little Leegue Society of Women Engineers Society of Women Engineers Southcentral CourseIng/Compeer Special Needs Day Care Special Course Special Course State (Standing Together Against Rape) STAR (Standing Together Against Rape) STAR (Standing Together Against Rape) STAR (Standing Together Against Rape) STAR (Standing Together Against Rape) State (Leedership Project - Ready for Work Competition Umoja Community Association Umoja Community Association University of Alaska Anchorage University of Alaska Small Businesa Development Center Volutiers of America

Organization/Type	Amount
Education	5,000 200
Education	7.500
Youth Development	3,000
Youth Development	9,000
Youth Development	5,000
Heelth/Human Services	500
Recreation/Leisure Activities	2,000
Recreation/Leisure Activities	1,000
Community/Chric	2,000
Recreation/Leisure Activities	250
Heelih/Human Services	750
Health/Human Services	500
Healt/Vituman Services	200
Community/Chric	2,000
Arts/Culture/Humanitiee	1,000 500
Community/Civic Healt/Human Services	6,000
Health/Human Services	100
Arts/Culture/Humanities	500
Recreation/Leisure Activities	300
Arts/Culture/Humanities	2.000
Community/Civic	1.000
Recreation/Leisure Activities	1,000
Health/Human Services	150
Education	500
Education	500
Education	10.000
Community/Civic	100
Youth Development	3,000
Youth Development	500
Recreation/Leisure Activities	250
Health/Human Services	. 300
Health/Human Services	100
Health/Human Services	2,000
Youth Development	1,000
Education	5,000
Education	10,000
Community/Civic	10,000
Youth Development	750
Youth Development	10,000
Youth Development	750
Youth Development Arts/Culture/Humanities	5,000 30,000
Arts/Culture/Humanities	12,000
Arts/Culture/Humanities	4,000
Arts/Culture/Humanities	3.500
Community/Civic	5,000
testh/tuman Services	5,000
Health/Human Services	250
Recreation/Leisure Activities	750
iseth/Human Services	300
Community/Civic	1,000
Arts/Culture/Humanities	7,500
Recreation/Leisure Activities	500
Recreation/Leisure Activities	5,000
Community/Civic	600
Recreation/Leisure Activities	500
Youth Development	750
Health/Human Services	100
Ans/Culture/Humanities	1,000
Arts/Culture/Humanities	250
Health/Human Services	2,500
Health/Human Services	10,000
Environment/Wildlife	7,500
Health/Human Services	1,770
Education	5,000
Recreation/Leisure Activities	300
Recreation/Leisure Activities	750
Community/Chric	500
Community/Civic Health/Human Services	750
Hestity/Human Services	1,000 2,000
Recreation/Leisure Activities	200
Recreation/Leisure Activities	160
Education	750
Health/Human Services	750
Health/Human Services	1,000
Health/Human Services	400
Youth Development	300
Community/Civic	750
Heatty/Human Services	255,000
Health/Human Services	15,000
Education	200
	5,000
Education	\$00
Education Health/Human Services	1,000
Education Education Heatth/Human Services Community/Civic	1,000 10,000
Education Health/Human Services	1,000

Year	Organization/Name	Region	Organization/Type
1994	American Cencer Society/Soldotna Chapter	3	Health/Human Services
1994	AMVETS Post 4	3	Community/Civic
1994	Boy Scouts of America - Kenal	3	Youth Development
1994	Boye and Girls Club of the Kensi Peninsula	3	Youth Development
1994 1994	Boys and Girls Club of the Kensi Peninsula Boys and Girls Club of the Kensi Peninsula	3	Youth Development Youth Development
1994	Boys and Girts Club of the Kenal Peninsula Boys and Girts Club of the Kenal Peninsula	3	Youth Development
1994	Central Peninsula High School	3	Education
1994	Chellenge Alaska	3	Recreation/Leisure Activities
1994	Cub Scoul Pack #35	3	Youth Development
1994	Curtey Ashfield Memorial Fund	3	Heelth/Human Services
1994	DARE - Central Peninsula Crime Stoppers	3	Community/Civic
1994 1994	Fratemal Order of Elks Lodge #2425 Kenai	3	Community/Civic Community/Civic
1994	Fratemat Order of Eliks Lodge #2706 Soldotha Homer Senior Cilizens, Inc.	3	Health/Human Services
1994	Homer Society of Netural History	3	Environment/Wildlife
1994	Hospice of Central Peninsula	3	Health/Human Services
1994	Hospice of Central Peninsula	3	Health/Human Services
1994	Hospics of Homer	3	Health/Human Services
1994 1994	Jey's Painting Company Junior Achievement of Alaska	3 3	Community/Civic Youth Development
1994	Junior Achievement of Alaska	3	Youth Development
1994	Kachemak Ski Club	3	Recreation/Leisura Activities
1994	KDLL - Alaska Public Radio	3	Arts/Culture/Humanities
1994	Kenal Arts & Humanities	3	Arts/Culture/Humanities
1994	Kenai Central High School	3	Education
1994	Kenal Chamber of Commerce	3	Community/Civic
1994 1994	Kenzi Community Library Kenzi Firafighters Association	3	Education Community/Civic
1994	Kenal High School/Basketball Camp	3	Recreation/Leisure Activities
1994	Kenal Little Leegue	3	Recreation/Leisure Activities
1994	Kensi Little Leegue	. 3	Recreation/Leisure Activities
1994	Kenai Middle School	3	Education
1994	Kenal Peninsula 4-H	3	Youth Development
1994 1994	Kenal Peninsula Borough Kenal Peninsula Remuch School District	3 3	Community/Civic Education
1994	Kenal Peninsula Borough School District Kenal Peninsula Borough School District-Soldotna Elementary	3	Education
1994	Kensi Peninsula Food Bank	3	Health/Human Services
1994	Kenal Peninsule Food Bank	3	Health/Human Services
1994	Kanal Paninsula Food Bank	3	Health/Human Services
1994	Kenal Peninsula Winter Games	3	Recreation/Leisure Activities
1994 1994	Kanal Panninsula United Way Kanal Panninsula United Way	3	Heelth/Human Services Heelth/Human Services
1994	Kensi Poliera Gulici	3	Arts/Culture/Humanities
1994	Kenal Senior Connection	3	Health/Human Services
1994	KPHA Midget Comp Team	3	Recreation/Leisure Activities
1994	Nikiski Jr. Sr. High School	3	Education
1994	Neldski Jr. Sr. High School	3	Education
1994 1994	Ninächik Fair Association Nänischik Sanior Center	3 3	Recreation/Leisure Activities Health/Human Services
1994	North Peninsula Chamber of Commerce	3	Community/Civic
1994	Peninsula Sied Dog Racing Association	3	Recreation/Leisure Activities
1994	People Count	3	Health/Human Services
1994	Roaver Peninsuta Program	3	Environment/Wildlife
1994	Russian Onhodox Church	3	Community/Civic
1994 1994	Seward Life Action Council Skyview High School	3 3	Healt/Human Services Education
1994	Skyview Hockey Booster Club	3	Recreation/Leisure Activities
1994	Soldona High School	3	Education
1994	South Peninsula Little Leegue	3	Recreation/Leisure Activities
1994	South Paninsule Womans Services, Inc.	3	Hesith/Human Services
1994	South Peninsula Womens Services, Inc.	3	Health/Human Services
1994 1994	Special Olympics - Central Peninsuta. Special Olympics - Central Peninsuta.	3	Recreation/Leisure Activities Recreation/Leisure Activities
1994	Unit Racovery Services	3	Health/Human Services
1994	Women'a Resource and Crisis Center	3	Health/Human Services
1994	Women's Resource and Crisis Center	3	Healt/Human Services
1994	Women's Resource and Crisis Center	3	Health/Human Services
1994	Alaska Raptor Rehabilitation Center Bio Brothers/Bio Sisters of Juneau	4	Environment/Wildlife Youth Development
1994 1994	Big Bromers/Big Sisters of Juneau Boy Scouts of America - Juneau		Youth Development
1994	Friends of the Halnes Borough Public Library	4	Education
1994	Gestinsau Human Services Corporation	4	Health/Human Services
1994	Giory Hole - Juneau	4	Health/Human Services
1994	Haines Senior Citizens, Inc.	4	Health/Human Services
1994 1994	Hospice of Juneau	4	Heelih/Human Services Heelih/Human Services
1994 1994	Hospice of Ketchikan Juneau Arts & Humanities Council		Arts/Culture/Humanitias
1994	Juneau Cooperative Christian Ministry	4	Health/Human Services
1994	Juneau Jazz and Classics	4	Arts/Culture/Humanities
1994	Juneau Symphony	4	Arts/Culture/Humanities
1994	Ketchikan Youth Services	4	Health/Human Services
1994 1994	Litter Free, Inc. Litter Free, Inc.	4	Environment/Wildlife Environment/Wildlife
1994	Litter Free, inc. Perseverance Theetre	•	Arts/Culture/Humanities
1994	Prince of Wales Emergency Resources (Craig)	4	Health/Human Services
1994	Sheldon Jackson College	4	Education
1994	Sheldon Jackson College	4	Education
1994	Sitica Summer Music Festival	4	Arts/Culture/Humanities
1994	Sitka Summer Music Festival	4	Arts/Culture/Humanities

1

1

1

Ì

 $\left[\right]$

1

ļ

}

ļ

Ĩ

Ì

1

]

]

1

)

7

1

Ameunt 300 750

800 700

1,000 750 10,000

500

3,153 4,000 100 1,000

500 600 175

667 2,000 5,000 500 5,500 1,000

750

150 27,350 2,000 500

3,000

500

250 2,000 600

100 200

200 500 2,000 2,000 1,000 1,770 500

250 2,000

1,018 15,000 1,000 1,000

2,000 2,000 2,500 2,000

1,000

1,000 2,000 1,005 2,000 2,000 2,000 2,000 2,500 2,000 40,000 10,000 2,000 2,500

Year	Organization/Name	Region	Organization/Type · Youth Development
1994 1994	Sitika Teen Resource Center		Youth Development
	Southeast Aleska Guidance Association		Health/Human Services
1994 1994	Wrangell House	-	Health/Human Services
1994	Wrangell House Wrangell Mental Health Services, Inc.	-	Health/Human Services
1994		5	Health/Human Services
1994	Bering Sea Women's Group	5	Heelth/Human Services
1994	Bristol Bay Nativa Corporation Education Foundation	5	Education
1994	Celleta Elders Council	5	Community/Civic
1994	Kodak Arts Council	5	Arts/Culture/Humanities
1994	Kodiak Arts Council	5	Arts/Culture/Humanities
1994	Kodak Brother Francis Homeless Sheller	5	Health/Human Services
1994	Kodiak Chamber of Commerce-Spring Clean Up	5	Environment/Wildlife
1994	Kodiak Women's Resource and Crisis Center	5	Health/Human Services
1994	Konlag Native Scholarship Fund	5	Education
1994	Southwest Alaska Municipal Conference	5	Community/Civic
1994	Unelaska City School District	5	Education
1994	4-H/FFA Junior Livestock Auction - Fairbanks	6	Youth Development
1994	Aleaka Crippled Children & Adults, Inc.	6	Health/Human Services
1994	Alaska Crippled Children & Adults, Inc.	6	Health/Human Services
1994	Alaska High School Science Symposium, Fairbanks	6	Education
1994	Alaska Women in Business-Fairbanks	6	Community/Civic
1994	Alyeska TAPS Aliance Charity Golf Tournament, Fairbanks	6	Community/Civic
1994	Arctic Bird Observatory	6	Environment/Wildlife
1994	Big Brothers/Big Sisters of Fairbanks	6	Youth Development
1994	Boy Scouts of America - Fairbanks	6	Youth Development Health/Human Services
1994	Breast Cancer Detection Center of Alaska	6	Health/Human Services
1994 1994	Breast Cancer Delection Center of Alaska Dense Equivation Education Brockers	6	Education
1994	Doyon Foundation Education Program Doyon Foundation Education Program	6	Education
1994	Fairbanks Amateur Hockey Association	6	Recreation/Leisure Activities
1994	Fairbanks Amaber of Commerce Spring Clean-Up	6	Environment/WildHie
1994	Fairbanks Chamber of Commerce/Solden Devs	6	Recreation Leisure Activities
1994	Fairbanks Chamber of Commerce/Winter Camival	6	Recreation Leisure Activities
1994	Fairbanks Concert Association	6	Arta/Cultura/Humanitias
1994	Fairbanks Concert Association	6	Arts/Culture/Humanities
1994	Falibanks Counseling and Adoption	6	Heelth/Human Services
1994	Fairbanks Daily News-Miner-Newspapers in Education	6	Education
1994	Fairbanks Historical Preservation Foundation	6	Arts/Culture/Humanities
1994	Fairbanks Industrial Development Corporation	6	Community/Civic
1994	Fairbanks Resource Agency	6	Heelth/Human Services
1994	Fairbanks Summer Arts Festival	6	Arts/Culture/Humanities
1994	Fairbanks Symphony Association	6	Arts/Culture/Humanities
1994	Fairbanks Symphony Association	6	Arts/Culture/Humanities
1994	Friends of the Tanana Valley Railroad	6	Community/Civic
1994	Friends of the University of Alaska Museum	6	Arts/Culture/Humanitias
1994	Gild Scouts of America, Farthest North Council	6	Youth Development
1994	Hospice of Tanana Valley	6	Health/Human Services
1994	ice Alaska-Fairbanks	6	Recreation/Leisure Activities
1994	Junior Achievement of Fairbanks	6	Youth Development
1994	Junior Achievement of Fairbanks	6	Youth Development
1994	Municipality of North Pole Chamber of Commerce	6	Community/Civic
1994	North Star Dance Foundation, Fairbanks	6	Arts/Culture/Humanitias
1994 1994	North Star Little League	6	Recreation/Leisure Activities
1994	Quota Club of Fairbanks	6	Education
1994	Resource Center for Parents and Children StarQuest, Fairbanka	6	Heekh/Human Services
1994	United Way of Tanana Valley	6	Education Health/Human Services
1994	United Way of Tanana Valley	6	Health/Human Services
1994	University of Alaska Fairbanks	6	Education
1994	University of Aleska Fairbanks - Accounting Club	6	Education
1994	University of Alaska Fairbanks - Biology & Widite Dept.	6	Education
1994	University of Alaska Fairbanks - Fish & WildRie Research	6	Environment/Wildlife
1994	University of Alaska Fairbanks - Petroleum Engineering	6	Education
1994	4-H/FFA Junior Livestock Auction - Palmer	7	Youth Development
1994	Kiwania Club of Palmer	7	Community/Civic
1994	Knik Canoers and Kayakers, Inc.	7	Recreation/Leisure Activities
1994	Knik Little Leegue	7	Recreation/Leisure Activities
1994	Mat-Su Amateur Hockey Association	7	Recreation/Lelsure Activities
1994	Paimer Little League, Inc.	7	Recreation/Leisure Activities
1994	United Way of Matanuska Valley	7	Health/Human Services
1994	Copper River Delta Institute	6	Education
1994	Copper River Delta-5th Alaska Bird Conference	6	Environment/Wildlife
1994	Cordova Chamber of Commerce/Shorebird Festival	6 .	Recreation/Leisure Activities
1994	KCHU Prince William Scient Forecasis Development Council	8 8	Arts/Culture/Humanities
1994 1994	Prince William Sound Economic Development Council Brince William Sound Science Center	8	Community/Civic Equironment/Mildlife
1994 1994	Prince William Sound Science Center United Way of Valdez	8	Environment/Wildlife Health/Human Services
1994	United way or valoez Valdez Convention and Visitors Bureau	8	Community/Civic
1994	Valdez Comselling Center	8	Health/Human Services
1994	Atak Mock Trial Team, Walnwright	9	Education
1994	Alaeka Estimo Whaling Commission	9	Environment/Wildille
1994	Arctic Economic Development Council	9	Community/Chric
1994	Arctic Education Foundation	9	Education
1994	Arctic Education Foundation	9	Education
1994	Atgasuk Search & Rescue	9	Heelth/Human Services
1994	Barrow Choir	9	Arts/Culture/Humanities
1994	Barrow Dancers	9	Arts/Culture/Humanities
1994	Barrow Flyers	9	Recreation/Leisure Activities
1994	Barrow Softball Association	. 9	Recreation/Leisure Activities

Amount 4,000 3,000 1,000 1,500 2,000 5,000 2,000 2,000 5,000 3,000 1,000 2,500 1,500 1,000 5,000 2,000 2,000 3,300 2,000 3,000 1,000 2,500 500 5,000 1,000 2,000 5,000 10,000 10,000 10,000

600 5,000 2,500

2,500 5,000 3,500 2,000 1,000 1,000 1,000 1,000 1,000 1,000 1,000 1,000

10,000 500 1,000 2,000 500 350 500 1,000 500 10,700

2,000 1,000 2,000 500 2,000 5,000 4,600 6,202 750

600

1,000

2,500 1,000 1,620 2,000 5,000 7,500 1,500 10,000 5,000 800

3,000 1,500 1,000 450

600 21,500 15,000 2,000 2,500 2,000

Year	Organization/Name	Region	Organization/Type	Amount
1994	Barrow Volunteer Fire Department	9	Health/Human Services	500
1994	City of Barrow	9	Community/Civic	2,000
1994	Inuit Circumpolar Conference	9	Arts/Culture/Humanities	2,500
1994	Kaldovik Eskimo Dance Group	9	Arts/Culture/Humanities	2,500
1994	KERW	9	Arts/Culture/Humanities	6,000 500
1994 1994	Keleli Reitan Dog Sled Team	9	Recreation/Leisure Activities Heelih/Human Services	1,300
1994	Older Persons Action Group, Barrow	9	Arts/Culture/Humanities	3,000
1994	Suurimmaanichat Dance Group Utukagmiut Dancers	9	Arts/Culture/Humanities	2,000
1994	Walnwright Dancers	9	Arts/Culture/Humanities	2,000
1994	City of Delta Junction, Delta Fair Association	10	Recreation/Leisure Activities	2,000
1994	Delta Library Association	10	Education	500
1994	Delta Library Association	10	Education	500
1994	Eagle Historical Society of Alaska	10	Arts/Culture/Humanities	2.000
1994	Interior Youth Basketball	10	Recreation/Leisure Activities	400
1994	Interior Youth Football Association	10	Recreation/Leisure Activities	250
1994	Project Christmas, Delta Junction	10	Heelih/Human Services	300
1994	Robert 'Aggaluit' Newlin Sr. Memorial Trust	11	Education	2.000
			Statewide total	4,791,681
Year	Organization/Name	Region	Organization/Type	Amount
1995	Unspecified Organizations	ŏ	Arts/Culture/Humsnities	226,899
1995	Unspecified Organizations	0	Arts/Culture/Humanities	19,465
1995	Unspecified Organizations	0	Community/Civic	1,055,687
1995	Unspecified Organizations	0	Community/Civic	4,039
1995	Unspecified Organizations	0	Education	576,874
1995	Unspecified Organizations	0	Education	57,712
1995	Unspecified Organizations	0	Environment/Wildlife	105,263
1995	Unspecified Organizations	0	Environment/Wildlife	6,055
1995	Unspecified Organizations	0	Health/Human Services	777,971
1995	Unspecified Organizations	0	Health/Human Services	50,085
1995	Unspecified Organizations	0	Recreation Leisure Activities	\$1,503
1995	Unspecified Organizations	0	Unspecified Type	426,080
1995	Unspecified Organizations	0	Youth Development	124,089
1995	Unspecified Organizations	0	Youth Development	5,408
1995	4-H/FFA Statewide	1	Youth Development	5,000
1995	Airican American Historical Society of Alaska	1	Arts/Culture/Humanities	5,000
1995	Air Force Association Aerospace Education Foundation	1	Education	500
1995	Alaska Academic Decethion	1	Education	2,500
1995	Alaska Alliance for Science	1	Education	5,000
1995	Alaska Association of School Governments	1	Education	250
1995	Alaska Council on Economic Education	1	Education	9,500
1995	Alaska Council on Economic Education	1	Education	7,000
1995	Alaska Council on Economic Education	1	Education	13,000
1995 1995	Alaska Council on Economic Education	1	Education	2,500
1995	Alaska Council Trout Unlimited Alaska Department of Fish and Game Research Fund	1	Environment/Wildlife Environment/Wildlife	7,500 51,400
1995	Alaska Federation of Natives	1	Community/Civic	2,500
1995	Alaska Federation of Natives	1	Community/Civic	5,000
1995	Alesta Health Fair	1	Heelth/Human Services	4,000
1995	Alaska Humanilies Forum	1	Arts/Culture/Humanities	2,500
1995	Alaska Native Foundation	1	Health/Human Services	250
1995	Alaska Native Justice Center, Inc.	1	Community/Civic	500
1995	Alaska Paranting News-Young Writters Contest	1	Arts/Culture/Humanities	6,300
1995	Alaska Public Radio Network	1	Arts/Culture/Humanities	8,000
1995	Alaska Resource Kit: Minerals & Energy	1	Environment/Wildlife	5.000
1995	Alaska Science & Engineering Fair	1	Education	9,000
1995	Alaska State AFL-CIO	1	Community/Civic	2,600
1995	Alaska State Chamber of Commerce/Annual Convention	1	Community/Civic	2,500
1995	Alaska State Chamber of Commerce/Legisletive Workshop	1	Community/Civic	2,500
1995	Alaska State Council on the Arts	1	Arts/Culture/Humanities	2,000
1995	Alaska Women in Businesa	1	Community/Civic	2,500
1995	Alaska Women'a Run	1	Recreation/Leisure Activities	5,000
1995	Alzheimers Disease Association of Alaska	1	Health/Human Services	750
1995	American Legion Auxiliary	1	Community/Civic	500
1995	American Legion Beseball Tournament Program	1	Recreation/Leisure Activities	25,000
1995	American Red Cross, Clera Barton Recognition	1	Health/Human Services	500
1995	American Red Cross/AWACS Family	1	Health/Human Services	740
1995 1995	American Society for Circumpolar Health Armed Services of the YMCA of the USA	1	Health/Human Services Health/Human Services	5,000
1995				200
1995	Armed Services of the YMCA of the USA Associated General Contractors of Alaska	1	Hesith/Human Services Community/Civic	1,000
1995	Associated Contractors of Alaska Athletic Services of Alaska	1	Recreation/Leleure Activities	500 500
1995	Big Brothers/Big Slaters of America	i	Youth Development	3,500
1995	Blacks in Government	1	Community/Civic	3,500
1995	Boys and Girls Club of Alaska	1	Youth Development	2,850
1995	Boys and Girls Club of Alaska	i	Youth Development	25,000
1995	Bureau of Land Management-Resource Apprenticeship Prog.	i	Education	5,000
1995	Camp Fire, Alaska Council	1	Youth Development	1,000
1995	Close-Up Foundation	1	Education	9,500
1995	Cook Inlet Region Inc. Scholarship Fund	1	Education	5,000
1995	Cook Inlet Region Inc. Scholarship Fund	1	Education	300
1995	Dollars for Dogs	1	Community/Civic	500
1995	Easter Seal Society of Alaska	1	Health/Human Services	500
1995	Environment & Natural Resources Institute	1	Environment/Wildlife	5,000
1995	First Lady's Volunteer Awards	1	Community/Civic	1,000
1995	Food Bank of Alaska	1	Health/Human Services	9,000
1995	Food Bank of Alaska	1	Heelth/Human Services	7,500
1995	Food Bank of Alaska	1	Health/Human Services	300
1995	Governor's Annual Picnic	1	Community/Civic	500

÷

t

Year	Organization/Name	Region	Organization/Type	4
1995	Health Fair, Inc.	1	Health/Human Services	
1995	iditarod Trail Committee	1	Recreation/Leisure Activities	
1995	International Association Drifting Contractors Golf Classic	1	Community/Civic	
1995	International Association for Bear Research	1	Environment/Wildlife	
1995	Junior Achievement of Alaska-statewide programs	1	Youth Development	
1995	Kenal Senior Connection	1	Health/Human Services	
1995	Kide Voting	1	Education Arts/Culture/Humanities	
1995	Koehnic Broadcast Corporation	1	Education	
1995	Literacy Council of Alaska	1	Education	
1995	Literacy Council of Alaska	1	Heelih/Human Services	
1995 1995	Multiple Scierosis Society	1	Health/Human Services	
1995	Multiple Scierosis Society National Engineers Week	1	Community/Civic	
1995	Nelional Organization of Women	i	Community/Civic	
1995	National Society of Fund Raleing Executives	i	Community/Civic	
1995	Nature Conservancy of Alaeka	i	Environment/Wildlife	
1995	Neture Conservancy of Alaska	i	Environment/Wildlife	
1995	Nature Conservancy of Alaska	1	Environment/Wildlife	
1995	Nevy League of the US, 1995 Air Show	1	Community/CMc	
1995	Principale' Scholarship Program	1	Education	1
1995	Reading is Fundamental	1	Education	
1995	Rotary International	1	Community/Civic	
1995	Salvation Army	1	Heelth/Human Services	
1995	Sen. Murkowski's Intern Program	1	Education	
1995	Special Olympics - Aleska	1	Recreation/Leisure Activities	
1995	State of Alaska, DF&G-Science Bowl	1	Environment/Wildlife	
1995	Suzuld Semmer Institute	1	Arts/Culture/Humanities	
1995	Teen Chellenge of Alaska	1	Youth Development	
1995	University of Alaska Foundation	1	Education	
1995	Unspecified Organizations	1	Community/Civic	
1995	Unspecified Organizations	1	Unspecified Type	
1995	Very Special Arts Alaska	1	Arts/Culture/Humenitias	
1995	Very Special Arts Alaska	1	Arts/Culture/Humanities	
1 9 95	Western States Project	1	Environment/Wildlife	
1995	Women in Crisis and Counseling Assistance-Rural Outreach	1	Health/Human Services	
1995	Youth Service Workshop	1	Youth Development	
1995	Anchorage Neighborhood Health Center	2	Health/Human Services	
1995	Girl Scouts, Susitna Council	2	Youth Development	
1995	Abbott-O-Rabbit Little Leegue	2	Recreation/Leieure Activities	
1995	Abused Women's Aid in Crisis	2	Health/Human Services	
1995	Abused Women's Ald in Crisis	2	Health/human Services Education	
1995 1995	Alaska Academic Decathion	2	Recreation/Leieure Activities	
1995	Alaska All Star Hockey Association Alaska Center for the Parlorning Arts	2	Arts/Cultura/Humanitias	
1995	Alaska Center for the Performing Atts	2	Arts/Culture/Humanities	
1995	Aleska Chamber Singers	2	Arts/Culture/Humanities	
1995	Alaska Children's Services	2	Health/tuman Services	
1995	Alaska Children's Services	2	Health/Human Services	
1995	Alaska Dence Company	2	Arts/Culture/Humanities	
1995	Alsska Dence Company	- 2	Arts/Culture/Humanities	
1995	Alaska Family Childcare Association	2	Health/Human Services	
1995	Aleska Festival Theatre	2	Arts/Culture/Humanities	
1995	Aleska Firebirds Hockey	. 2	Recreation/Leisure Activities	
1995	Aleska Foster Grandparent/Senior Companion	2	Health/Human Services	
1995	Alaska Junior Theater	2	Arts/Culture/Humanities	
1995	Aleska Karate Association	2	Recreation/Leisure Activities	
1995	Aleska Mineral & Energy Resource Education	2	Education	
1995	Aleska Mineral & Energy Resource Education	2	Education	
1995	Alaska Pacific University	2	Education	1
1995	Alaska Pacific University	2	Education	
1995	Aleska Peace Officers Association	2	Community/Civic	
1995	Aleska Police Chaptein Ministries	. 2	Health/Human Services	
1995	Alaska Prep Shootout	2	Recreation/Leisure Activities	
1995	Alaska Public Telecommunications - Library computer prog.	2	Education	
1995	Alaska Science & Engineering Feir Alaska Sid Education Foundation	2 2	Education Recreation/Leisure Activities	
1995		2		
1995 1995	Alaska Stid Education Foundation Alaska Sted Dog and Recing Association-Exxon Open	2	Recreation/Leisure Activities Recreation/Leisure Activities	
1995	Alaska Support Industry Allance Golf Tournament	2	Community/Civic	
1995	Alaska Women's Placource Center	2	Health/Human Services	
1995	Alaska World Affairs Council	2	Community/Chric	
1995	Aleska Zoo	2	Environment/Wikdlife	
1995	Alaska's Youth: Ready for Work	. 2	Youth Development	
1995	Alaskan AIDS Assistance Association	2	Health/Human Services	
1995	Alaskan AIDS Assistance Association	2	Health/Human Services	
1995	Alaskan Scottish Club	2	Community/Civic	
1995	Alaskans for Litter Prevention and Recycling	2	Environment/Wildlife	
1995	Alaskans for Litter Prevention and Recycling	2	Environment/Wildlife	
1995	Alpine Alternatives	2	Recreation/Leleure Activities	
1995	Alpine Alternatives	2	Recreation/Leisure Activities	
1995	Alzheimens Disease Association of Alaska	2	Health/Human Services	
1995	American Cancer Society/Anchorage Chapter	2	Health/Human Services	
1995	American Cancer Society/Anchorage Chapter	2	Health/Human Services	
1995	American Heart Association - Anchorage	2	Health/Human Services	
1995	American Heart Association - Anchorage	2	Health/Human Services	
1995	American Lung Association	2 2	Health/Human Services Health/Human Services	
1995 1995	American Red Cross American Red Cross	2	Health/Human Services	
1995	American Red Cross	2	Health/Human Services	
1995	American Ned Cross Anchor Foster Care Association	2	Health/Human Services	
	Laidente - Ablat Amera Langenarian			

Amount 25,000 5,000 2,500 2,000 12,500 3,000 500 10,000 2,000 4,000 250 750 1,000 1,000 1,500 25,000 40,000 1,000 250 120,000 22,000 250 5,000 800 50,000 1,259 175 500 15,000 40,000 40,000 2,000 1,000 10,000 1,000 400 15,000 2,000 1,275 30,000 2,000 200 6,500 6,000 5,000 500 1,500 250 3,000 1,000 250 2,000 1,000 2,500 2,500 250 10,000 250 120,000 10.000 500 500 1,000 4,500 861 500 750 10,000 1,200

.

74 1,000 12,000 1,000 1,000

200 500 12,000 5,000 1,000 250 150 1,000 10,150 5,000 50 500 750 7,500 150 250

Yeer	Organization/Name	Region	Organization/Type	Amount
1995	Anchor Foster Care Association	2	Health/Human Services	750
1995	Anchorage Association of Volunteer Administrators	2	Health/Human Services	15,000
1995	Anchorage Center for Families	2	Health/Human Services	2,000 5,000
1995	Anchorage Chamber of Commerce Alaska Materials Exchange	2	Community/Civic Environment/Wildlife	25,000
1995 1995	Anchorage Chamber of Commerce Spring Clean-Up Anchorage Chamber of Commerce/Gold Pan Awards	2	Community/Civic	3.000
1995	Anchorage Christian Schools Booster Club	2	Recreation/Leisure Activities	750
1995	Anchorage Civic Opera	2	Arts/Culture/Humanities	10,000
1995	Anchorage Civic Orchestra, inc.	2	Arts/Culture/Humanities	500
1995	Anchorage Community Theatre	2	Arts/Culture/Humanities	500
1995	Anchorage Community Theatre	2	Arts/Culture/Humanities	500
1995	Anchorage Community YMCA	2	Health/Human Services	7,000
1995	Anchorage Community YMCA	2	Health/Human Services Health/Human Services	500 750
1995 1995	Anchorage Community YMCA Anchorage Community YMCA	2	Health/Human Services	5,000
1995	Anchorage Concert Association	2	Arts/Culture/Humanities	15,000
1995	Anchorage Concert Association	2	Arts/Culture/Humanities	10,000
1995	Anchorage Concert Association	2	Arts/Culture/Humanities	4,720
1995	Anchorage Cooperative Preschool	2	Education	750
1995	Anchorage Creek Cleanup	2	Environment/Wildlife	10,000
1995	Anchorage Daily News/Neighbor to Neighbor	2	Health/Human Services	1,000
1995	Anchorage Delly News/Newspapers in Education	2	Education	75,000
1995	Anchorage Feelival of Music	2	Arts/Culture/Humanities	2,500
1995	Anchorage Figure Skating Club	2	Recreation/Leisure Activities	250
1995 1995	Anchorage Goju-Ryi Karate-Do Association Anchorage Historic Properties	2 2	Recreation/Leisure Activities Arts/Culture/Humanities	500 500
1995	Anchorage Hestoric Properties Anchorage Hockey Association	2	Recreation/Leisure Activities	500
1995	Anchorage Hockey Association	2	Recreation/Leisure Activities	1.800
1995	Anchorage Hockey Association	2	Recreation/Leisure Activities	500
1995	Anchorage Junior Nordic Leegue	2	Recreation/Leisure Activities	500
1995	Anchorage Kids Place Project	2	Community/Civic	1,000
1995	Anchorage Kids Place Project	2	Community/Civic	450
1995	Anchorage Latinos Lions Club	2	Community/Civic	500
1995	Anchorage Library Foundation	2	Education	250
1995	Anchorage Lions Club Golf Tournament	2	Community/Civic	600
1995	Anchorage Literacy Project	2	Education	2,500
1995 1995	Anchorage Literacy Project	2 2	Education Health/Human Services	6,400 500
1995	Anchorage Medical Audiliary Anchorage Museum Association	2	Arts/Culture/Humanities	10,000
1995	Anchorage Museum Association	2	Arts/Culture/Humanities	5,000
1995	Anchorage Neighborhood Health Center	2	Health/Human Services	15,000
1995	Anchorage Opera Association	2	Ans/Culture/Humanities	13,000
1995	Anchorage Opera Association	2	Arts/Culture/Humanities	5,000
1995	Anchorage Opera Association - Golf Tournament	2	Community/Civic	1,000
1995	Anchorage Petroleum Wives Club	2	Community/Civic	250
1995	Anchorage Petroleum Wives Club	2	Community/Civic	200
1995	Anchorage Police Cheplin Ministry	2	Health/Human Services	1,500
1995 1995	Anchorage Rescue Mission	2 2	Health/Human Services Health/Human Services	1,000 550
1995	Anchorage Rescue Mission Anchorage School Business Partnership Program	2	Education	500
1995	Anchorage Science Olympics	2	Education	5.000
1995	Anchorage Symphony Golf Tournament	2	Community/Civic	650
1995	Anchorage Symphony Orchestra	2	Arts/Culture/Humanities	14.000
1995	Anchorage Symphony Orchestra	2	Arts/Culture/Humanities	500
1995	Anchorage Symphony Orchestra	2	Arts/Cultura/Humanities	15,000
1995	Anchorage Symphony Orchestra	2	Arts/Culture/Humanities	9,200
1995	Anchorage Vocational and Academic Institute of Learning	2	Education	7,000
1995	Anchorage Waldorf Education Association	2	Education	750
1995	Anchorage West Little Leegue	2	Recreation/Leisure Activities	500
1995	Anchorage Writers Guild	2	Arts/Culture/Humanities	250
1995 1995	Anchorage Youth Court Anthony Estabrook/In-School Presentation	2 2	Education Health/Human Services	2,000 2,500
1995	Arctic Winter Games	. 2	Recreation/Leisure Activities	5,000
1995	Asian Alaskan Cultural Center	2	Arts/Culture/Humanities	500
1995	Alhenium Middle School	2	Education	750
1995	Austin Lethrop High School	2	Education	250
1995	Aval	2	Education	1,000
1995	Bartlett High School Gymnastics	2	Recreation/Leisure Activities	500
1995	Bayshore Elementary PTA	2	Education	500
1995	Been's Cale and Outreach Center	2	Hesith/Human Services	750
1995	Bean's Cale and Outreach Center	2	Health/Human Services	4,000
1995 1995	Bean's Cale and Outreach Center Big Brothers/ Big Sisters of Anchorage	2 2	Health/Human Services Youth Development	600 1.000
1995	Big Brothers/Big Sisters of Anchorage	2	Youth Development	2.000
1995	Big Brothers/Big Sisters of Anchorage	2	Youth Development	750
1995	Bird Treetment and Learning Center	2	Environment/Wildlife	15,000
1995	Bleck Arts North	2	Arts/Culture/Humanities	500
1995	Bootstraps of America	2	Education	5,000
1995	Bootstraps of America	2	Education	5,000
1995	Bootstraps of America	2	Education	250
1995	Bootstraps of America	2	Education	200
1995	Bowman Open Optional Program Steering Committee	2	Education	750
1995 1995	Boy Scouts of America Golf Tournament Boy Scouts of America, Cub Scout Pack 219	2 2	Community/Civic Youth Development	750
1995	Boy Scouts of America, Cab Scout Pack 219 Boy Scouts of America, Troop #183	2	Youth Development	750 500
1995	Boy Scouts of America, Western Aleska Council	2	Youth Development	5.000
1995	Boy Scouts of America, Western Alaska Council	2	Youth Development	750
1995	Boy Scouts of America, Western Alaska Council	2	Youth Development	3,000
1995	Boy Scouts of America, Western Council- Scouting For Food	2	Youth Development	5,000
1995	Boy Scouts of America-Distinguished Cilizen of the Year	2	Youth Development	1,000

Ţ

ŗ

l

-

Year	Organization/Name	Region	Organization/Type	Amount
1995	Boy Scouts of America-Friends of Scouting -Western Council	2	Youth Development	1,000
1995	Boys and Girls Club of Anchorage	2	Youth Development	500
1995	Boys and Girls Club of Anchorage	2	Youth Development	1,500 1,500
1995 1995	Boys and Girls Club of Anchorage Boys and Girls Club of Anchorage	2	Youth Development Youth Development	250
1995	Brother Francis Shelter	2	Health/Human Services	2.500
1995	Camp Fire Aleska Council	2	Youth Development	17.500
1995	Campbell Elementary PTA	2	Education	500
1995	CASA's for Children (Court-sppointed Special Advocates)	2	Health/Human Services	2,000
1995	Catholic Social Services	2	Health/Human Services	1,680
1995	Challenge Alaska	2	Recreation/Leisure Activities	1,000
1995	Churty Golf Classic	2	Community/Civic	740
1995	Charle's Classic Cars	2	Recreation/Leisure Activities	750
1995	Chester Valley Elementary School	2	Education	143
1995	Christmas in May-Housing Renovation Program	2	Community/Civic	2,500 1,000
1995	Chugachmiut	2	Education	4.000
1995 1995	Chugiak/Eagle River Chamber of Commerce City View Little League	2	Community/Civic Recreation/Leisure Activities	250
1995	City view Line Line under	2	Health/Human Services	750
1995	Civil Air Patrol - Polaris Squadron	2	Hesth/Human Services	500
1995	Clere House (Anchorage)	2	Health/Human Services	7,500
1995	Clara House (Anchorage)	2	Heelth/Human Services	200
1995	Commonwealth North	2	Community/Civic	2,000
1995	Cook Inlet Region Inc. Golf Classic	2	Recreation/Leisure Activities	2,000
1995	Cougar Tip-Oll Toumament	2	Recreation/Leleure Activities	1,000
1995	Covenant House Alaska	2	Health/Human Services	25,000
1995	Covenant House Alaska	2	Health/Human Services	5,000
1995	Covenant House Alaska	2	Health/Human Services	6,000
1995	Covenant House Alaska	2	Health/Human Services	200
1995 1995	Denail ice Club Santa Shuta Sha Ada Anadamu	2	Recreation/Leisure Activities Arts/Culture/Humanities	500 2.000
1995	Eagle River Fine Arts Academy	2		2,000
1995	Eagle River Lions Club Eagle River Triethion	2	Community/Civic Recreation/Leisure Activities	500
1995	Ebony Cultural Club, Service High School	2	Arts/Culture/Humanities	750
1995	Family Support, Special Supported Employment & Living	2	Health/Human Services	500
1995	Fellowship in Serving Humanity	2	Health/Human Services	450
1995	Fellowship in Serving Humanity Golf Tournament	2	Community/Civic	150
1995	First Annual Mayor's Recital	2	Arts/Culture/Humanities	175
1995	Food Bank Golf Tournament	2	Community/Civic	500
1995	Filends of the Library	2	Education	1,500
1995	Filends of the Library - Readmore Owl	2	Education	350
1995	Friends of the Library - Readmore Owl	2	Education	3,000
1995	Friends of the Library - Readmore Owl	2	Education	5,000
1995	Girdwood Center for Visual Arts	2	Arts/Culture/Humanities	500
1995 1995	Girl Scouts of America, Anchorage	2	Youth Development Education	3,000 750
1995	Grace Christian School Hillico Ski Area	2	Recreation/Leisure Activities	300
1995	Hope Cottages	2	Health/Human Services	3,000
1995	Hope Cottages	2	Heelth/Human Services	2,500
1995	Hope Cottages	2	Health/Human Services	300
1995	Hope Cottages	2	Heelth/Human Services	100
1995	Hospice of Anchorage	2	Heelth/Human Services	2,000
1995	Imaginarium	2	Education	20,000
1995	Imagina/tum	2	Education	5,000
1995	imaginartum	2	Education	10,000
1995	Intervention Helpline	2	Health/Human Services	500
1995	Izaak Watton Recreation/Leisure Activities Park	2	Recreation/Leisure Activities	250 10,000
1995 1995	Jesse L. Carr Charity Fund Gotf Tournament Joy Child Development Center	2	Community/Civic Education	750
1995	Junior Achievement of Alaska	2	Youth Development	10,000
1995	Junior Achievement of Alaska	2	Youth Development	10,000
1995	Junior Achievement of Alaska	2	Youth Development	750
1995	Junior Achievement of Anchorage	2	Youth Development	5,000
1995	KARM	2	Arts/Culture/Humanities	12,000
1995	KSKA	2	Arts/Culture/Humanities	4,000
1995	Martin Luther King Jr. Foundation of Alaska	2	Community/Civic	4,000
1995	Mayor's Workforce Development Program	2	Community/Civic	700
1995 1995	McCauley Manor Nemotial Find Coll Tournament	2	Health/Human Services Community/Civic	5,000 350
1995	Memorial Fund Goff Tournament Mental Health Consumers of Alaska	2	Health/Human Services	350
1995	Midnight Sons Chorus	2	Arts/Culture/Humanities	100
1995	Mountain View Community Council	2	Community/Civic	810
1995	Muttiple Scierosis Society	2	Health/Human Services	500
1995	Music Machine	2	Arts/Culture/Humanities	2,000
1995	Music Machine	2	Arts/Culture/Humanities	275
1995	Mustang Booster Club	2	Recreation/Leisure Activities	500
1995	Nordic Skiling Association of Anchorage	2	Recreation/Leisure Activities	4,000
1995	North to the Future Business and Professional Women's Club	2	Community/Civic	250
1995	Northern Lights Swim Club	2	Recreation/Leisure Activities	100
1995	Nunaka Valley Little Leegue	2	Recreation/Leisure Activities	750
1995	Older Persons Action Group (OPAG)	2	Health/Human Services	200
1995 1995	Out North Theatre Company Petroleum Club of Anchorage Golf Tournament	2	Arts/Culture/Humanities Community/Civic	1,000 1,300
1995	Providence Alaska Foundation	2	Health/Human Services	3,000
1995	Providence Health Care Foundation	2	Heelth/Human Services	1,500
1995	Ptamigan Elementary	2	Education	280
1995	Resource Apprenticeship Program for Students	2	Environment/Wildlife	6,500
1995	Rotary Club	2	Community/CMc	500
1995	Selvation Army	2	Health/Human Services	2,400
1995	Science Olympiad Nationals, Colony Middle School	2	Education	500

	· · · · · · · · · · · · · · · · · · ·	Region
Year 1995	Organization/Name Ski Program for Youth Development	2
1995	Society of Pstroleum Engineers	2
1995 1995	Southcentral Aleska Sports Official Development Southcentral Aleska Youth	2
1995	Southcentral Counseling/Compeer	2
1995	Special Forces Association Chapter LVIII	2
1995 1995	Special Olympics - Alaska SL Elizabeth Ann Seton Catholic School	2
1995	SL Francis House	2
1995	STAR (Standing Together Against Rape)	2
1995 1995	STAR (Standing Together Against Rape) Tellding Anchorage: Conversations on Community	2
1995	Toest Thestre	2
1995	United Broadcasting	2 2
1995 1995	United Way of Anchorage United Way of Anchorage	2
1995	University of Alaska Anchorage	2
1995 1995	University of Alaska Anchorage University of Alaska Anchorage	2
1995	University of Alaska Anchorage	2
1995	Unspecified Organizations	2
1995 1995	Unspecified Organizations Wishbook/Anchorage Medical Auxiliary	2 2
1995	YMCA of Anchorage	2
1995	YWCA of Anchorage, Women of Achievement Awards	2
1995 1995	AFS USA, Inc High School student exchange program Alaska Ryfishers-Kenal River Cleanup	3
1995	Boy Scouts of America - Kenai	3
1995	Boy Scouts of America Troop 152	3
1995 1995	Boy Scouts of America Troop 152 Boys and Girls Club of the Kanal Peninsula	3 3
1995	Boys and Girls Club of the Kenal Peninsula	3
1995	Boys and Girls Club of the Kanai Peninsula	3
1995	Boys and Girls Club of the Kenal Paninsula	3
1995 1995	Boys and Girls Club of the Kenal Peninsula. Boys and Girls Club of the Kanal Peninsula.	3
1995	Boys and Girls Club of the Kenal Peninsula	3
1995	Brownie Troop 210 Cantral Paninsula Green Start	3 3
1995 1995	Califordia Alaska	3
1995	Curtey Ashfield Memorial Fund	3
1995	DARE - Central Peninsula Crime Stoppers Fratemal Order of Elks Lodge #2425 Kenai	3
1995 1995	Fratemal Order of Elks Lodge #2706 Soldotna	3
1995	Girl Scouts of America, Daisy Troop 50	3 -
1995 1995	Girl Scouts of America, Troop 990 - Sustina Council Homer Council on the Arts	3 3
1995	Homer Senior Citizens	3
1995	Hamer Senior Citizens, Inc.	3
1995 1995	Hospice of Central Peninsula Hospice of Central Peninsula	3
1995	Hospice of Central Peninsule	3
1995	Hospice of Homer	3 3
1995 1995	Junior Achievement of Alaska Junior Achievement of Alaska	3
1995	Kechemak Swim Club	3
1995	KDLL - Alaska Public Radio KEAG (Public Service Announcements)	3 3
1995 1995	Kenal Allance Gott Tournament	3
1995	Kenal Arts & Humaniliee	3
1995	Kenal Central High School	3 3
1995 1995	Kenal Chamber of Commerce Kenal Firefighters Association	3
1995	Kenai Litie Leegue	3
1995 1995	Kenal Middle School PTA Kenal Paninsula 4-H	3 3
1995	Kenal Paninsula Aerobic Sports Association	3
1995	Kenal Paninsula Borough	3 3
1995 1995	Kenal Peninsula College Kenal Peninsula Food Bank	3
1995	Kenal Peninsula Food Bank	3
1995	Kenal Peninsula Food Bank	3
1995 1995	Kenai Panninsula United Way Kenai Panninsula United Way	3
1995	Kenal Performers	3
1995	Kenai River Classic-Habitat protection	3
1995 1995	Kenal River Conservation Project Kenal River Guide Association	3
1995	Love, Inc.	3
1995	Nildski Jr. Sr. High School Ninst-the Febr Association	3 3
1995 1995	Niniichik Fair Aasoclation Niniichik Senior Center	3
1995	Minlichik Senior Center	3
1995	Ninlichik Senior Citizens Peninsula Piranhas	3
1995 1995	People Count	3
1995	People Count	3
1995 1995	Seward Life Action Council Skyview High School Basketball Booster Club	3
1995	Skyview Hockey Booster Club	3

Organization/Type	Amount
Recreation/Leisure Activities	750
Community/Civic Recreation/Leisure Activities	300 250
Youth Development	1,000
Health/Human Services	1,000
Community/Civic Recreation/Leisure Activities	750 100
Education	750
Health/Human Services	7,000
Health/Human Services Health/Human Services	1,000 300
Arts/Culture/Humanities	1,000
Arts/Cultura/Humanities	1,000
Arts/Culture/Humanities Health/Human Services	224 175,000
Health/Human Services	15,000
Education	300
Education Education	500 750
Education	750
Arts/Culture/Humanities	`4,700 500
Community/Civic Health/Human Services	500
Heelth/Human Services	5,500
Community/Civic	. 10,000
Education Environment/Wildfille	500
Youth Development	850
Youth Development	100 100
Youth Development Youth Development	2,200
Youth Development	600
Youth Development	2,500
Youth Development Youth Development	1,000 100
Youth Development	10,000
Youth Development	17,500 700
Youth Development Environment/Wildlife	200
Recreation/Leisure Activities	200
Health/Human Services	350 2.000
Community/Civic Community/Civic	100
Community/Civic	2,304
Youth Development	169 400
Youth Development Arts/Culture/Humanities	1,000
Health/Human Services	1,000
Health/Human Services Health/Human Services	4,000
Health/Human Services	2,000
Health/Human Services	1,000
Heelth/Human Services Youth Development	300
Youth Development	900
Recreation/Leisure Activities Arts/Culture/Humanities	2,000
Arts/Culture/Humanities	305
Community/Civic	300
Arts/Culture/Humanities Education	308 1,000
Community/Civic	2,000
Community/Civic	100
Recreation/Leisure Activities Education	1,150 750
Youth Development	1,031
Recreation/Leisure Activities	750 2.500
Community/Civic Education	2,500
Health/Human Services	5,000
Health/Human Services	4,000 1,000
Heelih/Human Services Heelih/Human Services	21,000
Heslih/Human Services	2,000
Arts/Culture/Humanities Environment/Wildlife	600 900
Environment/Wildlife	150,000
Recreation/Leisure Activities	1.000
Health/Human Services Education	250 370
Recreation/Leisure Activities	200
Health/Human Services Health/Human Services	500 1,000
Health/Human Services	1,000
Recreation Leisure Activities	200
Health/Human Services Health/Human Services	4.000 2.000
Health/Human Services	2,000
Recreation/Leisure Activities Recreation/Leisure Activities	500 150
New Devolution of Polymers	.50

1995 Solden Barn Samon Deby 3 CommunityChice 1995 Book Personal Mannas Barloss, Inc. 3 Meansthilders, Rahlders 1995 Book Omyeles - Central Personal 3 Meansthilders, Rahlders 1995 Book Omyeles - Central Personal 3 Meansthilders, Rahlders 1995 Book Omyeles - Central Personal 3 Meansthilders, Rahlders 1995 Meansthilders, Central Personal 3 Meansthilders, Rahlders 1995 Meansthilders, Central Personal 4 Meansthilders, Rahlders 1995 Meansthilders, Central Personal 4 Meansthilders, Rahlders 1995 Meansthilders, Central Personal 4 Meansthilders, Rahlders 1995 Meansthilders, Rahlders 4 Meansthilders, Rahlders 1995 Meansthilders, Rahlders 4 Meansthilders, Rahlders 1995 Meansthilders, Rahlders 4 Yealt Deelsgeneet 1995 Meansthilders, Rahlders 4 Meansthilders, Rahlders 1995 Meansthilders, Rahlders 4 Meansthilders	Year	Organization/Name	Region	Organization/Type
1965 South Pendinski Warnens Sartes, Inc. 3 HeatTriktman Sartes, Inc. 3 1965 South Pendinski Warnens Sartes, Inc. 3 Recreation Activities 1965 South Pendinski Warnens Sartes, Inc. 3 Recreation Activities 1965 Stocked Operator 3 Recreation Activities 3 1965 Ten COMP Production - Central Pendinul Messive aspont 3 HealthYkanna Sartes 1965 Ten COMP Production - Central Pendinul Messive aspont 3 HealthYkanna Sartes 1965 Mark Elles B 5 HealthYkanna Sartes 3 HealthYkanna Sartes 1965 Marks Elles B 6 Recreation Activities 6 Recreation Activities 4 1965 Marks Elles B 6 Recreation Activities 6 Recreation Activities 6 1965 Marks Elles B 6 Recreation Activities 6 Recreation Activities 6 1965 Marks Elles B 6 Recreation Activities 6 Recreation Activities 6 1966 Marks Elles B		• • • • • • • • • • • • • • • • • • • •	-	
1985 Social Paristania Warang Sancias Paci. 3 Head Nature Activities 1985 Social Organia - Artista Panistuk 3 Recreation Activities 1985 Social Organia - Artista Panistuk 3 Recreation Activities 1985 Social Organia - Artista Response appoint 3 Recreation Activities 1985 Unit Recorps Service 3 Head Nature Services 3 1985 Warang Service 3 Head Nature Services 3 1985 Marks Anth Social College 3 Head Nature Services 3 1985 Marks Anth Social Services 3 Head Nature Services 4 1985 Atask Anth Social Services 4 Environment/Wolfille 5 1985 Atask Anth Social Arthonics Torgan Concol 4 Head Nature Services 4 1985 Gel Social Arthonics Torgan Concol 4 Head Nature Services 4 1985 Gel Social Arthonics Torgan Concol 4 Head Nature Services 4 1985 Gel Social Arthonics Torgan Concol 4 Head Nature Serv		•	-	
1985 Special Clympics - comma Neurosci. 3 Neurosci. Active Active Service 1985 Turn Cliep Production - Central Penaticula Region expoort 3 NeuroPharmas. Barvices 1985 Turn Cliep Production - Central Penaticula Region expoort 3 NeuroPharmas. Barvices 1985 Ataba Ante Suphest 4 RecretationLesion Activities 1985 Ataba Ante Suphest 4 RecretationLesion Activities 1985 Ataba Elles & 4 RecretationLesion Activities 1985 Ataba Elles & 4 RecretationLesion Activities 1985 Ataba Elles & 4 RecretationLesion Activities 1985 Registration Activities 4 Nucli Development 1985 Gel Boond of America. Tragas Courcel 4 Nucli Development 1985 Gel Boond of America. Tragas Courcel 4 Nucli Development 1985 Gel Boond of America. Tragas Courcel 4 AutaCubintra/Munan.Biserica 1985 Gel Boond of America. Tragas Courcel 4 AutaCubintra/Munan.Biserica 1985 Gel Boond of America. Trag		·····	-	
1985 Stortey Lans Service Startey 3 HeatPolytana Services 1985 The Charle Production - Control Preliability Happice apport 3 HeatPolytana Services 1985 The Charle Production - Control Preliability Happice apport 3 HeatPolytana Services 1985 Marks Elles G 4 RecrateSonJestron Activities 1985 Marks Elles G 5 RecrateSonJestron Activities 1985 Marks Elles G 5 RecrateSonJestron Activities 1985 Registron Activities 4 HeatPolytana Services 1985 <			-	
1985 Tein Chair, Discussion - Center Petatolish Hospice support 3 HealthYstama Barkiss 1985 Unit Recovey Services 3 HealthYstama Services 1986 Witternish Recovey Services 3 HealthYstama Services 1987 Marks Elles B 4 Recretation Lettory Activities 1983 Marks Elles B 4 Environment/Violatie 1983 Marks Rept Rubuktition Center 4 Environment/Violatie 1983 Get Soute B Americs - Torgas Courd 4 Youth Development 1985 Get Soute B Americs - Torgas Courd 4 HealthYstama Services 1985 Janese Ads a Human Streic Courd 4 AntaCohura/Namatities 1985 Janese Ads a Human Streic Courd 4 AntaCohura/Namatities 1985 Janese Ads a Human Streic Courd 4 AntaCohura/Namatities			-	
1985 Unit Records Grain Control 3 HealthYstama Bevrices 1985 Atasta Am Southest 4 AttCChurchystama Bevrices 1983 Atasta Am Southest 4 AttCChurchystama Bevrices 1983 Atasta Am Southest 4 AttCChurchystama Bevrices 1983 Atasta Am Southest 4 Environment/Walling 1983 Atasta Rapter Attachation Center 4 Environment/Walling 1983 Atasta Rapter Attachation Center 4 Environment/Walling 1983 Big Brothen/Sig States of Annatus 4 Youth Development 1985 Gel Boont of Annatus 4 Youth Development 1985 Gel Boont of Annatus 4 Youth Development 1985 Gel Boont of Annatus 4 HeathYstama Services 1985 Gel Boont of Annatus 1 HeathYstama Services 1985 Mappic of Atantas 1 HeathYstama Services 1985 Anneu Atarta Center 4 HeathYstama Services 1985 Mappic of Atantas 1 HeathYstama Services 1985 Anneu Atarta Center 4 AtaCChura Manatus 1985 Mappic of Atantas 1 HeathYstama Services 1985 Anneu Atarta C			-	
1995 Aasta Aris Southest 4 Aut/Cuffure/Lumanities 1995 Aasta Ellis & Becrastion/Lesure Achivities 1995 Aasta Ellis & Becrastion/Lesure Achivities 1995 Aasta Ellis & Becrastion/Lesure Achivities 1995 Big forders/Dig States of Annaus Youth Development 1995 Big forders/Dig States of Annaus Youth Development 1995 Cahrlos Community Starkes Heath/Huma Services 1995 Cahrlos Community Starkes Heath/Huma Services 1995 Gel Soute of Annetica Tropass Cound Youth Development 1995 Gel Soute of Annetica Tropass Cound Heath/Huma Services 1995 Gel Soute of Annetica Cound Heath/Huma Services 1995 Marcice of Annetica Cound Heath/Huma Services 1995 Annese Anta S Humanities Cound, Inc. Annese/Anta Starkes 1995 Annese Anta S Humanities Cound, Inc. AntoCulture/Humanities 1995 Antolice Environment Humanities Education 1995 Rotrika Anna Ara A Humanities Cound, Inc. AntoCulture/Humanities 1995 Rotrika Anna Ara A Humanities Annophy Ara Humaniti	1995		-	Health/Human Services
1995 Ausie Ein B emerstönd-euro arknings 1995 Ausie Filte D Biorreitöndern Ausie Filter Emrisionen/Wildlife 1995 Ausie Riptor PaubBistion Center Emrisionen/Wildlife Emrisionen/Wildlife 1995 Ausie Riptor PaubBistion Center Emrisionen/Wildlife Emrisionen/Wildlife 1995 Catholic Cennund Paub Youth Development Youth Development 1995 Catholic Cennund Paub Youth Development Healt/Nama Services 1995 Catholic Cennund Paub Youth Development Healt/Nama Services 1995 Catholic Cennund Paub Youth Development Healt/Nama Services 1995 Anseu Ko & Amantile Cound Youth Development Healt/Nama Services 1995 Anseu Ko & Amantile Cound Anseu/CenterMunalities Anseu/CenterMunalities 1995 Anseu Ko & Amantile Cound, Inc. AntsColtranthumalities AntsColtranthumalities 1995 Ansee Max & Manatilea Cound, Inc. AntsColtranthumalities AntsColtranthumalities 1995 Ansee Max & Manatilea Cound, Inc. AntsColtranthumalities AntsColtranthumalities 1995 Litter Fres, Inc. Emristonen/Wildlife			-	
1953 Ausia: Bits B Environmet/Wildfle 1953 Ausia: Raptor Naubitation Center Environmet/Wildfle 1955 Ausia: Raptor Naubitation Center Environmet/Wildfle 1955 Bits Donard/B, State Ausou York: Developmet 1955 Bits Donard/B, State Ausou York: Developmet 1955 Get Sours & America: Trappas: Council York: Developmet 1955 Get Sours & America: Trappas: Council York: Developmet 1956 Get Sours & America: Trappas: Council York: Developmet 1957 Get Sours & America: Trappas: Council York: Developmet 1958 Get Sours & America: Trappas: Council HeathYshama Services 1959 America: America: Strappa: America: Trappas: Council HeathYshama Services 1950 America: America: Strappa: America: Trappas: Council HeathYshama Services 1951 America: America: Strappa: America: America: Strappa: America: America: Strappa: America: Am				
1955 Agais Report Adubtition Covier 4 Environment/Wildlife 1955 Big Robard Big State of America - Ameru Youth Development Youth Development 1955 Big Robard Big State of America - Ameru Youth Development HearthYama Bevice 1956 Califace Inform Devolution HearthYama Bevice HearthYama Bevice 1955 Gig Note - Ameru HearthYama Bevice HearthYama Bevice 1955 Gig Note - Ameru HearthYama Bevice HearthYama Bevice 1956 Hogic of Ameru HearthYama Bevice HearthYama Bevice 1957 Hogic of Ameru HearthYama Bevice HearthYama Bevice 1958 Hogic of Ameru HearthYama Bevice HearthYama Bevice 1959 Ameru And & Humatice Caunol HearthYama Bevice HearthYama Bevice 1959 Ameru And & Humatice Caunol HearthYama Bevice HearthYama Bevice 1950 Machdaa Thearte Balat Caulon HearthYama Bevice 1951 Machdaa Thearte Balat Caulon HearthYama Bevice 1952 MachChaa Thearte Balat ArtaChatharthya				
1995 Big Brönnertig Steine if Junsau 4 Yauft Development 1995 Big Brönnertig Steines America Jungas 4 Yauft Development 1993 Geschess Marma Services 4 Health/Huma Services 1993 Geschess Marma Services 4 Health/Huma Services 1995 Gel Scotts of America, Tongas Cound 4 Youft Development 1995 Hagke of America, Tongas Cound 4 Youft Development 1995 Hagke of America, Tongas Cound 4 Youft Development 1995 Hagke of America 6 8 4 1995 Janese Dugta Big Schot - 1005 Fal ASD Conterance 6 6 6 1995 Janese Jaza Big Schot - 1005 Fal ASD Conterance 4 America 6 1995 Janese Jaza Big Schot - 1005 Fal ASD Conterance 4 America 6 <td< th=""><td></td><td></td><th></th><td></td></td<>				
1995 Day Boose af America - Januari 4 Yauft Development 1995 Cashica Community Sarkies 4 Health/Human Sarkies 1995 Cashica Community Sarkies 4 Health/Human Sarkies 1995 Gath Scott of America, Torgass Cound 4 Yauft Development 1995 Gath Scott of America, Torgass Cound 4 Yauft Development 1995 Janesu Dagias High Schoot - 1005 Fall ASO Conference 4 America Dagias High Schoot - 1005 Fall ASO Conference 4 America Dagias High Schoot - 1005 Fall ASO Conference 4 America Dagias High Schoot - 1005 Fall ASO Conference 4 America Dagias High Schoot - 1005 Fall ASO Conference 4 Arts/Culture/Humanities 1995 Janeeu Jazz and Classics Ants/Culture/Humanities 4 Arts/Culture/Humanities 1995 Janeeu Jazz and Classics 4 Arts/Culture/Humanities 4 1995 Janeeu Jazz and Classics 4 Arts/Culture/Humanities 4 1995 Meeth America Concel 4 Arts/Culture/Humanities 4 1995 Meeth America Concel 4 Arts/Culture/Humanities<			•	
1985 Gashasi kuran Sankas Copolition 4 Yeah Devisioneria 1985 Gil Bous d'Améra, Togas Cound 4 Yath Devisioneria 1985 Gil Bous d'Améra, Togas Cound 4 Yath Devisioneria 1985 Gily Hole - Janes 4 HeathYlama Barkices 1985 Hapics d'Améra, Togas Cound 4 HeathYlama Barkices 1985 Annes At A Hamathes Cound 4 Ants/Gultur/Human Barkices 1985 Annes Atz and Clarkic 4 Ants/Gultur/Human Barkices 1985 Annes Atz and Clarkic 4 Ants/Gultur/Human Barkices 1985 Rethban Area Ats & Hamathes Cound, Inc. 4 Ants/Gultur/Human Barkices 1985 Rethban Area Ats & Hamathes Cound, Inc. 4 Ants/Gultur/Human Barkices 1985 Rethban Area Ats & Hamathes Cound, Inc. 4 Ants/Gultur/Human Barkices 1985 Rethban Area Ats Ats Hamathes Cound, Inc. 4 Ants/Gultur/Human Barkices 1985 Rethban Area Ats Ats Hamathes Cound, Inc. 4 Ants/Gultur/Human Barkices 1985 Rethastan Antas Colegi 4 <t< th=""><td></td><td></td><th>•</th><td></td></t<>			•	
1995 Girl Soute America, Tongass Cound 4 Yaah Development 1995 Girl Mote, Ameeu 4 Yaah Development 1995 Girly Hole, Ameeu 4 Health/Hama Services 1995 Hagkie of Ameeu 4 Health/Hama Services 1995 Hagkie of Kethikan 4 AmeuDouges Ryl School - 1005 Mal AASO Conterace 4 1995 Janeeu Douglas Ryl School - 1005 Mal AASO Conterace 4 AmeuDouges Ryl School - 1005 Mal AASO Conterace 1995 Materials Cauncia, Inc. 4 AmeuDouges Ryl School - 1005 Mal AASO Conterace 4 1995 Kethikan Ameu Ara & Humanities Counce, Inc. 4 AmeuDouges Ryl School - 1005 Mal AASO Conterace 4 1995 Kethikan Ameu Ara & Humanities Counce, Inc. 4 4 4 1995 Kethikan Ameu Ara & Humanities Counce, Inc. 4 4 4 1995 Neterikan These Bale 4 4 4 4 1995 Neterikan These Bale 4 4 4 4 4 1995 Neterikan These Bale 4 4 4 4 4 4 4 4		•		
1995 Girl Souris of America, Tongass Cound 4 Yearh Development 1995 Girl Souris of America 4 Healh/Human Services 1995 Hagko of America 4 Healh/Human Services 1995 Hagko of America 4 Healh/Human Services 1995 Hagko of America 4 Mathyluman Services 1995 Janess Ara & Humanities Cound, Inc. 4 Ants/Column/Humanities 1995 Laness Ara & Basis 4 Ants/Column/Humanities 1995 Laness Ara & Basis 4 Ants/Column/Humanities 1995 Laness Ara & Basis 4 Ants/Column/Humanities 1995 Lanes Fras, Inc. 4 Environmen/Wildlife 1995 Persevations Theste 4 Ants/Column/Humanities 1995 Persevations Theste 4 Ants/Column/Humanities 1995 Persevations Theste 4 Ants/Column/Humanities 1995 More of Wales Entry 4 Ants/Column/Humanities 1995 Sita Summer Muck Feathal 4 Ants/Column/Human				
1995 Goy Hole - Juneau 4 HealthNama Berkoes 1995 Haspics of Aneau 4 HealthNama Berkoes 1995 Janesu Ara & Hamatilise Condi 4 HealthNama Berkoes 1995 Janesu Ara & Hamatilise Condi 4 Arts/Cuture/Humanities 1995 Janesu Ara Mathatilise Condi 4 Arts/Cuture/Humanities 1995 Janesu Ara and Gaerics 4 Arts/Cuture/Humanities 1995 Janesu Ara and Gaerics 4 Arts/Cuture/Humanities 1995 Janesu Ara and Gaerics 4 Arts/Cuture/Humanities 1995 Libre Fon, Inc. 4 Arts/Cuture/Humanities 1995 Persovance Theste 4 Arts/Cuture/Humanities 1995 State Summer Music Ferly 4 Arts/Cuture/Humanities 1995 State Summer Musice Ferly 4 Arts/Cu		•	-	•
1995 Hospics of Ketrillion 4 Health/Rumarities Survices 1995 Annee Arbs & Humarities Concil, Inc. Education Education 1995 Annee Juzz and Cleakics Anticulturin/Lumarities Anticulturin/Lumarities 1995 Metchan Ansa Ark & Humarities Concil, Inc. Environment/Wildiffe Environment/Wildiffe 1995 Presenance Environment/Wildiffe Environment/Wildiffe Environment/Wildiffe 1995 Price of Wales Emriphory Resources (Orig) Health/Human Barkces Education 1995 Site Summer Musch Feethral Antic/Culturin/Humanities Education 1995 Site Summer Musch Feethral Antic/Culturin/Humanities Antic/Culturin/Humanities 1995 Site Summer Musch Feethral Antic/Culturin/Humanities Antic/Culturin/Humanities 1995 Site Summer Musch Feethral	1995	• • • • • • • • • • • • • • • • • • • •		•
1995 Amese Dougs High School - 1995 FAI ASS Contersons Addication transmission 1995 Amese Dougs High School - 1995 FAI ASS Contersons Education 1995 Amese Juzz and Cleakins Addication transmission 1995 Amese Juzz and Cleakins Addication transmission 1995 Metchian Ames Ara & Humanities Council, Inc. Addication transmission 1995 Kethian Ames Ara & Humanities Council, Inc. Addication transmission 1995 Littler Free, Inc. Environment/Wildlife 1995 Presenation Trastre Addication transmission 1995 Benetwarten Elevine Headifythumanitites 1995 Be		•	-	
1995 Juress Douglas Hefs School - 1995 Fall AKSG Conterance Education 1995 Jureeu Jazz and Cleakies AntiCultura/Humanities 1995 Anneeu Jazz and Cleakies AntiCultura/Humanities 1995 Kethkan Ansa Are & Humanities AntiCultura/Humanities 1995 Kethkan Theatre Balet AntiCultura/Humanities 1995 Litter Frae, Inc. AntiCultura/Humanities 1995 Litter Frae, Inc. Environmen/Wildfilfe 1995 Persevatince Theatre AntiCultura/Humanities 1995 Persevatince Theatre AntiCultura/Humanities 1995 Bites Empiron/ Records (Craig) Headh/Human Barcleae 1995 Bites Empiron/ Records (Craig) Headh/Human Barcleae 1995 Bites Empiron/ Records AntiCultura/Humanities 1995 Bites Empiron/ Records Headh/Human Barcleae 1995 Bites Agenat Femiry Malence AntiCultura/Humanities 1995 Bites Agenat Femiry Malence Headh/Humanities 1995 Bites Agenat Femiry Malence AntiCultura/Humanities 1995 Bites Empiron/ Records			-	
1995 Avecuta Arca X & Humanitias Cound, Inc. AvtaCuturr/Humanitias 1995 Kethäan An avta & Humanitias Cound, Inc. AvtaCuturr/Humanitias 1995 Kethään An avta & Humanitias Cound, Inc. AvtaCuturr/Humanitias 1995 Litter Free, Inc. Envitoamen/Wildfife 1995 Litter Free, Inc. Envitoamen/Wildfife 1995 Presevance Thetre AvtaCuturr/Humanitias 1995 Presevance Thetre AvtaCuturr/Humanitias 1995 Presevance Thetre AvtaCuturr/Humanitias 1995 Presevance Thetre AvtaCuturr/Humanitias 1995 Presevance Thetre Education 1995 Breton ductor Colega Education 1995 Breton Autson Colega Education 1995 Bisto Summer Must Festhal AvtaCuturr/Humanitias 1995 Sito Summer Must Festhal AvtaCuturr/Humanitias 1995 Sito Summer Must Festhal AvtaCuturr/Humanitias 1995 Southead Austa Cound Festhal 1995 Southead Austa Cound Festhal 1995 Southead Austa Cound Southead Austal 1995 Co			-	
1995 Kethian Area Arts & Humanities Counci, Inc. 4 Arts/Culturaritymanities 1995 Kethian Teatre Bake 4 Arts/Culturaritymanities 1995 Liter Free, Inc. 4 Environment/Wildlife 1995 Persevance Theste 4 Arts/Culturaritymanities 1995 Persevance Theste 4 Arts/Culturaritymanities 1995 Persevance Theste 4 Arts/Culturaritymanities 1995 Persovance Theste 4 Arts/Culturaritymanities 1995 Persovance Theste 4 Arts/Culturaritymanities 1995 Persovance College 4 Education 1995 Stas Summer Music Feetral 4 Arts/Culturaritymanities 1995 Stas Summer Music Feetral 4 Arts/Culturaritymanities 1995 Stas Summer Music Feetral 4 Arts/Culturaritymanities 1995 Marca Parker Education 4 Arts/Culturaritymanities 1995 Marca Parker 4 Arts/Culturaritymanities 1995 Marca Parker 4 A			-	
1995 Retrikum Thesis Bale 4 AttriComment/Midlife 1995 Uter Fise, Inc. 4 Environment/Midlife 1995 Uter Fise, Inc. 4 Environment/Midlife 1995 Persevence Thestre 4 Arts/Contronstrummittee 1995 Persevence Thestre 4 Arts/Contronstrummittee 1995 Price of Wales Enroging Resources (Craig) 4 Headtr/Human Services 1995 Shoton Jeckson Collegin 4 Education 1995 Shoton Jeckson Collegin 4 Education 1995 Shoton Jeckson Collegin 4 Education 1995 Shata Summer Music Feathul 4 Arts/Culture/Humanities 1995 Shata Summer Music Feathul 4 Arts/Culture/Humanities 1995 Shata Summer Music Feathul 4 Arts/Culture/Humanities 1995 Shata Summer Kalas Feathul 4 Arts/Culture/Humanities 1995 Shata Summer Kalas Feathul 4 Arts/Culture/Humanities 1995 Southeast Alasta Gudein Collegin 4			-	
1995 Liter Free, Inc. 4 Environment/Wildfie 1995 Persverance Thethe 4 Arts/Cohurs/Humanities 1995 Persverance Thethe 4 Arts/Cohurs/Humanities 1995 Price of Wales Enregionsy Resources (Craig) 4 Heath/Humanities 1995 FRCO1 4 Heath/Humanities 1995 Shokon Jeckson Collegin 4 Education 1995 Shokon Jeckson Collegin 4 Education 1995 Shokon Jeckson Collegin 4 Arts/Cohurs/Humanities 1995 Shokon Jeckson Collegin 4 Arts/Cohurs/Humanities 1995 Shoka Summer Music Feathal 4 Arts/Cohurs/Humanities 1995 Shoka Summer Music Feathal 4 Arts/Cohurs/Humanities 1995 Shoka Summer Music Feathal 4 Arts/Cohurs/Humanities 1995 Shoka Alex Council 4 Heath/Humanities 1995 Shoka Alex Council 5 Arts/Cohurs/Humanities 1995 Morapial Monti Heath Sarvices, Inc. 4 Heath/Humanities 1995 Kodak Alex Council 5 Arts/C			•	
1995 Perseverus Thestre 4 AttraCulturarRumantities 1995 Persoverus of Thestre 4 AttraCulturarRumantities 1995 Price of Wale Energinony Resources (Cring) 4 Headtr/Human Services 1995 Sheton Jeckson College 4 Education 1995 Sheton Jeckson College 4 Education 1995 Sheton Jeckson College 4 AttraCulturarRumantities 1995 Shita Summer Music Feathral 4 Health/Human Services 1995 Monaria Routina Services 4 Health/Human Services 1995 Monaria Routina Services 5 Meathraman Services 1995 Monaria Group 5 MeathrAumantities 1995 Kodak Ata Counci 5 Atts/CulturarRumantities 1995 Kodak Ata Counci 5	1995		4	
1995 Pure avance Thestm 4 AttaChitura/furmanities 1995 Price of Wales Emergisticip Resources (Crisg) 4 Healt/Human Services 1995 Shedon Jackson Collegin 4 Education 1995 Shedon Jackson Collegin 4 Education 1995 Shedon Jackson Collegin 4 AttaCulture/furmanities 1995 Sita Summer Music Freitral 4 AttaCulture/furmanities 1995 Southeast AttaSta Guidance Association 4 Healt/furmanities 1995 Southeast AttaSta Guidance Association 5 Healt/furmanities 1995 Rodak Atte Counci 5 Community/Chric 1995 Rodak Atte Counci 5 AttaCulture/furmanities 1995 Rodak Atte Counci 5 Healt/furmanities 1995 Rodak Atte Counci				
1995 Prince of Wales Energinary Resources (Crisg) 4 Health/Future Service 1995 Shelon, Jackson Collega 4 Education 1995 Shelon, Jackson Collega 4 Education 1995 Shelon, Jackson Collega 4 Arts/Culture/Humanities 1995 Shelon, Jackson Collega 4 Arts/Culture/Humanities 1995 Shite Summer Music Featby 4 Arts/Culture/Humanities 1995 Shite Summer Music Featby 4 Arts/Culture/Humanities 1995 Shites Against Fernity Valance 4 Health/Humanities 1995 Summer Mask Galaxina, Association 4 Yeatb Developmenti 1995 Woners' Resource Canter 4 Health/Humanities 1995 Summer Mask Galaxina, Succes 5 Arts/Culture/Humanities 1995 Rodak Mac Council 5 Canture/Lumanities 1995 Kodak Mac Council 5 Arts/Culture/Humanities 1995 Kodak Mac Council 5 Arts/Culture/Humanities 1995 Kodak Mac Council 5				
1995 Shekon Jackson College 4 Education 1995 Site Summer Music Featryal 4 Arts/Culture/Humanities 1995 Site Team Resource Center 4 Yeab Development 1995 Suites Team Resource Center 4 Yeab Development 1995 Wonnern Resource and Cleis Center 4 Heabir/Humanities 1995 Bering Sea Wonnern Group 5 Heabir/Humanities 1995 Rodak Are Council 5 Arts/Culture/Humanities 1995 Kodak Are Council 5 Arts/Culture/Humanities 1995 Kodak Are Council 5 Heabir/Humanities 1995 Kodak Are Council 5 Heabir/Humanities 1995 Kodak Are Council 5 Heabir/Humanities 1995 Kodak Are Council 5 Bernston Aresum Are				
1995 Sinekton Jeskson Collegin 4 Education 1995 Sitis Summer Music Festival 4 ArtsColture/Humanities 1995 Sitis Summer Music Festival 4 ArtsColture/Humanities 1995 Sitis Summer Music Festival 4 ArtsColture/Humanities 1995 Sitis Summer Music Festival 4 Yeach Development 1995 Suthess Alasis Guidance Association 4 Yeach Development 1995 Women's Resource and Chils Cartier 4 Health/Human Bervices 1995 Women's Resource and Chils Cartier 4 Health/Human Bervices 1995 Bering Sea Women's Group 5 ArtsColtura/Humanities 1995 Kodak Arts Council 5 ArtsColtura/Humanities 1995 Kodak Arts Council 5 ArtsColtura/Humanities 1995 Kodak Arts Council 5 ArtsColtura/Humanities 1995 Kodak Chamber of Commerce Sub Festival 5 BeatryConter/Humanities 1995 Kodak Chamber of Commerce Sub Festival 5 BeatryConteActivar Activates <td< th=""><td></td><td></td><th>•</th><td></td></td<>			•	
1985 Sitis Summer Music Feshval 4 Arts/Culture/Humanities 1985 Sitis Summer Music Feshval 4 Arts/Culture/Humanities 1985 Sitis Summer Music Feshval 4 Arts/Culture/Humanities 1985 Sitis Teen Resource Center 4 Health/Human Services 1985 Sitis Teen Resource and Critis Center 4 Health/Human Services 1985 Winners Resource and Critis Center 4 Health/Human Services 1985 Winners Resource and Critis Center 4 Health/Human Services 1985 Winners Resource and Critis Center 4 Health/Human Services 1985 Kodata Arts Council 5 Arts/Culture/Humanities 1985 Kodata Arts Council 5 Arts/Culture/Humanities 1985 Kodata Arts Council 5 Restrict/Humanities 1985 Kodata Arts Council 5 Restrict/Humanities 1985 Kodata Charbor of Commerce Corb Festival 5 Restrict/Humanities 1985 Kodata Karbore Center 5 Health/Humanities 1985<				
1995 Sitts Summer Katte Feathraf 4 ArstCathurs/Fumanstites 1995 Sitts Team Results Center 4 Youth Development 1995 Sitts Team Results Catter 4 Health/Human Services 1995 Witners's Resource and Critis Catter 4 Health/Human Services 1995 Witners's Resource and Critis Catter 4 Health/Human Services 1995 Brind See Worner's Resource and Critis Catter 4 Health/Human Services 1995 Catter Eddes Council 5 ArtsCathurs/HumanBittes 1995 Kodat Arts Council 5 ArtsCathurs/HumanBittes 1995 Kodat Arts Council 5 Restrict/Human Services 1995 Kodat Art				
1965 Situs Teen Rescurs Center 4 Youth Development. 1965 Situs Against Femity Violance 4 Youth Development. 1965 Southeast Alaska Guldance Association 4 Youth Development. 1985 Women's Resource and Crkis Center 4 Healt/Yiuman Bervices 1985 Women's Resource and Crkis Center 4 Healt/Yiuman Bervices 1985 Bering See Women's Group 5 Healt/Yiuman Bervices 1985 Kodatk Ats Council 5 Arts/Colfura/Humanities 1985 Kodatk Ats Council 5 Arts/Colfura/Humanities 1985 Kodatk Ats Council 5 Healt/Yiuman Bervices 1985 Kodatk Chamber of Commarce-Spring Chaen Up 5 Berdin/Yiuman Bervices 1985 Kodatk Bervice Francis Hometers Schler 5 Healt/Yiuman Bervices 1985 Kodatk Momen's Resource and Crkis Center 5 Healt/Yiuman Bervices 1985 Kodatk Momen's Resource and Crkis Lenter 5 Healt/Yiuman Bervices 1985 Kodatk Momen's Resource and Crkis Lente 6 Healt/Yiuman				
1995 Strum Against Family Yolance 4 Health/furmal Services 1995 Southeast Assis Guidance Association 4 Health/furmal Services 1995 Wrome's Group 4 Health/furmal Services 1995 Bering See Wrome's Group 5 Health/furmal Services 1995 Castat Edes Council 5 Arstrofthramal Nervices 1995 Kodat Ats Council 5 Arstrofthramalities 1995 Kodat Konne Council 5 Arstrofthramalities 1995 Kodat Konner & Commerce Spring Clean Up 5 Health/furmal Services 1995 Kodat Komber a Acotas 5 Recreation_textice 1995 Kodat Mereir Bescure and Crisis Center 5 Health/furmal Services 1995 Kodat Mereir Bescure and Crisis Center 5 Health/furmal Services 1995 Kodat Mereir Bescure and Crisis Center 5 Health/furmal Services 19			•	
1995 Southward Alasta Guidance Association 4 Yough Development 1995 Women's Resource and Crisis Center 4 Health/human Services 1995 Baring See Women's Group 5 Health/human Services 1995 Baring See Women's Group 5 Community/Chric 1995 Colatist Bloos Council 5 Arts/Cultura/Humanities 1995 Kodata Arto Council 5 Arts/Cultura/Humanities 1995 Kodata Arto Council 5 Arts/Cultura/Humanities 1995 Kodata Arto Council 5 Health/Human Services 1995 Kodata Chamber of Commerce Spring Clean Up 5 Bertonent/Wittliffe 1995 Kodata Enviro Resource and Crists Center 5 Health/Human Services 1995 Kodata Enviro Calata Arte 5 Health/Human Services 1995 Kodata Enviro Calata Arte 5 Health/Human Services 1995 Kodata Chamber of Commerce Spring Clean Up 5 Education 1995 Kodata Enviro Calata Arte 6 Health/Human Services 1995 </th <td></td> <td></td> <th></th> <td>· · · · · · · · · · · · · · · · · · ·</td>				· · · · · · · · · · · · · · · · · · ·
1995 Wangel Mentel Health Services, Inc. 4 Health/Human Services 1995 Being See Women's Group 5 Health/Human Services 1995 Kolak Ats Council 5 Ants/Colifyra/Humanities 1995 Kodak Ats Council 5 Ants/Colifyra/Humanities 1995 Kodak Ats Council 5 Ants/Colifyra/Humanities 1995 Kodak Ats Council 5 Health/Human Services 1995 Kodak Chamber of Commerce Creb Fastival 5 Resth/Human Services 1995 Kodak Chamber of Commerce Spring Clean Up 5 Environment/Wildlife 1995 Kodak Scharber of Commerce-Spring Clean Up 5 Education 1995 Kodak Women's Resource and Creis Center 3 Health/Human Services 1995 Kodak Women's Resource and Creis Center 5 Health/Human Services 1995 Spolal Opmpics - Kodak Area 5 Recreation/Leiser Activities 1995 Alaska Crippied Chiftern & Aduts, Inc. 6 Health/Human Services 1995 Alaska Crippied Chiftern & Aduts, Inc. 6 Health/Human Services 1995 Alaska Crippied Chiftern & Aduts, Inc. 6 Health/Human Services 1995 Alaska Crippied Chiftern & Aduts, Inc. 6 Health/Human Service		• •		
1995 Berling Sale Women's Group 5 Health/Human Karvices 1995 Caleta Elders Council 5 Community/Chric 1995 Kodak Ats Council 5 Arts/Cutture/Humanities 1995 Kodak Ats Council 5 Arts/Cutture/Humanities 1995 Kodak Council 5 Arts/Cutture/Humanities 1995 Kodak Council 5 Arts/Cutture/Humanities 1995 Kodak Chamber of Commerce Carb Faelval 5 Restricturantics 1995 Kodak Sendor Center 5 Health/Human Services 1995 Kodak Sendor Center 5 Health/Human Services 1995 Kodak Menonis Resource and Criets Center 5 Health/Human Services 1995 Kodak Menonis Resource and Criets Center 5 Becration/Lieture Activities 1995 Konlag Netwe Scholarship Fund 5 Education 1995 Unalexia Cry School Dietrict 5 Education 1995 Alaska Crippied Chidren & Aduts, Inc. 6 Health/Human Services 1995 Alaska Crippied Chidren & Aduts, Inc. 6 Health/Human Services 1995 Alaska Crippied Chidren & Aduts, Inc. 6 Health/Human Services 1995 Alaska Cripied Chidren & Aduts, Inc. <t< th=""><td></td><td></td><th></th><td></td></t<>				
1995 Castal Eden Council 5 Community/Civic 1995 Kodak Ats Council 5 Arts/Cut/urs/Rumanities 1995 Kodak Ats Council 5 Arts/Cut/urs/Rumanities 1995 Kodak Ats Council 5 Arts/Cut/urs/Rumanities 1995 Kodak Chamber of Commerce Ceb Featival 5 Recreation/Leisure Activities 1995 Kodak Senior Center 5 Health/Ruman Services 1995 Alaska Crippide Chidem & Aduts, Inc. 6 Health/Ruman Services 1995 Alaska Crippide Chidem & Aduts, Inc. 6 Health/Ruman Services 1995 Alaska Crippide Chidem & Aduts, Inc. 6 Health/Ruman Services 1995 Alaska Crippide Chidem & Aduts, Inc. 6 Health/Ruman Services 1995 </th <td></td> <td>•</td> <th>•</th> <td></td>		•	•	
1995 Kodak Arls Council 5 Arts/Culture/Humanities 1995 Kodak Evencel 5 Arts/Culture/Humanities 1995 Kodak Chamber of Commores Explexitual 5 Recreation/Letsure Activities 1995 Kodak Chamber of Commores Explexitual 5 Recreation/Letsure Activities 1995 Kodak Chamber of Commores Explexitual 5 Recreation/Letsure Activities 1995 Kodak Chamber of Commores Explexitual 5 Recreation/Letsure Activities 1995 Kodak Women's Resource and Crisis Center 5 Health/Human Services 1995 Kodak Chamber Activities 5 Recreation/Letsure Activities 1995 Ataska Crippied Childran & Adults, Inc. 6 Health/Human Services 1995 Ataska Crippied Childran & Adults, Inc. 6 Health/Human Services 1995 Ataska Society of Professional Engineers, Fairbanks 6 Education 1995 Ataska Society of Professional Engineers, Fairbanks 6 Health/Human Services 1995 Artic Bird Observatory 6 Environment/Wildfile 1995 Artic Bird Observatory 6 Environment/Wildfile			•	
1995 Kodak Aris Council 5 Arts/Culture/Humanities 1995 Kodak Drohe Francis Homeless Sheller 5 Health/Human Services 1995 Kodak Chamber of Commerce Creb Festival 5 Recreation/Lesure Activities 1995 Kodak Chamber of Commerce Spring Clean Up 5 Environmen/LVMIdite 1995 Kodak Chamber of Commerce Spring Clean Up 5 Environmen/LVMIdite 1995 Kodak Chamber of Commerce Spring Clean Up 5 Education 1995 Kodak Women's Resource and Crisis Center 5 Health/Human Services 1995 Unalaska Crippied Children & Adults, Inc. 6 Health/Human Services 1995 Alaska Crippied Children & Adults, Inc. 6 Health/Human Services 1995 Alaska Crippied Children & Adults, Inc. 6 Health/Human Services 1995 Alaska Crippied Children & Adults, Inc. 6 Health/Human Services 1995 Alaska Crippied Children & Adults, Inc. 6 Health/Human Services 1995 Alaska Crippied Children & Adults, Inc. 6 Health/Human Services 1995 Anerican Heach Association - Fairbanks 6 Education <td></td> <td></td> <th>-</th> <td></td>			-	
1995 Kodak Brother Francis Homeless Sheller 5 HestTr/Human Services 1995 Kodak Chamber of Commerce Creb Fastival 5 Recreation/Leisure Activities 1995 Kodak Chamber of Commerce Spring Clean Up 5 Environment/Wildfiffe 1995 Kodak Service enter 5 Health/Human Services 1995 Kodak Service and Creis Center 5 Health/Human Services 1995 Kodak Momen's Resource and Creis Center 5 Health/Human Services 1995 Kodak Komen's Resource and Creis Center 5 Health/Human Services 1995 Kodak Chypted Children & Adutts, Inc. 6 Health/Human Services 1995 Alaska Crippied Children & Adutts, Inc. 6 Health/Human Services 1995 Alaska Crippied Children & Adutts, Inc. 6 Health/Human Services 1995 Alaska Crippied Children & Adutts, Inc. 6 Health/Human Services 1995 Alaska Coley of Prolescional Engineers, Faibanks 6 Education 1995 Anerican Heart Association - Faibanks 6 Health/Human Services 1995 Anerican Heart Association - Faibanks 6 Youth Development 1995 Big Brothers/Big Sister of Faibanks 6 Youth Development 1995 Boyon Founda			-	
1995 Kodak Chamber of Commerce-Spring Clean Up 5 Environment/Wildlife 1995 Kodak Senior Center 5 Heakih/Human Services 1995 Kodak Wome's Resource and Criels Center 5 Heakih/Human Services 1995 Kodak Wome's Resource and Criels Center 5 Recreation/Letsure Activities 1995 Special Opmpics - Kodak Area 5 Recreation/Letsure Activities 1995 Atasta Crippied Children & Aduits, Inc. 6 Heakih/Human Services 1995 Atasta Crippied Children & Aduits, Inc. 6 Heakih/Human Services 1995 Atasta Crippied Children & Aduits, Inc. 6 Heakih/Human Services 1995 Atasta Sockey of Protescional Engineers, Fairbanks 6 Education 1995 Atasta Sockey of Protescional Engineers, Fairbanks 6 Education 1995 Atasta Crippied Children & Aduits, Inc. 6 Heakih/Human Services 1995 Atasta Crippied Children & Aduits, Inc. 6 Heakih/Human Services 1995 Atasta Charly Gol Tournament, Fairbanks 6 Heakih/Human Services 1995 Anerica Intervicity of Atasta 6 Youth Development			-	
1995 Kodak Senior Center 5 Health/Human Services 1995 Kondak Women's Resource and Crieis Center 5 Health/Human Services 1995 Special Olympics - Kodak Area 5 Recretion/Leisure Activities 1995 Unalaska Chypied Children & Adults, Inc. 6 Health/Human Services 1995 Alaska Chypied Children & Adults, Inc. 6 Health/Human Services 1995 Alaska Chypied Children & Adults, Inc. 6 Health/Human Services 1995 Alaska Chypied Children & Adults, Inc. 6 Health/Human Services 1995 Alaska Chypied Children & Adults, Inc. 6 Health/Human Services 1995 Alaska Society of Professional Engineers, Fairbanks 6 Education 1995 Anetica Meant Association - Fairbanks 6 Health/Human Services 1995 Artic Bird Observatory 6 Environment/Wildfiffe 1995 Big Brothenz/Big Sisters of Fairbanks 6 Youth Development 1995 Boy Socuts of America - Fairbanks 6 Youth Development 1995 Boy Socuts of America - Fairbanks 6 Education 1995			-	
1993 Kodiak Women's Resource and Crisis Center 3 Health/Human Services 1995 Konlag Netwe Scholarship Fund 5 Education 1995 Special Olympica - Koolak Area 5 Recreation/Leisure Activities 1995 Unalaska Chy School District 5 Education 1995 Alaska Crippied Children & Aduits, Inc. 6 Health/Human Services 1995 Alaska Crippied Children & Aduits, Inc. 6 Health/Human Services 1995 Alaska Sciely of Professional Engineers, Fairbanks 6 Education 1995 Anatics Sciely of Professional Engineers, Fairbanks 6 Health/Human Services 1995 Anatics Sciely of Professional Engineers, Fairbanks 6 Health/Human Services 1995 Anatics Sciely of Professional Engineers, Fairbanks 6 Health/Human Services 1995 Anatics Sciely of Professional Engineers, Fairbanks 6 Health/Human Services 1995 Anatics Sciely of Professional Engineers, Fairbanks 6 Health/Human Services 1995 Anatics Sciely of Professional Engineers, Fairbanks 6 Health/Human Services 1995 Big Brothers/Big Sisters of Fairbanks 6 Youth Development 1995 Boy Socuts of America, Fairbanks 6 Youth Development			-	
1995 Koniag Native Scholarship Fund 5 Education 1995 Special Olympics - Kotiak Area 5 Recreation/Leisure Activities 1995 Unaleska City School District 5 Education 1995 Alaska Crippied Childran & Adults, Inc. 6 Health/Human Services 1995 Alaska Crippied Childran & Adults, Inc. 6 Health/Human Services 1995 Alaska Society of Professional Engineers, Fairbanks 6 Education 1995 Alaska Society of Professional Engineers, Fairbanks 6 Community/Civic 1995 Anerica INeari Asociation - Fairbanks 6 Education 1995 Artic Bird Observatory 6 Environment/Wildfife 1995 Big Brotherz/Big Sisters of Fairbanks 6 Youth Development 1995 Boy Socuts of America - Fairbanks 6 Youth Development 1995 Boy Socuts of America - Fairbanks 6 Education 1995 Boy Socuts of America Adulty Bun Council 6 Youth Development 1995 Doyon Foundation Education Program 6 Education 1995 Doyon Foundation Education Program <			-	
1995 Unslaska Crypied Childran & Adults, Inc. 6 Health?human Services 1995 Alaska Crippied Childran & Adults, Inc. 6 Health?human Services 1995 Alaska Crippied Childran & Adults, Inc. 6 Health?human Services 1995 Alaska Crippied Childran & Adults, Inc. 6 Health?human Services 1995 Alaska Society of Professional Engineers, Fairbanks 6 Education 1995 Alaska Society of Professional Engineers, Fairbanks 6 Community/Chric 1995 Anerican Heart Aesociation - Fairbanks 6 Education 1995 Arctic Bird Observatory 6 Environment/Wildlife 1995 Big Brothers/Big Sisters of Fairbanks 6 Youth Development 1995 Boy Socuts of America - Fairbanks 6 Youth Development 1995 Boy Socuts of America - Fairbanks 6 Youth Development 1995 Boy Socuts of America - Fairbanks 6 Health?human Services 1995 Boy Socuts of America - Fairbanks 6 Youth Development 1995 Boy Socuts of America - Fairbanks 6 Health?human Services 1995			5	
1995 Alaska Crippled Childran & Adults, Inc. 6 Heelth/tiuman Servicee 1995 Alaska Crippled Childran & Adults, Inc. 6 Heelth/tiuman Servicee 1995 Alaska Society of Professional Engineen, Fairbanks 6 Heelth/tiuman Servicee 1995 Alaska Society of Professional Engineen, Fairbanks 6 Community/Chvic 1995 Algeska TAPS Allance Charthy Golf Tournament, Fairbanks 6 Community/Chvic 1995 American Meant Association - Fairbanks 6 Heelth/tiuman Servicee 1995 American Meant Association - Fairbanks 6 Youth Development 1995 Big Brothers/Big Sisters of Fairbanks 6 Youth Development 1995 Boy Socuts of America - Fairbanks 6 Youth Development 1995 Boy Socuts of America - Fairbanks 6 Youth Development 1995 Boy Socuts of America - Fairbanks 6 Heelth/tiuman Servicee 1995 Boy Socuts of America - Fairbanks 6 Heelth/tiuman Servicee 1995 Boy Socuts of America - Fairbanks 6 Heelth/tiuman Servicee 1995 Doyon Foundaton Education Program 6 Education <td></td> <td></td> <th>-</th> <td></td>			-	
1995 Alaska Crippled Children & Adults, Inc. 6 Health/Human Services 1995 Alaska Crippled Children & Adults, Inc. 6 Health/Human Services 1995 Alaska Sciety of Professional Engineers, Fairbanks 6 Education 1995 Anerican Heast Aesociation - Fairbanks 6 Community/Chric 1995 Arretical Heast Aesociation - Fairbanks 6 Health/Human Services 1995 Arretical Heast Aesociation - Fairbanks 6 Youth Development 1995 Big Brothers/Big Sisters of Fairbanks 6 Youth Development 1995 Boy Scouts of America - Fairbanks 6 Youth Development 1995 Boy Scouts of America - Fairbanks 6 Youth Development 1995 Boy Scouts of America - Fairbanks 6 Youth Development 1995 Boy Scouts of America - Fairbanks 6 Youth Development 1995 Boy Scouts of America - Fairbanks 6 Health/Human Services 1995 Boy Scouts of America - Fairbanks 6 Health/Human Services 1995 Doyon Foundation Education Program 6 Education 1995 Fairbanks			-	
1995 Alasia Society of Professional Engineers, Fairbanks 6 Education 1995 Alyeska TAPS Alliance Chartly Golf Tournament, Fairbanks 6 Community/Chric 1995 American Heart Association - Fairbanks 6 Health/human Services 1995 American Heart Association - Fairbanks 6 Health/human Services 1995 American Heart Association - Fairbanks 6 Youth Development 1995 Big Brothers/Big Sisters of Fairbanks 6 Youth Development 1995 Boy Scouts of America - Fairbanks 6 Youth Development 1995 Boy Scouts of America - Fairbanks 6 Youth Development 1995 Boy Scouts of America - Midnight Sun Council 6 Youth Development 1995 Boys Scouts of America - Midnight Sun Council 6 Health/Human Services 1995 Doyon Foundation Education Program 6 Education 1995 Doyon Foundation Education Program 6 Education 1995 Fairbanks Amae Projects 6 Community/Chric 1995 Fairbanks Amae Projects 6 Recreation/Leisure Activities 1995 Fa	1995	••	6	Health/Human Services
1995 Alyeska TAPS Allance Charthy Golf Tournament, Fairbanks 6 Community/Civic 1995 American Heast Association - Fairbanks 6 Heasti/Nsuman Services 1995 Arctic Bird Observatory 6 Emvironment/Wildfile 1995 Big Brothers/Big Sisters of Fairbanks 6 Youth Development 1995 Boy Scouts of America - Fairbanks 6 Youth Development 1995 Boy Scouts of America - Fairbanks 6 Youth Development 1995 Boy Scouts of America, Michight Sun Councit 6 Youth Development 1995 Boy Scouts of America, Michight Sun Councit 6 Youth Development 1995 Boy Scouts of America, Michight Sun Councit 6 Education 1995 Boy Scouts of America, Michight Sun Councit 6 Heasti/Vituman Services 1995 Boyon Foundation Education Program 6 Education 1995 Doyon Foundation Education Program 6 Education 1995 Fairbanks Anea Projects 6 Recreation/Leisure Activities 1995 Fairbanks Anea Projects 6 Recreation/Leisure Activities 1995 Fairbank			-	
1995 American Haart Association - Fairbanks 6 Health/Human Services 1995 Artic Bird Observatory 6 Environment/Wildfile 1995 Big Brothers/Big Sisters of Fairbanks 6 Youth Development 1995 Big Brothers/Big Sisters of Fairbanks 6 Youth Development 1995 Boy Scouts of America - Fairbanks 6 Youth Development 1995 Boy Scouts of America - Fairbanks 6 Youth Development 1995 Boy Scouts of America - Fairbanks 6 Youth Development 1995 Boy Scouts of America - Fairbanks 6 Youth Development 1995 Boy Scouts of America - Fairbanks 6 Youth Development 1995 Boy Scouts of America - Fairbanks 6 Health/Human Services 1995 Boy Scouts of America - Fairbanks 6 Health/Human Services 1995 Doyon Foundation Education Program 6 Education 1995 Fairbanks Ameteur Hockey Association 6 Recreation/Leisure Activities 1995 Fairbanks Chember of Commerce Spring Clean-Up 6 Revironment/Wildfile 1995 Fairbanks Chember of Co			-	
1995 Big Brothers/Big Sisters of Fairbanka 6 Youth Development 1995 Big Brothers/Big Sisters of Fairbanka 6 Youth Development 1995 Boy Socuts of America - Fairbanka 6 Youth Development 1995 Boy Socuts of America, Michight Sun Council 6 Youth Development 1995 Brasst Cancer Detection Center of Alaska 6 Health/Human Services 1995 Doyon Foundation Education Program 6 Education 1995 Doyon Foundation Education Program 6 Education 1995 Poyon Foundation Education Program 6 Education 1995 Fairbanka Ameteur Hockey Association 6 Recreation/Leisure Activities 1995 Fairbanka Area Projects 6 Community/Clvic 1995 Fairbanka Chamber of Commerce/Minter Camival 6 Recreation/Leisure Activities 1995 Fairbanka Community Food Bank 6 Health/Human Services 1995 Fairbanka Concert Association 6 Arts/Cuture/Humanities 1995 Fairbanka Concert Association 6 Arts/Cuture/Humanities 1995 Fairbanka Concert Associati	1995	American Heart Association - Fairbanks	6	Health/Human Services
1995 Big Brotherz/Big Sisters of Fairbanks 6 Youth Development 1995 Boy Scouts of America - Fairbanks 6 Youth Development 1995 Boy Scouts of America - Fairbanks 6 Youth Development 1995 Boy Scouts of America - Fairbanks 6 Youth Development 1995 Boy Scouts of America - Fairbanks 6 Youth Development 1995 Brast Cancer Detection Center of Alaska 6 Heath/Human Services 1995 Doyon Foundation Education Program 6 Education 1995 Fairbanks Amateur Hockey Association 6 Recreation/Leisure Activities 1995 Fairbanks Chember of Commerce Spring Clean-Up 6 Environment/Wildfille 1995 Fairbanks Chember of Commerce Miniter Camival 6 Recreation/Leisure Activities 1995 Fairbanks Chember of Commerce Miniter Camival 6 Heativ/Human Services 1995 Fairbanks Concert Association 6 Arts/Culture/Humanities 1995 Fairbanks Concert Association 6 Arts/Culture/Humanities 1995 Fairbanks Concert Association 6 Arts/Culture/Humanities		•	-	
1995 Boy Scouts of America - Fakbanks 6 Youth Development 1995 Boy Scouts of America, Mithlight Sun Council 6 Youth Development 1995 Breast Cancer Detection Center of Alaska 6 Health/Human Services 1995 Doyon Foundation Education Program 6 Education 1995 Doyon Foundation Education Program 6 Education 1995 Pairbanks Ameteur Hockey Association 6 Recreation/Leisure Activities 1995 Fairbanks Ameteur Hockey Association 6 Recreation/Leisure Activities 1995 Fairbanks Chember of Commerce Spring Clean-Up 6 Environment/Wildfile 1995 Fairbanks Chember of Commerce/Winter Cernival 6 Recreation/Leisure Activities 1995 Fairbanks Community Food Bank 6 Heelth/Human Services 1995 Fairbanks Concert Association 6 Arts/Culture/Humanities 1995 Fairbanks Concert Association 6 Arts/Culture/Humanities 1995 Fairbanks Concert Association 6 Arts/Culture/Humanities 1995 Fairbanks Concert Association 6 Arts/Culture/Humanities <td< th=""><td></td><td></td><th>-</th><td></td></td<>			-	
1995 Brasst Cancer Detection Center of Alaska 6 Health/Human Services 1995 Doyon Foundation Education Program 6 Education 1995 Doyon Foundation Education Program 6 Education 1995 Doyon Foundation Education Program 6 Education 1995 Pairbanka Amateur Hockey Association 6 Recreation/Leisure Activities 1995 Fairbanka Amateur Hockey Association 6 Community/Civic 1995 Fairbanka Chamber of Commerce Spring Clean-Up 6 Environmen/Wilditle 1995 Fairbanka Chamber of Commerce/Winter Camival 6 Recreation/Leisure Activities 1995 Fairbanka Community Food Bank 6 Health/Human Services 1995 Fairbanks Concert Association 6 Health/Human Services 1995 Fairbanks Concert Association 6 Arts/Culture/Humanities 1995 Fairbanks Concert Association 6 Health/Humanities 1995 Fairbanks Concert Association 6 Health/Humanities 1995 Fairbanks Concert Association 6 Health/Humanities 1995 Fairbanks Constation and Adopt	1995	Boy Scouts of America - Fairbanks	6	•
1995 Doyon Foundation Education Program 6 Education 1995 Doyon Foundation Education Program 6 Education 1995 Pathonia Amateur Hockey Association 6 Recreation/Leisure Activities 1995 Fairbanka Amateur Hockey Association 6 Recreation/Leisure Activities 1995 Fairbanka Chamber of Commerce Spring Clean-Up 6 Environment/Wildfile 1995 Fairbanka Chamber of Commerce/Golden Deys 6 Recreation/Leisure Activities 1995 Fairbanka Chamber of Commerce/Minter Camival 6 Recreation/Leisure Activities 1995 Fairbanka Chamber of Commerce/Winter Camival 6 Recreation/Leisure Activities 1995 Fairbanka Community Food Bank 6 Healtiv/Human Services 1995 Fairbanka Concert Association 6 Arts/Culture/Humanities 1995 Fairbanka Concert Association 6 Community/Cleic			-	
1995 Doyon Foundation Education Program 6 Education 1995 Fairbanks Amateur Hockey Association 6 Recreation/Leleure Activities 1995 Fairbanks Area Projects 6 Community/Dvic 1995 Fairbanks Chember of Commerce Spring Clean-Up 6 Environment/Wildfile 1995 Fairbanks Chember of Commerce/Golden Days 6 Recreation/Leleure Activities 1995 Fairbanks Chember of Commerce/Winter Carnival 6 Recreation/Leleure Activities 1995 Fairbanks Community Food Bank 6 Heelity/Human Services 1995 Fairbanks Concent Association 6 Arts/Culture/Humanities 1995 Fairbanks Concent Association 6 Community/Cwic 1995 Fai			-	
1995 Fairbanks Area Projects 6 Community/Civic 1995 Fairbanks Chamber of Commerce Spring Clean-Up 6 Environment/Wildfile 1995 Fairbanks Chamber of Commerce/Golden Days 6 Recreation/Leisure Activities 1995 Fairbanks Chamber of Commerce/Golden Days 6 Recreation/Leisure Activities 1995 Fairbanks Chamber of Commerce/Winter Camival 6 Recreation/Leisure Activities 1995 Fairbanks Community Food Bank 6 Hestiv/Human Services 1995 Fairbanks Concert Association 6 Arts/Culture/Humanities 1995 Fairbanks Daily News-Miner-Newspapers in Education 6 Education		•	-	Education
1995 Fairbanka Chamber of Commerce Spring Clean-Up 6 Environment/Wildfille 1995 Fairbanka Chamber of Commerce/Golden Days 6 Recreation/Leleure Activities 1995 Fairbanka Chamber of Commerce/Golden Days 6 Recreation/Leleure Activities 1995 Fairbanka Chamber of Commerce/Minter Carnival 6 Recreation/Leleure Activities 1995 Fairbanka Community Food Bank 6 Heativ/Human Services 1995 Fairbanka Concert Association 6 Ants/Culture/Humanities 1995 Fairbanka Counseting and Adoption 6 Ants/Culture/Humanities 1995 Fairbanka Daity News-Miner-Newspapers in Education 6 Education 1995 Fairbanka Light Opera Thestre 6 Ants/Culture/Humanities 1995 Fairbanka Mustrial Development Corporation 6 Community/Civic <td></td> <td></td> <th>-</th> <td></td>			-	
1995 Fairbanks Chamber of Commerce/Golden Days 6 RecreationAleleure Activities 1995 Fairbanks Chamber of Commerce/Winter Camival 6 RecreationAleleure Activities 1995 Fairbanks Chamber of Commerce/Winter Camival 6 RecreationAleleure Activities 1995 Fairbanks Chamber of Commerce/Winter Camival 6 Heelity/Human Services 1995 Fairbanks Concent Association 6 Arts/Culture/Humanities 1995 Fairbanks Concent Association 6 Education 1995 Fairbanks Concent Association 6 Education 1995 Fairbanks Daily News-Miner-Newspapers in Education 6 Education 1995 Fairbanks Industrial Development Corporation 6 Community/Civic			-	• • •
1995 Fairbanks Community Food Bank 6 Health/Human Services 1995 Fairbanks Concert Association 6 Health/Human Services 1995 Fairbanks Concert Association 6 Arts/Culture/HumanIties 1995 Fairbanks Counseting and Adoption 6 Health/Human Services 1995 Fairbanks Daily News-Miner-Newspapers in Education 6 Education 1995 Fairbanks Industrial Development Corporation 6 Community/Civic 1995 Fairbanks Light Opera Theatre 6 Arts/Culture/HumanIties 1995 Fairbanks Neitye Association 6 Community/Civic 1995 Fairbanks Light Opera Theatre 6 Arts/Culture/HumanIties 1995 Fairbanks Neitye Association 6 Community/Civic 1995 Fairbanks Neighborhood Housing Svcs - Home ownership camp. 6 Community/Civic			-	
1995 Fairbanks Community Food Bank Service 6 Health/Human Services 1995 Fairbanks Concert Association 6 Arts/Culture/Humanities 1995 Fairbanks Concert Association 6 Health/Humanities 1995 Fairbanks Concert Association 6 Health/Humanities 1995 Fairbanks Concert Association 6 Education 1995 Fairbanks Light Opers Theatre 6 Community/Civic 1995 Fairbanks Light Opers Theatre 6 Community/Civic 1995 Fairbanks Native Association 6 Community/Civic 1995 Fairbanks Neighborhood Housing Svcs - Home ownership camp. 6 Community/Civic			-	
1995 Fairbanks Concert Association 6 Arts/Culture/Humanities 1995 Fairbanks Concert Association 6 HeelN/Humanities 1995 Fairbanks Daily News-Miner-Newspapers In Education 6 Education 1995 Fairbanks Light Opers Thesize 6 Arts/Culture/Humanities 1995 Fairbanks Light Opers Thesize 6 Community/Civic 1995 Fairbanks Native Association 6 Community/Civic 1995 Fairbanks Neighborhood Housing Svcs - Home ownership camp. 6 Community/Civic		· · · · · · ·	-	
1995 Feirbanks Concert Association 6 Arts/Culture/Human!ties 1995 Feirbanks Counseting and Adoption 6 Heelth/Human!ties 1995 Feirbanks Counseting and Adoption 6 Heelth/Human Services 1995 Feirbanks Industrial Development Corporation 6 Education 1995 Feirbanks Industrial Development Corporation 6 Community/Civic 1995 Feirbanks Light Opera Theatre 6 Arts/Culture/HumanIties 1995 Feirbanks Native Association 6 Community/Civic 1995 Feirbanks Native Association 6 Community/Civic 1995 Feirbanks Neighborhood Housing Svcs - Home ownership camp. 6 Community/Civic			-	
1995 Fairbanks Counseting and Adoption 6 Heelit/Human Services 1995 Fairbanks Daily News-Miner-Newspapers in Education 6 Education 1995 Fairbanks Industrial Development Corporation 6 Community/Civic 1995 Fairbanks Light Opera Theatre 6 Arts/Culture/Humanitiee 1995 Fairbanks Nettre Association 6 Community/Civic 1995 Fairbanks Nettre Association 6 Community/Civic 1995 Fairbanks Nettre Association 6 Community/Civic			-	
1995 Feirbanks Daily News-Miner-Newspapers in Education 6 Education 1995 Feirbanks Industrial Development Corporation 6 Community/Civic 1995 Feirbanks Light Opera Theatre 6 Arts/Cultura/Humanitiee 1995 Feirbanks Neither Association 6 Community/Civic 1995 Feirbanks Neither Association 6 Community/Civic 1995 Feirbanks Neither Association 6 Community/Civic				
1995 Feirbanks Industrial Development Corporation 6 Community/Civic 1995 Feirbanks Light Opers Thestre 6 Arts/Culture/Humanities 1995 Feirbanks Native Association 6 Community/Civic 1995 Feirbanks Native Association 6 Community/Civic 1995 Feirbanks Neighborhood Housing Svcs - Home ownership camp. 6 Community/Civic			-	
1995 Feirbanks Netive Association 6 Community/Civic 1995 Fairbanks Neighborhood Housing Svcs - Home ownership camp. 6 Community/Civic		Fairbanka Industrial Development Corporation	-	
1995 Fairbanka Neighborhood Housing Svcs - Home ownership camp. 6 Community/Civic			-	
			-	
	1995		6	

Amount 1,000

500 1,000

2,000

1,000

1,050

250

500 1,000

2,500

1,000

1,000 2,500

10,000

1,000 1,000 4,000

1,500 1,000 500 2,500

500

500

3,500 500

2,000

4,000

1,000

2,000

1,000

2,500

2,000

3,000 15,000 10,000

1,000 1,000 2,500 2,000

2,000

9,000 2,000

3,500

2,000

5,000

2,000

1,000

5,000

1,000

1,000

1,000

5,000

2,000 2,000

1,500 2,000

5,000 2,500 1,000 2,000 5,000 10,000

15,000 5,000

600 8,500 5,000

2,500

2,500 3,000

4,500

4,500

5,000

2,500 2,000 10,000 2,500

2,500 250 5,000 1,000

500 2,000

Year	Organization/Name	Region	Organization/Type	Amount
1995	Fairbanks Resource Agency	6	Health/Human Services	1,000
1995	Fairbanks Summer Arts Festival	6	Arts/Culture/Humanities	3,00 0
1995	Fairbanks Summer Arts Festival	6	Arts/Culture/Humanities	5,000
1995	Fairbanks Symphony Association	6	Arts/Culture/Humanities	6,00 0
1995	Fairbanks Symphony Association	6	Arts/Culture/Humanities	1,000
1995	Fairbanks Youth Soccer Association	6	Recreation/Leisure Activities	300
1995	Farthest North Girl Scout Council	6	Youth Development	2,500
1995	Girl Scouts of America, Farthest North Council	6	Youth Development	1,000
1995	Hospice of Tanane Valley	6	Health/Human Services	500
1995	ice Alaska-Fairbanks	6	Recreation/Leisure Activities	10,000
1995	Junior Achievement of Feirbanks	6	Youth Development	1,000
1995	Literacy Council of Alaska	6	Education	6,000
1995	Minority Student Landership Conference, Fairbanks	6	Education	250
1995	Monroe Foundation, Inc., Fairbanks		Education	610 5.000
1995	Monroe Foundation, Inc., Feirbanks	6	Education	2.000
1995	Municipality of North Pole Chamber of Commerce	6 A	Community/Civic Recreation/Leisure Activities	500
1995 1995	North Pole Youth Football Club	6	Recreation Leisure Activities	500
1995	North Star Hockey	0	Recreation/Leisure Activities	350
1995	North Star Little League Ouota Club of Fairbanka	6	Education	500
1995	Tanana Valley State Fair Association-Volunteer Recog. Event	6	Community/Civic	1,000
1995	The Bread Line - Fairbanks	6	Health/Human Services	1,000
1995	Tutoring for Excellence, Fairbanks	Å	Education	500
1995	United Way of Tanana Valley	6	Health/Human Services	9,500
1995	United Way of Tanana Valley	- 6	Health/Human Services	2,000
1995	University of Alaska Fakbanks - Accounting Club	6	Education	500
1995	University of Alaska Fairbanks - Niccorning Colo	ő	Education	500
1995	University of Alaska Fairbanks - Geophysical Institute	ě	Education	25.000
1995	University of Alaska Fairbanks - Oscipriyanar Institute University of Alaska Fairbanks - Petroleum Engineering	Å	Education	5.000
1995	University of Alaska Foundation-Fine Arts Camp	6	Arts/Culture/Humanities	1,000
1995	World Eskino Indian Olympics, Fairbanks	6	Recreation A sisure Activities	4.000
1995	Community Playground Project - Wasilia	7	Recreation/Leisure Activities	500
1995	Kiwanis Club of Palmar		Community/Civic	6,155
1995	Knik Lille Leegue		Recreation/Leisure Activities	600
1995	Met-Su Amateur Hockey Association	ż	Recreation/Leisure Activities	350
1995	Met-Su Services for Children & Adults	· 7	Health/Human Services	500
1995	Mat-Su Services for Children & Adults	7	Health/Human Services	2,000
1995	Mat-Su Softball Association	7	Recreation/Leisure Activities	500
1995	Mid-Valley Seniors	7	Health/Human Services	1,000
1995	Musk Ox Cooperative	7	Education	500
1995	Paimer Senior Cilizan's Center, Inc.	7	Hesith/Human Services	2.000
1995	Sustria Elementary - Science and Math Fair	. 7	Education	500
1995	Transportation Museum of Alaska, Inc.	7	Arts/Culture/Humanities	2.000
1995	United Way of Matanuska Valley	7	Heelit/Human Services	13.500
1995	Westlin Area Seniors, Inc.	7	Health/Human Services	2.000
1995	Wasilia Little Lengue Association	7	Recreation/Leisure Activities	500
1995	Cordova Chamber of Commerce/Shorebird Festival	6	Recreation/Leisure Activities	2,500
1995	Cordova Chamber of Commerce/Silver Salmon Derby	8	Recreation/Leisure Activities	1,000
1995	Cordova Community Hospital	8	Health/Human Services	500
1995	KCHU	8	Arts/Culture/Humanities	2,000
1995	Prince William Sound Community College	8	Education	1 0,00 0
1995	Prince William Sound Economic Development Council	8	Community/Civic	3,000
1995	Prince William Sound Science Center	8	Environment/Wildlife	5,000
1995	Tattilik Community School	8	Education	500
1995	United Way of Valdez	6	Health/Human Services	1,500
1995	Valdez Chamber of Commerce/Salmon Derby	6	Community/Chric	1 0,00 0
1995	Valdez Convention and Visitors Bureau	6	Community/Civic	2,000
1995	Valdez Counseling Center	8	Health/Human Services	1,500
1995	World Extreme Skiing Chempionship	8	Recreation/Leisure Activities	1,000
1995	Alaska Eskimo Whaling Commission	9	Environment/Wildlife	7,500
1995	Alaska Eakimo Whaling Commission	9	Environment/Wildlife	7,500
1995	Anaktuvuk Dancers	9	Arts/Culture/Humanities	500
1995	Arctic Economic Development Council	9	Community/Civic	1,500
1995	Arctic Education Foundation	9	Education	15,000
1995	Arctic Education Foundation	9	Education	5,000
1995	Arctic Youth Choir	9	Arts/Culture/Humanities	1,000
1995	ASRC Foundation, Barrow	y	Education Responsibility Activities	15,000
1995	ASRC Life Dippers	9	Recreation/Leisure Activities Arts/Culture/Humanities	500
1995	Atgasuk Dence Group	9	Arts/Culture/Humanities Health/Human Services	300 500
1995 1995	Atgasuk Search & Rescue Barrow Choir		Arts/Cultura/Humanities	3.000
			Recreation/Leisure Activities	500
1995	Barrow Ryers			200
1995 1995	Barrow Whater Athletic Foundation, Inc. Barrow Whater Booster Club		Recreation/Leisure Activities Recreation/Leisure Activities	1,500
1995	BP Neruga	9	Recreation/Leisure Activities	2,000
1995	City of Berrow		Community/Civic	2,000
1995	Harold Keveolook School	<u>e</u>	Education	1,000
1995	Inuit Circumpolar Conference	-	Arts/Culture/Humanities	1,000
1995	Inuplat History, Language & Cultural Commission		Arts/Culture/Humanities	1,500
1995	Keltovik Eskimo Dence Group	9	Arts/Culture/Humanities	1,500
1995	Kektovik jelanders	9	Recreation/Leisure Activities	1,000
1995	Kaltovik Mock Trial Teem		Education	2.000
1995	Kaktovik Presbyterian Children's Group	9	Arts/Cultura/Humanities	1,000
1995	Kaltovik Youth Choir	9	Arts/Culture/Humanities	500
1995	KERW	9	Arts/Culture/Humanities	5,000
1995	North Slope Borough Little Dribblers Tournament	9	Recreation/Leisure Activities	2,000
1995	Nulqsut Highlighters	9	Arts/Culture/Humsnitles	1,000
1995	Nulqsut Mother's Club	9	Community/Civic	1,000
1995	Nunamiut Dancers	9	Arts/Culture/Humanities	1,500
1995	Tilligeo, Traditional Dancers	9	Arts/Culture/Humanities	1,000

,

.

÷

1

ţ

Year	Organization/Name	Region	Organization/Type	Amount
1995	Trapper School, Nuigsut	9	Education	1,500
1995	Utukagmiut Dancers	9	Arts/Culture/Humanities	1,500
1995	Wainwright Dencers	9	Arts/Culture/Humanities	2,000
1995	Interior Youth Basketball	10	Recreation/Leisure Activities	400
1995	Takeetna Historical Society	10	Arts/Culture/Humanities	250
1995	Tok Community Library	10	Education	500
1995	Kotzebue Akamal Association	11	Community/Civic	500
	NANA Foundation	11	Education	15,000
1995		11	Education	2,000
1995	Robert 'Aqqaluk' Newlin Sr. Memorial Trust	11		
			Statewide total	6,214,261

Appendix C

Key Informants

Key Informants

Adams, Al, member, Alaska State Senate, Kotzebue.

Alfred-Troiano, Julie, Director, Leadership Anchorage; former president, Alaska Association of Fundraising Executives, Alaska chapter, Anchorage.

Anderson, Scott, former Director of Development, Nature Conservancy of Alaska.

Athen, Linda, Alaska Cooperative Extension, University of Alaska Fairbanks, Kenai Peninsula District.

Atrops-Kimura, Joy, Development Director, Alaska Concert Association; president, National Society of Fundraising Executives.

Bird, Nancy, Vice President, Prince William Sound Science Center, Cordova.

Blair, Dick, Director of Personnel, Northwest Arctic School District.

Brower, Ronald, Inuit Circumpolar Conference, Barrow.

Cable, Chris, Executive Director, The Imaginarium, Anchorage.

Callahan, Barbara, Nature Center Coordinator, Bird Treatment and Learning Center, Anchorage.

Campbell, Janice, Exxon Company U.S.A., Anchorage.

Curtis, Mrs. Charlie, Kiana.

Davis, Gary, member, Alaska State House of Representatives, Soldotna.

Donahue, Helen, Executive Director, Kenai Peninsula United Way.

Ellefson, Merry, Producing Director, Perseverance Theatre, Juneau.

Fena, Janet, Director, Soldotna Senior Citizens, Inc.

Gallagher, Tom, Assistant Director, External Affairs, BP Amoco.

Greene, Marie, Executive Vice President of Administration, NANA Regional Corp.

Hale, Ann, Development Director, Alaska Center for the Performing Arts, Anchorage.

Harbor, Nancy, President, COO, Alaska Center for the Performing Arts, Anchorage; member, Arts Alaska Board of Directors.

Heard, Diane, Executive Director, Alaska Women's Resource Center, Anchorage.

Heckell, Kathi, Marathon Oil Company, Alaska Region, Anchorage.

Volume 2, Part 2 Appendix

McDowell Group, Inc.

Hensley, Willie, former president, NANA Regional Corp.; lobbyist, Alyeska Pipeline Service Co., Washington, D.C.

Hess, Hadley, Kotzebue Dog Musher's Association; Kotzebue Lion's Club.

Hildreth, Lara, Major Gift Coordinator, Nature Conservancy of Alaska.

Howarth, Helen, Executive Director, Alaska State Council on the Arts.

Jackson, Karlene, Executive Director, Catholic Social Services, Anchorage.

Johns, Jean, Librarian, The Foundation Center, San Francisco.

Jones, Jewel, manager, Department of Social Services, Municipality of Anchorage.

Joule, Reggie, member, Alaska State House of Representatives, Kotzebue.

Kelso, Kelly, Director, Kenai Senior Center, Kenai.

Leask, Janie, former president, Alaska Federation of Natives; community relations, Alyeska Pipeline Service Co.

Liebert, Colleen, Marketing Director, Alaska Public Radio Network.

Lindback, Steve, Executive Director, Alaska Humanities Forum.

Little, Suzanne, Executive Director, Boys and Girls Clubs of the Kenai Peninsula.

MacClarence, Jan, Executive Director, AWAKE, Anchorage.

McMillan, Dennis, Executive Director, Anchorage United Way.

Michaels, Beverly, former Corporate Communications Managers, Alyeska Pipeline Service Co.; Outreach Specialist for Division of Public Health, Denali Kid Care, Alaska Department of Health and Social Services.

Miller, Elizabeth, United Way of Anchorage.

Moore, Peggy, Director, Kenai Peninsula Food Bank.

Morris, Vera, Kiana IRA.

Navarre, Mike, Mayor, Kenai Peninsula Borough; former state representative, Alaska State House of Representatives.

O'Hair, Dean, Public Affairs Manager, Chevron Corporation.

Oswalt, Penny, Finance Director, Prince William Sound Science Center, Cordova.

Parker, Rebecca, former Director of Community Relations, ARCO Alaska, Inc.; President, Providence Alaska Medical Center, Anchorage.

Pharer, Deidre, Executive Director, Covenant House Alaska, Anchorage.

Volume 2, Part 2 Appendix

Page 86

McDowell Group, Inc.

Porter, Larry, Kenai region, Phillips Petroleum Company.

Porter, Pat, former Director, Kenai Senior Center, Kenai.

Reeve, Brad, Kotzebue Electric Association; former member, KOTZ Board of Directors.

Richards, Sharon, Executive Director, YWCA, Anchorage.

Rothaus, Natalie, former Executive Director, Juneau Arts and Humanities Council.

Schaeffer, Mary, executive director, Kotzebue Senior Center.

Schaeffer, Pete, Kotzebue IRA.

Sinz, Roxanne, Public Relations Consultant, Unocal.

Skin, Glenn, City Manager, Noorvik.

Steward, Joy, Executive Director, Homer Arts Council.

Sturgelewski, Arliss, former member, Alaska State Senate; member, Board of Directors, Alaska Public Radio Network.

Taylor, Scott, Executive Director, University of Alaska Foundation, University of Alaska Fairbanks.

Tiepelman, Dennis, President, Maniilaq Association, Kotzebue.

Webber, Margaret, Executive Director, Alpine Alternatives, Anchorage.

Wells, Bobbie, Noorvik Tribal Community.

Westlake, Larry, former mayor, Kiana.

Whiting, Martha, Director, Robert Aqqaluq Newlin Trust, NANA Regional Corp.

Zibell, Donna, secretary, Noorvik High School.

Zibell, Mike, teacher and coach, Noorvik High School.

Economic and Social Effects of the Oil Industry in Alaska 1975 to 1995

Volume 2, Part 3

Employment and Earnings

Table of Contents

	tion	
А.	Scope of Work	1
B.	Report Organization	1
Chapter	l: Population Trends 1975-1995	2
	Introduction	
	Population Trends:	-
	1975 to 1995	3
C	Municipality of Anchorage	
	Kenai Peninsula Borough (KPB)	
	Northwest Arctic Borough (NWAB)	
Chapter	II:State and Regional Economic Activity,	
	mployment and Earnings 1975-1995	8
	Introduction	
	Statewide Economic Activity	
2.	1. Employment Trends	
	2. Payroll	
	3. Personal Income	
	4. Gross State Product (GSP)	
C	Regional Trends	
0.	1. Municipality of Anchorage	
	2. Kenai Peninsula Borough (KPB)	
	3. Northwest Arctic Borough	
Chapter	III: Sector Analysis	31
	Introduction	
	Oil and Gas Sector	
	Infrastructure Sectors	
0.	1. Construction	
	2. Transportation, Communication & Utilities	
D	Support Sectors	
2.	1. Trade (Wholesale and Retail)	
	2. Finance, Insurance & Real Estate (FIRE)	18
	3. Services	
	4. State Government	
	5. Local Government	
E	Other Basic and Support Sectors	
***	1. Federal Government (excluding the Military)	
	2. The Military	
	3. Self-Employed	

Appendix

Appendix A: Employment and Labor Force Appendix B: Alaska Statewide Payroll Appendix C: Personal Income by Major Source and Earnings by Industry Appendix D: Alaska Gross State Product

List of Figures

Figure I.1	Alaska's Net Migration and Net Employment, 1975-1995	. 2
Figure I.2	Alaska Population Trends, 1975-1995	. 4
Figure I.3	Alaska Annual Population Change, FY1975-1996, by percent	. 4
Figure I.4	Study Area Population Trends, 1975-1995	. 5
Figure 1.5	Anchorage Population Trend, 1975-1995	
Figure I.6	KPB Population, 1975-1995	
Figure I.7	NWAB Population, 1980-1995	. 7
Sieven II 4	Oil Industry Timeline 1975-1995	•
Figure II.1	Summary of Alaska Oil Production, Revenues and State Government (SOA)	. 0
Figure II.2	Expenditures, FY 1975-1995	10
Figure II.3	Alaska Employment, 1975, 1980, 1985, 1990 & 1995, by sector	12
Figure II.4	Alaska Employment 1985-1990	13
Figure II.5	Alaska Employment, 1985-1990	13
Figure II.6	Alaska's Real Payroll and Employment, 1975, 1985, 1995, by sector, by percent	14
Figure II.7	Alaska's Population and Personal Income, 1975-1995,	
, igui e iiii	in nominal and real 1995 dollars	15
Figure II.8	Alaska's Per Capita Income, 1975-1995, in real 1995 and nominal dollars	16
Figure II.9	Alaska's Oil Industry Contribution to total Alaska Gross State Product,	
. iguro nito	1975-1995, in real 1996 dollars	17
Figure II.10	Anchorage's Total Employment, 1975, 1980, 1985, 1990 & 1995, by sector	19
Figure II.11	Anchorage's Labor Force, Employed and Unemployed, 1975-1995	20
Figure II.12	Alaska and Anchorage Total Employment, 1975-1995	
Figure II.13	KPB's Total Employment, 1980, 1985, 1990 and 1995, by sector	
Figure II.14	KPB's Labor Force, Employed and Unemployed, 1975-1995	
Figure II.15	Alaska and KPB Total Employment, 1980-1995	
Figure II.16	NWAB's Total Employment, 1975, 1980, 1985, 1990 and 1995, by sector	
Figure II.17	NWAB's Labor Force, Employed and Unemployed, 1975-1995	
Figure II.18	NWAB, Kotzebue and Kiana/Noorvik Total Employment, 1975-1995	
Finance III d	Alaskala Oli Employment and Destudion, 4075 4005	~
Figure III.1	Alaska's Oil Employment and Production, 1975-1995	
Figure III.2	Alaska's Oil Employment and Oil Prices, 1975-1995, in real 1995 dollars	
Figure III.3	KPB's Oil and Gas Employment, 1980-1995	
Figure III.4	KPB's Oil and Gas Earnings, 1980-1995, in real 1995 dollars	33
Figure III.5	Alaska's Construction Employment and State of Alaska Capital Appropriations, 1975-1995, in real 1995 dollars	25
Figure III.6	Alaska's Construction Employment and Payroll, 1975-1995, in real 1995 dollars	30
Figure III.7	Alaska, Anchorage and KPB Construction Employment, 1975-1995	
Figure III.8	Alaska's Transportation, Communications, and Utilities Employment, 1975-1995	
Figure III.9	Alaska's Air Transportation, Pipeline, Communication and Utility	30
rigure m.a	Employment, 1975-1995	37
Figure III.10	Alaska's Retail and Wholesale Trade Employment and Payroll, 1975-1995,	57
riguie III. IV	in real 1995 dollars	38
Figure III.11	Alaska's FIRE Employment and Payroll, 1975-1995, in real 1995 dollars	30
Figure III.12	Alaska's Services Employment and Payroll, 1975-1995, in real 1995 dollars	A ∩
Figure III.13	Alaska's State Government Employment and Payroll, 1979-1995,	
rigure in. io	in real 1995 dollars	4 1
Figure III.14	Alaska's Local Government Employment and Payroll, 1979-1995,	••
gui o 111.1-4		42
Figure III.15	Alaska Federal Government Employment and Payroll 1975-1995,	
	in real 1995 dollars	43
Figure III.16	Alaska and Anchorage Military Employment, 1975-1995	45
Figure III.17	Alaska, Anchorage and KPB Proprietors' Employment, 1975-1995	45

Introduction

A. Scope of Work

This report, *Employment and Earnings*, provides detailed data on employment, unemployment, personal income, and payroll for Alaska and the six geographic areas cited above. This report also provides population and gross state product (GSP) data for Alaska for the 1975 to 1995 period. Key data sources include the Alaska Department of Labor (ADOL) and the Bureau of Economic Analysis, U.S. Department of Commerce (BEA).

The primary intent of Volume 2, Part 3 is to compile and present employment and earnings data for the study areas. This data has been supplemented with population and GSP in an effort to provide a clearer picture of the Alaska and local economies during the study period. The data is also supported with discussion of some of the key events in the oil industry, in state government spending, and other key elements of the economy during the 20-year study period.

While this report often references the oil industry and its impact of the economy, It should not be viewed in any way as an attempt to fully measure the economic impacts of the oil industry in Alaska. This report is first and foremost data compilation. The narrative includes a number of observations about structural change in the economy, how changing oil revenues and activity may have affected local and statewide employment, payroll, income and other economic activity. However, this study does not include the detailed econometric analysis required to fully understand all of the direct and indirect impacts of oil on Alaska's local and statewide economies

B. Report Organization

Chapter I provides an overview of the population in Alaska from 1975 to 1995. Chapter II is an overview of the labor force, employment payroll, product in Alaska, and Anchorage, KPB and the NWAB fro fiveyear periods from 1975 to 1995. Chapter III includes analysis of fourteen separate industry employment areas on a statewide and regional basis. A discussion on how the oil industry and its revenues affected employment in Alaska is provided. The impact of other economic activity on each sector's employment, payroll and income is included in the discussion. Appendices A-D contain BEA and ADOL employment statistics – number employed, labor force, payroll, personal income, and industry earnings – in nominal and real 1995 dollars, as well as gross state product figures.

Statewide population data was obtained from ADOL. Population figures for the Municipality of Anchorage, the Kenai Peninsula Borough, the Northwest Arctic Borough and the villages of Kotzebue, Noorvik and Kiana were also collected from ADOL. ADOL did not collect population for the Northwest Arctic Borough and its villages prior to 1980, so estimated population figures from the Alaska Department of Community and Regional Affairs were used. BEA statistics were used for employment, personal income, earnings, and wage disbursements. Alaska labor force statistics were compiled from ADOL. Gross state product figures, both nominal and real 1996 dollars from the University of Alaska Anchorage's Institute for Social and Economic Research (ISER) were used.

All data provided in this report is presented in both nominal and "real" 1995 dollars (with the exception of 1996 dollars used for GSP). Where possible, nominal and real dollar values are presented in the same table. However, in most cases, only the real values are presented in the body of the report. Nominal and real values are both provided in the appendices. Real values were calculated using the Anchorage CPI-U, All Items, All Urban Consumers, published by the US Department of Labor, Bureau of Labor Statistics.

Volume 2, Part 3 Report

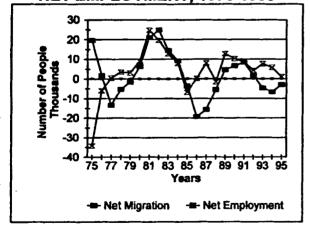
Chapter I: Population Trends 1975-1995

A. Introduction

Two key forces affect population growth, natural increase and migration. Natural increases (through birth) are not particularly susceptible to the state's economy, though economic recession tends to dampen birth rates as people delay having children. Migration is most affected by the relative health of the economy.¹ The net balance of migration is composed of separate trends of in-migration and out-migration. Employmentrelated migration to Alaska is fueled largely by the real and perceived health of the Alaska economy relative to the economies of neighboring states. Out-migration tends to lag behind changing economic events because people are generally reluctant to leave their communities even when economic conditions are bad. Figure I.1 shows how similar the trends are between Alaska's net migration and net employment between 1975 and 1995.

FIGURE I.1

ALASKA'S NET MIGRATION AND NET EMPLOYMENT, 1975-1995



Source: ADOL, Alaska Population Overview, 1997 Estimates USDOC, Bureau of Economic Analysis

Further, since the state's economic situation tends to be counter-cyclical to the Lower 48 economy, Alaska's boom periods attracted large numbers of workers who sought to take advantage of available job opportunities.

The prosperity of Alaska remains heavily dependent upon the demand for its natural resources. Demand for Alaska's oil, gold, coal, fish, forests, and tourism resources is reflected in the population trends. Oil revenue is perhaps the single most important variable in the economic health of the state (Volume 1 provides a detailed accounting of Alaska oil revenue from 1975 to 1995). More accurately, government expenditures and policy surrounding oil revenue affect population growth in Alaska. More than one-third (38 percent) of Alaska's labor force is directly employed by either local, state or federal government. State government in Alaska is almost entirely dependent on oil revenue and, with state pass-through funding, local governments are also highly dependent on oil.

The migration to and from Alaska's urban areas in response to changing economic conditions tends to be more rapid than found nationwide. Alaska has the highest levels of in-and out-migration of any state. except the District of Columbia.² This is a symptom of Alaska's export-based economy. In addition to oil, Alaska's resource-based economy is built on commercial fishing and seafood processing, forest products, mining, and tourism. Changes in demand for these exports can significantly influence population change. Figure I.2 provides information on Alaska's population growth and net migration. The positive and negative growth patterns in Alaska's population are provided in Figure I.3. The population of Anchorage, the Kenai Peninsula Borough, Northwest Arctic Borough, Kotzebue, Noorvik and Kiana for the years of 1975 to 1995 are provided in Figure I.4.

ADOL, Population Projections Alaska 1990-2010. p. 9

²¹bid.

B. Population Trends: 1975 to 1995

1975-1980: The average annual growth rate over the five-year period was 3.2 percent. However, the period is marked by a population surge in 1975-76, during construction of the trans-Alaska oil pipeline. Alaska's population peaked in 1977 at 418,000, up 70,000 from the pre-pipeline construction level. The completion of the pipeline construction was followed by a decline in population. Between 1977 and 1980 20,000 Alaskans left the state, though natural increases pushed the state 2,000 residents to the good overall for the period.

1980-1985: In 1981, another boom began, primarily the result of construction and infrastructure development fueled by state spending, ongoing federal expenditures and private development based on oil revenues.³ Alaska grew by 119,800 persons between 1980 and 1985, a phenomenal increase of 28.5 percent, making Alaska the most rapidly growing state in the US.⁴ In this period, 88.4 percent of the growth occurred in the Municipality of Anchorage, Kenai Peninsula Borough, Matanuska-Susitna Borough, Fairbanks North Star Borough and Juneau Borough. The most substantial growth occurred in the 1981-1983 period, during which the annual rate of change averaged 5.5 percent. The pace of growth began to slow during 1983-84, with a rate of change of 4.9 percent, and declined further in 1984-85 as the rate of growth slowed to 3.7 percent. Even this growth was rapid by U.S. standards. The average annual rate of change for the U.S. as a whole during the 1980-1985 period was 1.0 percent per year.⁵

In 1985, there were about 23,073 military personnel in Alaska, slightly higher than in 1980. The proportion of military personnel within the state continued to decline from 5.5 percent of the 1980 population to 4.3 percent in 1984. Military dependents in 1985 were about 26,026 persons, making the proportion of military and dependents in Alaska approximately 9.1 percent of the state's population.⁶

Volume 2, Part 3 Report

Of all the people who moved to or from Alaska in the 1980s, about half moved from or to the states of Washington, California, Oregon, Texas, Colorado, Florida, Idaho, or Arizona.⁷

1985-1990: This period was marked by recession spurred by overbuilding in the commercial and residential sectors, as well as a sharp drop in public sector spending. Between 1986 and 1987, the state's population declined by 1.7 percent.⁸ Between 1986 and 1989, 45,900 residents left the state.⁹ This population loss was equal to about 8 percent of the state's peak population in 1986.

By 1990, there were approximately 24,645 military personnel in Alaska, slightly higher (8.6 percent) than in 1980.¹⁰ The proportion of the military to the civilian population, however, continued to decline to 4.5 percent in 1990.

1990-1995: Net migration gain continued until 1993-94. During 1990-1991, Alaska grew at an average annual rate of 2.9 percent and 3.1 percent during 1991-1992. Economic growth from 1990-1992 contributed to a period of net in-migration to the state which, when combined with the natural increase (through birth), created a period of moderate population growth.

From 1993-1995, substantial declines in military and dependent population, due to base closures and reorganizations, contributed to net out-migration of 4,687 persons. These military movements were large enough to offset a pattern of in-migration among the civilian population.¹¹ In 1995, the number of military personnel had dropped to 19,633. The proportion of the military declined to its lowest level since World War II, 3.2 percent of the state's population.¹²

³Totid., p. 11 ⁴Totid. p. 3

⁴Ibid., p. 3 ³Ibid. ⁶ADOL, Alaska Population Overview, 1985 Estimates. p. 4.

⁷ADOL, Alaska Papulation Overview, September 1985. p. 5 ⁸ADOL, Alaska Papulation Overview, 1990 Estimates, p. 16 ⁹Bid.

^HIbid ., p. 49

¹¹ADOL, Alaska Population Overview, 1995 Estimates. p. 15 ¹³Ibid., p. 83.

Fiscal Years	Population	Pop. Change	Ave. Annual Change Rate %	Net Migrants
74-75	384,100	36,000	9.8	30,222
75-76	409,800	25,700	6.5	19,576
76-77	418,000	8,200	2.0	1,637
77-78	411,600	-6,400	-1.5	-13,414
78-79	413,700	2,100	0.5	-5,289
79-80	419,800	6,100	1.5	-1,629
80-81	434,300	14,500	3.4	6,326
81-82	464,300	60,000	6.7	20,992
82-83	499,100	34,800	7.2	24,934
83-84	524,000	24,900	4.9	14,526
84-85	543,900	19,900	3.7	9,206
85-86	550,700	6,800	1.2	-3,646
86-87	541,300	-9,400	-1.7	-19,245
87-88	535,000	-6,300	-1.2	-15,710
88-89	538,900	3,900	0.7	-5,480
89-90	553,124	14,224	2.6	4,590
90-91	569,300	16,176	2.9	6,600
91-92	587,129	17,82 9	3.1	8,300
92-93	597,669	10,540	1.8	1,681
93-94	601,555	3,886	0.6	-4,687
94-95	602,897	1,342	0.2	-6,622
95-96	607,314	4,417	0.7	-2,972

FIGURE I.2 ALASKA POPULATION TRENDS, 1975-1995

Source: Alaska Department of Labor, Alaska Population Overview, 1997 Estimates, p.15

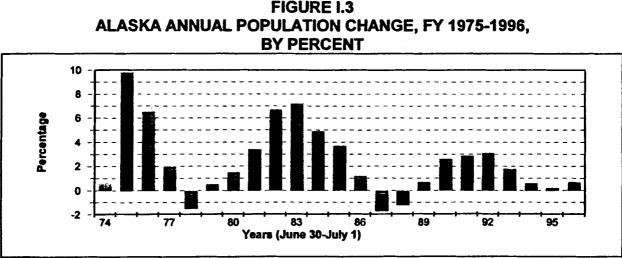


FIGURE I.3

Source: Alaska Department of Labor

Volume 2, Part 3 Report

McDowell Group, Inc.

Year	Anchorage	КРВ	NWAB	Kotzebue	Noorvik	Kiana
1975	73,600	21,300	na	2,125*	527*	300*
1976	187,400	22,500	na			
1977	189,700	23,900	na			
1978	183,600	24,500	na			
1979	180,200	25,800	na			
1980	174,431	25,282	4,831	2,054	492	345
1981	188,527	27,599	5,141			
1982	201,299	31,051	5,380			
1983	216,164	35,148	5,591	2,237	522	364
1984	226,195	38,275	5,691	2,503	517	402
1985	233,870	40,645	5,856	2,633	529	392
1986	235,133	41,653	5,885			
1987	227,974	40,871	6,048			
1988	222,950	39,949	6,077	2,660	532	414
1989	224,644	40,376	6,095			
1990	226,338	40,802	6,113	2,751	531	385
1991	235,893	42,171	6,195	2,709	513	401
1992	245,095	43,217	6,506	2,909	544	401
1993	251,805	43,361	6,504	2,944	527	394
1994	255,422	44,843	6,596	2,896	574	412
1995	253,614	46,092	6,603	2,888	582	416

FIGURE I.4 STUDY AREA POPULATION TRENDS, 1975-1995

Source: Alaska Population Overview, various issues, Alaska Department of Labor

na-not available

Note: Prior to 1990, ADOL population research was sporadically funded, therefore data for some years for smaller communities does not exist. ADOL did not publish population estimates at all for 1989 and for small communities prior to 1980. The population for 1989 is the average of 1988 and 1990 populations.

* These population estimates are from the Department of Community and Regional Affairs. Estimates are made for revenue sharing purposes and are less reliable than ADOL estimates. However, they may provide an indication of rates of change.

C. Municipality of Anchorage

During the 1975 to 1995 period, the Municipality of Anchorage accounted for more than 40 percent of Alaska's total population. Anchorage's population trends parallel the state's trends because Anchorage is Alaska's economic and population center, as well as its service and support center for the oil industry.

Between 1975 and 1995, Anchorage's population

increased from 173,600 to 253,614 residents, an increase of 46 percent. Like the rest of Alaska, growth was not steady, however. During the 1975-1980 period, the population peaked in 1977 at 189,400 but dropped by 8 percent during the post-pipeline construction slow-down, to 174,431 in 1980. By 1980, the percentage of Alaskans living in Anchorage had dropped to 40.9 percent.

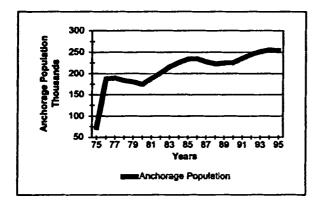
Between 1980 and 1985 period, Anchorage's

population increased each year, however, growth started to slow from 8.1 percent in 1980 to 3.4 percent in 1985, reaching 233,870. By 1985, 43.6 percent of Alaska's population lived in Anchorage. During the 1985-1990 period, Alaska's population had an overall decline of 3.7 percent. The full effects of the 1986 recession on Anchorage's population did not show until 1988, when population dropped 5.2 percent to 222,950. However, by 1990, the population recovered to 226,338. By 1990 Anchorage was the 69th largest city in the US compared to 78th in 1980.

Anchorage enjoyed steady growth, averaging 2.8 percent, between 1990 and 1995. Anchorage's population reached 253,614 in 1995, a total increase of 12 percent from 1990.

Because of the rapid growth of the civilian population Anchorage in the 1980s, the relative influence of the military declined. In 1980, military and dependents accounted for 15.2 percent of the Anchorage population. By 1990, that military accounted for 11.5 percent and by 1995, 9.3 percent of Anchorage's population.¹³

FIGURE I.5 ANCHORAGE POPULATION TREND, 1975-1995



Source: ADOL

D. Kenai Peninsula Borough (KPB)

The Kenai Peninsula Borough's population also grew rapidly between 1975 and 1995. Between 1975 to 1995, the borough's population more than doubled (up 116 percent, from 21,300 in 1975 to 46,092 in 1995).

The Kenai Peninsula Borough did not experience losses of population of the same magnitude as Anchorage following pipeline construction or during the 1986-87 recession. In fact no post-pipeline construction decline occurred. Population decline during the 1986-87 recession totaled approximately 4 percent.

Between 1975-1980, the borough's population grew In 1975, 5.4 percent of Alaska's 18.7 percent. population lived in the Borough, by 1980 that percentage increased slightly to 5.9 percent. Between 1980 and 1985, the borough's population increased to 40,645, representing 7.4 percent of Alaska's total population. The population trend was flat over the next five-year period. By 1990, 7.3 percent of the state's population (40,802 residents) lived in the Kenai Peninsula Borough and 46,092 persons lived in the borough by 1995, an increase of 13 percent over 1990. Between 1975-1980, the Borough's population grew 18.7 percent. In 1975, 5.4 percent of Alaska's population lived in the borough; by 1980 that percentage increased slightly to 5.9 percent. Between 1980 and 1985, the Borough's population increased to 40,645, representing 7.4 percent of Alaska's total population.

The population trend was flat over the next five-year period. By 1990, 7.3 percent of the state's population (40,802 residents) lived in the Kenai Peninsula borough and 46,092 persons lived in the Borough by 1995, an increase of 13 percent over 1990. Figure I.6 charts KPB's population trends from 1975 to 1995.

¹³ADOL, Alaska Population Overview, 1995 Estimates. p. 84

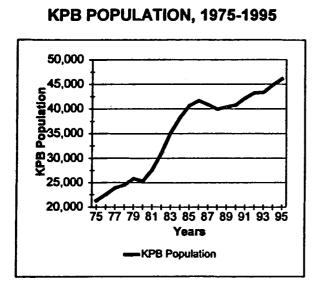


FIGURE I.6

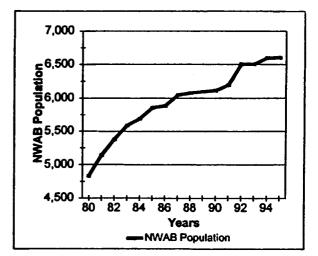


E. Northwest Arctic Borough (NWAB)

The Northwest Arctic Borough is the second largest borough in Alaska geographically. It is one of the most economically and culturally unified political subdivisions in the state. More than 80 percent of its population is Inupiat Eskimo. Population data for the Northwest Arctic Borough is not available prior to 1980, however, since 1980, the population of the Borough has slowly increased with an average annual growth rate of 2.4 percent. The Northwest Arctic Borough has grown more slowly than Alaska as a whole. This is because the region had much lower inmigration rates over this time period than the state experienced. Total percentage growth over the 15 years was 36.6 percent, rising from 4,831 in 1980 to 6,603 in 1995. Figure I.7 shows the population growth trend for NWAB from 1980 to 1995.

Kotzebue, the economic and transportation center, is the only community larger than 750 within the Northwest Arctic Borough. Based on Alaska Department of Community and Regional Affairs (ADCRA) figures, Kotzebue's growth paralleled that of the Northwest Arctic Borough over the 20 years, largely because 43.7 percent of the Borough's population resides in Kotzebue. Total percentage growth from 1975 to 1995 equaled 35.9 percent, reaching an estimated population of 2,888 in 1995.

FIGURE I.7 NWAB POPULATION, 1980-1995



Source: ADOL

Kotzebue has the third-highest population of Alaska Natives outside Anchorage (behind Bethel and Barrow). Noorvik's population has apparently been static over the 20 years, estimated at 527 in 1975 and 582 in 1995 (though there is uncertainty about the 1975 population). Total growth over the 20 years is estimated at 10.4 percent. Kiana's population has apparently grown 38.7 percent between 1975 (300) and 1995 (416).

Chapter II: State and Regional Economic Activity, Employment and Earnings 1975-1995

A. Introduction

Many forces shaped Alaska's economy over the 20 year study period, though none more than the oil industry. For example, during the study period Alaska went from a bit player to the largest oil producer in the U.S. State capital spending went from \$90 million to nearly \$4 billion (\$200 million to nearly \$6 billion in 1995 dollars).

To set the stage for this discussion of employment impacts, these and other key events in Alaska's oil industry development are listed in Figure II.1. Also, oil production and revenue received and spent by the State of Alaska is presented in Figure II.2.

FIGURE II.1

OIL INDUSTRY TIMELINE 1975-1995

1975

Construction begins on the Trans-Alaska Pipeline System (Pipeline)

1977

- Construction of The pipeline is completed
- Alaska's population decreases by 6,400 people
- Prudhoe Bay oil production begins

1978

• BP Exploration Alaska discovers Endicott oil field

1979

- Revolution in Iran causes a second oil embargo and oil supply shortage
- The state budget exceeds \$1 billion for the first time

1**98**0

- The one-billionth barrel of oil through The pipeline arrives in Valdez
- Alaska's personal income tax is repealed
- The Alaska Legislature creates the Permanent Fund Corporation
- State petroleum revenues total \$2.6 billion (\$4.3 billion in 1995\$)
- State spends \$2.2 billion (\$3.7 billion in 1995\$)

1981

- The Kuparuk field begins production
- North Slope oil price peaks at \$34.10/barrel (\$52.18/barrel in 1995\$)

1982

- Alaskans receive \$1,000 Permanent Fund Dividend
- Total state petroleum revenues peak at \$4.0 billion (\$5.7 billion 1995\$)

1983

Alaska's population exceeds 500,000

1985

• Milne Point field begins production

1986

- Saudi Arabia increases oil exports-wellhead price of US crude falls from \$24 to \$12/barrel
- The 5 billionth barrel of oil from the North Slope arrives in Valdez
- The Lisburne field on Alaska's North Slope begins production

1987

- North Slope oil price drops to \$13.43/barrel from \$21.52/barrel in 1986 (\$16.98/barrel from \$27.24/barrel in 1995\$)
- · Production at Milne Point is suspended due to the collapse of oil prices
- Endicott field begins production
- Total state petroleum revenues fall to \$1.6 billion (\$2 billion in 1995\$)
- Alaska's population drops 17,700 people and dips to 1983 population level

1988

• North Slope production peaks at two billion barrels per day

1989

- North Slope production begins to decline
- Exxon Valdez oil spill occurs in Prince William Sound
- Production resumes at Milne Point

1990

- GHX I facility installed at Prudhoe Bay, increases production by 100,000 bbl
- Lisburne production peaks at 45,000 barrels per day
- Iraq invades Kuwait-U.S. oil prices increase to more than \$20/barrel

1991

- The sixth North Slope field, Sag Delta North, begins production
- North Slope oil price is \$20.93, highest price since 1986

1992

- Oil production from the Endicott field peaks at 115,000 barrels per day
- Oil production from the Kuparuk field peaks at 322,000 barrels per day

1993

- Total state petroleum revenues exceed \$4 billion (FY95\$) (or \$3.8 B nominal \$), the highest since 1986
- Alaska's population exceeds 600,000
- Total US production falls below 6.9 million barrels per day, its lowest level since 1958
- · Two North Slope fields, Port McIntyre and West Beach, begin production

1994

- Alaska becomes nation's top producer of oil for a period in 1994, out producing Texas for the first and only time
- The tenth North Slope oilfield, the Niakuk field begins production
- North Slope oil prices drops 22 percent from 1993 prices to \$14/barrel (1995\$)
- Total state petroleum revenues drops to lowest level since 1987 at \$1.9 billion (1995\$)
- Total oil revenues spent drops to lowest level since 1979 at \$1.3 billion (1995\$)

1995

- Permanent Fund balance exceeds \$15 billion
- Congress ends ban on export of Alaska North Slope crude oil
- GHX II facility is installed at Prudhoe Bay, increasing production by 100,000 barrels/day
- Total state petroleum revenues increases 81 percent in one year to \$3.4 billion

Source: Alaska Department of Revenue, ADOL, Alaska Oil & Gas Association. Compiled by McDowell Group.

		Oil Production		Oil P	rices	Total Oil Revenue Spent by SOA	
Fiscal Year	North Slope millions, barrels/day	Cook Inlet millions, barrels/day	Total millions, barrels/day	Nominal	FY 1995 \$	millions FY 1995 \$	
1978	0.702	0.144	0.846	13.12	26.51	892.2	
1979	1.197	0.131	1.328	14.35	26.45	1,514.2	
1980	1.422	0.109	1.531	26.29	43.83	3,761.8	
1981	1.511	0.093	1.604	34.10	52.18	3,679.4	
1982	1.570	0.080	1.650	30.28	43.14	3,953.2	
1983	1.627	0.073	1.700	28.04	39.05	3,657.9	
1984	1.657	0.065	1.722	26.77	35.89	3,434.0	
1985	1.694	0.055	1.749	26.27	34.34	3,193.9	
1986	1.802	0.045	1.847	21.52	27.24	3,364.4	
1987	1.849	0.047	1.896	13.43	16.98	1,763.5	
1988	2.005	0.043	2.048	16.15	20.33	2,454.1	
1989	1.960	0.043	2.003	14.36	17.88	2,291.2	
1990	1.853	0.033	1.886	17.01	20.41	2,545.7	
1991	1.799	0.040	1.839	20.93	23.66	2,932.6	
1992	1.791	0.042	1.833	16.33	17.76	2,297.2	
1993	1.687	0.041	1.728	17.58	18.50	3,668.6	
1994	1.601	0.038	1.639	13.99	14.33	1,323.9	
1995	1.576	0.042	1.615	16.39	16.39	1,822.6	

FIGURE II.2

SUMMARY OF ALASKA OIL PRODUCTION, REVENUES AND STATE GOVERNMENT (SOA) EXPENDITURES, FY 1975-1995

Source: Alaska Department of Revenue

B. Statewide Economic Activity

1. Employment Trends

Between 1975 and 1995, the number of Alaska's full and part-time employment grew 62.2 percent, from 198,759 jobs in 1975 to 291,845 in 1995.¹⁴ This growth trend included periods of decline; the 1976-1978 post-pipeline construction period, and the 1986-1987 recession. Recovery from the first decline largely the result of out-migration of migrant

¹⁴ For greater detail, refer to Appendix A, BEA Alaska Employment (1975-1995).

construction workers - was rapid. Though employment declined in Alaska, the economy was fundamentally strong. And the prospect (and reality) of billions of dollars of oil revenue flowing into state coffers painted as rosy investment picture. Recovery from the second recession (post-1986) was much slower, however. Low oil prices only compounded the recession, oil prices did not create it. Over-building in the commercial and residential sectors during 1982 and 1983, in particular, all but guaranteed Alaska was in for trouble. Declining oil prices and state revenues added 800 oil company jobs and 1,600 state government jobs to the tally of over 8,000 construction-sector jobs lost before oil prices started to slide in 1986. The construction sector would lose another 3,000 jobs before the recession ended - all told the construction

industry lost 11,000 jobs between 1983 and 1988. Following are more detailed discussions of employment trends during the study period. Figure II.3 breaks out employment by sector in five-year increments starting in 1975.

1975-1980: The milestone event during this period was construction of the Trans-Alaska Pipeline. Construction employment in Alaska climbed from around 9,000 in 1974 to 26,600 jobs during the first year of pipeline construction to 31,000 jobs in 1976 (construction employment actually peaked at near 40,000 jobs during the summer of 1976).

The 1975 to 1980 period was marked by rapid growth in the service and trade sectors, also the result of pipeline construction. In 1976, per capita income in Alaska was 74 percent above the national average, a reflection of the top-dollar wages for pipeline construction workers.¹⁵ Demand for labor in Alaska pushed wages and income higher and increased demand for consumer goods and services, leading to expansion of the trade and service industries. Retail trade employment increased by 19 percent (up 4,000 jobs) while the service sector jumped 12 percent (3,500 new jobs). Meanwhile Alaska's population increased by 8 percent.

Local government employment also expanded in response to increased demand for public services by Alaska's growing population. Increased tax bases, higher property values, and the municipal assistance program that started in 1978 (as discussed in the Volume 1 report), boosted local government employment by 12 percent over 1977 local government employment.¹⁶

As indicated above, pipeline construction activity peaked in 1976. Total employment in Alaska declined by 2.5 percent (a drop of about 6,000 jobs). The construction industry accounted for nearly all of the job loss (the industry suffered a 12-month decline of 67 percent). Only the transportation sector also reported job losses, though the loss amounted to less than 2

¹⁵ADOL, Alaska Economic Trends July 1991 p. 9 ¹⁶Based on ADOL figures. percent. The manufacturing, retail trade, services, finance and government sectors all reported employment gains between 1976 and 1977, when employment in Alaska was down overall.

1980-1985: As the next decade arrived, oil revenue began to flow in earnest. State spending cracked the construction employment whip once again. Construction employment climbed from 10,500 jobs in 1980 to 21,800 jobs in 1983. Most of the employment growth was with general building and special trade contractors, rather than with the heavy construction contractors that dominated the employment scene during pipeline construction.

Free-flowing oil revenue also spurred growth in state government employment. State employment jumped from 15,200 jobs in 1980 to 20,200 jobs in 1985, a 33 percent increase. Local government employment (strongly influenced by State pass-through funding) recorded even more dramatic growth, climbing from 20,100 jobs in 1980 to 227,800 jobs in 1985, a 37 percent increase.

Overall, employment in Alaska increased by nearly one-third between 1980 and 1985 (up 30 percent). This growth included a phenomenal 10 percent jump between 1981 and 1982 (25,000 new jobs in a single year), and an equally remarkable 7 percent rise between 1982 and 1983 (another 20,000 new jobs).

State spending on government operations and capital projects directly accounted for impressive employment growth, but by no means all of Alaska's growth during the 1980 to 1985 period. In the support sector, the retail trade sector experienced incredible growth, rising from 24,800 jobs in 1980 to 38,500 jobs in 1985, a 55 percent increase. This included an amazing 14 percent jump (3,800 new jobs) between 1981 and 1982 alone.

Similarly, Alaska's service sector surged during this period, adding 13,300 new jobs, a 39 percent increase. Service sector jobs jumped 12.4 percent between 1981 and 1982.

Based on population growth, expansion of the retail and service sectors of about 30 percent would have been expected during the 1980 to 1985 period.

1975	19 80	1985	1990	1995
227,177	244,126	318,073	341,079	368,376
198,759	203,167	260,887	271,082	291,814
28,550	13,423	25,590	15,78 9	19,156
10,052	14,948	13,131	18,932	19,469
17,431	18,624	20,583	24,580	27,418
30,202	34,366	52,354	55,732	68,046
16,515	21,487	23,331	20,321	18,500
5,548	9,288	13,608	13,894	13,184
36,789	43,832	65,178	79,757	95,960
3,954	7,530	11,174	12,543	11,429
18,921	17,621	17,270	18,580	17,309
30,008	26,555	26,953	30,274	24,811
28,706				
n/a	15,231	20,247	21,231	21,516
n/a	20,487	27,839	28,683	30,928
	227,177 198,759 28,550 10,052 17,431 30,202 16,515 5,548 36,789 3,954 18,921 30,008 28,706 n/a	227,177 244,126 198,759 203,167 28,550 13,423 10,052 14,948 17,431 18,624 30,202 34,366 16,515 21,487 5,548 9,288 36,789 43,832 3,954 7,530 18,921 17,621 30,008 26,555 28,706 n/a 15,231	227,177 244,126 318,073 198,759 203,167 260,887 28,550 13,423 25,590 10,052 14,948 13,131 17,431 18,624 20,583 30,202 34,366 52,354 16,515 21,487 23,331 5,548 9,288 13,608 36,789 43,832 65,178 3,954 7,530 11,174 18,921 17,621 17,270 30,008 26,555 26,953 28,706	227,177 244,126 318,073 341,079 198,759 203,167 260,887 271,082 28,550 13,423 25,590 15,789 10,052 14,948 13,131 18,932 17,431 18,624 20,583 24,580 30,202 34,366 52,354 55,732 16,515 21,487 23,331 20,321 5,548 9,288 13,608 13,894 36,789 43,832 65,178 79,757 3,954 7,530 11,174 12,543 18,921 17,621 17,270 18,580 30,008 26,555 26,953 30,274 28,706

FIGURE II.3

ALASKA EMPLOYMENT, 1975, 1980, 1985, 1990 & 1995, BY SECTOR

Source: USDOC Bureau of Economic Analysis

1985-1990: The commonly held view is that declining oil prices caused the recession that hit Alaska so hard in 1986 and 1987. Declining oil prices certainly played a key role. Oil prices did drop sharply in 1986 (see Volume 1 Report, Table I.A.2, pushing revenue from \$3.1 billion in FY 1985 to \$1.6 billion in FY 1987. State government employment fell by 1,600 jobs and state spending on capital projects dropped from \$2.5 billion in FY 1984 to \$600 million in FY 1987.

Reduced state revenue and spending hurt the economy badly, but it only kicked an economy that was already on its way down. Rapid (in fact, unsustainable) growth in the economy, coupled with liberal lending polices by the State and private sector, stimulated record levels of speculative construction in Alaska. The result was overbuilding in Alaska's urban areas, and even if oil prices had not declined, Alaska's economy was in for a slow-down.

As shown in Figure II.4, in 1986, wage and salary employment dropped by 3.7 percent from 1985, the loss of 9,600 jobs. Nearly all sectors of the Alaska economy experienced employment decline between 1985 and 1986. Retail trade employment declined by 1,500 jobs between 1995 and 1997, a 4 percent drop. Employment in the service sector dropped by 2,600 jobs, a 5.5 percent decline. The finance, insurance and real estate sector took the biggest hit, dropping 2,600 jobs (a 21 percent drop) before bottoming out in 1990.

Statewide wage and salary employment hit the lowpoint in 1987, falling from 260,900 jobs in 1985 to 241,800, a 7 percent drop.

By 1988, employment growth in manufacturing and federal government (both the military and civilian) were largely responsible for the turn around in the statewide employment picture. Losses continued in the construction and financial industries, but that was offset by growth in other industries. Unemployment in Alaska during 1989 was at its lowest ebb since the height of the pipeline construction boom in 1975, posting a 6.7 percent. The recession appeared to be over.

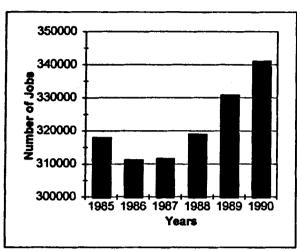


FIGURE II.4 ALASKA EMPLOYMENT, 1985-1990

Source: USDOC, Bureau of Economic Analysis

1990-1995: This five-year period saw slow, steady growth in Alaska's employment picture. Between 1990 and 1995, employment increased at an annual rate of 1.6 percent. Total wage and salary employment grew by 20,700 workers during this five-year period. By 1993, the construction sector was perking up (9.3 percent increase in employment over 1992), the services industry and retail industry continued their expansion, the financial sector was adding jobs (though total employment was still 1,400 jobs below the peak).

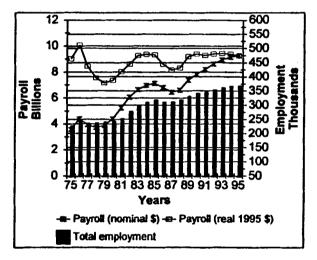
Pushed by a service sector and retail boom, Alaska's economy grew for the eighth straight year in 1995. Between 1990 and 1995, the service sector added 11,300 jobs, up 21 percent. Alaska's retail sector expanded by 7,900 jobs, a 20 percent increase during the same five-year period. This service and retail sector growth more than offset employment declines in federal government (down 1,200 civilian jobs and 5,200 uniformed military) and the oil and gas industry (down approximately 2,000 jobs between 1990 and 1995).

2. Payroll

Total wage disbursements for Alaska for all sectors are provided in Appendix B. In nominal dollars, total payroll increased 160 percent from \$3.6 billion in 1975 to \$9.3 billion in 1995. In constant dollars, there has been almost no growth in payroll. In 1995 dollars, total payroll was \$9 billion in 1975. Twenty years later, payroll totaled \$9.3 billion, a meager 3 percent increase. Total full- and part-time employment for the same period grew 62.2 percent. Figure II.5 shows the overall employment and payroll trends for the 20-year study period.¹⁷

FIGURE II.5

ALASKA'S EMPLOYMENT AND PAYROLL, 1975-1995, IN NOMINAL AND REAL 1995 DOLLARS



Source: USDOC, Bureau of Economic Analysis

1975-1980: Between 1975 and 1980, total state payroll increased 24 percent, rising from \$3.6 billion to \$4.4 billion. Construction of the Pipeline accounted for the payroll surge of \$842 million (a 24 percent jump) in payroll between 1975 and 1976. Completion of the pipeline lead to a drop-off in total payroll of 11 percent. It took only three years for total payroll to recover to the pipeline construction peak of \$4.4 billion.

In 1975, construction and the public sector represented

¹⁷Unless otherwise noted, all payroll figures are represented in "real" 1995 dollars.

30 percent (\$2.7 billion) and 29 percent (\$2.6 billion), respectively, of total Alaska payroll. These two sectors combined made up 58 percent of total payroll. By 1980, the public sector contributed 36 percent while construction contributed 10 percent of total payroll. Figure II.6 demonstrates the shifting importance of various industries in terms of employment and real payroll for 1975, 1985 and 1995. In 1995 dollars, total state payroll actually decreased 19 percent over the 1975 to 1980 period. In fact, the pipeline construction-supported 1976 payroll of \$10.1 billion, in 1995 dollars, was never reached again in the 20-year study period.

FIGURE II.6

ALASKA'S REAL PAYROLL AND EMPLOYMENT, 1975, 1985, 1995 BY SECTOR, BY PERCENT

		Employment (%)			Payroll (%)		
	1975	1985	1995	1975	1985	1995	
Agriculture, Forestry, Fishing	2.4	4.3	3.6	0.5	0.2	0.4	
Mining	1.7	3.5	3.1	3.0	8.0	8.2	
Construction	12.6	8.0	5.2	29.5	11.3	6.7	
Manufacturing	4.4	4.1	5.3	4.1	4.2	5.5	
Transportation and Public Utilities	7.7	6.5	7.4	10.2	9.2	9.9	
Wholesale and Retail Trade	13.3	16.5	18.5	9.7	13.1	12.5	
Finance, insurance, and real estate	7.3	7.3	5.0	2.4	4.5	3.7	
Services	16.2	20.5	26.0	12.1	14.3	17.2	
Federal Government, civilian	8.3	5.4	4.7	8.0	6.7	7.6	
Military	13.2	8.5	6.7	7.6	6.5	6.9	
State Government	*12.6	6.4	5.8	*12.8	9.7	9.2	
Local Government		8.8	8.4]	12.3	12.3	
Total	100.0	100.0	100.0	100.0	100.0	100.0	

Source: USDOC, Bureau of Economic Analysis. •Includes local government.

1980-1985: Over this five year period, Alaska's payroll increased from \$4.4 billion to \$7.1 billion, a 62 percent increase. The lion's share of this growth occurred in 1981 and 1982, with \$800 million payroll increases in each of these years.

From 1980, total real payroll (1995 dollars) in the state increased 27 percent, peaking at \$9.4 billion in 1984, then declining slightly in 1985. 1985-1990: Recession in 1986 brought with it a sharp drop in payroll. Total payroll fell 8 percent in 1986 and another 5 percent in 1987. Payroll dropped by slightly under \$700 million before bottoming-out in 1987. During this two-year period, all industries except fishing, manufacturing and federal government – both civilian and military – saw declines in payroll. The construction sector experienced the most dramatic losses, over 54percent between 1985and 1988. Retail payroll dropped by 23 percent between 1985 and 1988, while service sector payroll dropped by 12 percent before bottoming-out in 1987.

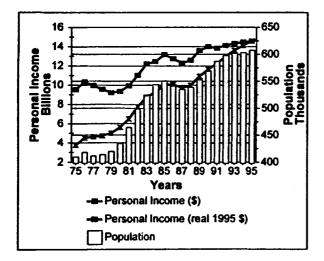
1990-1995: Between 1990 and 1995, Alaska's payroll grew at an annual rate of 3.5 percent, reaching \$9.3 billion in 1995. In 1995 dollars, payroll actually declined slightly, slipping 0.2 percent.

3. Personal Income

Personal income data from the U.S. Department of Commerce's Bureau of Economic Analysis includes all legal sources of income. Three main components make up personal income: 1) earnings, 2) dividends, interest, and rent, 3) transfer payments. Earnings, the largest component, is the sum of wages and salaries, other labor income (like contract work or tips) and proprietors' income. Noncash sources of goods and services, which are important in many Alaska rural areas, are not included in personal income data. Alaska's total real and nominal personal income for 1975-1995 are presented in Figure II.7.

FIGURE II.7

ALASKA'S POPULATION AND PERSONAL INCOME, 1975-1995, IN NOMINAL AND REAL 1995 DOLLARS





Nominal and real total personal income, per capita personal income, earnings, dividends, interest, rent and transfer payments are presented in Appendix C. Alaska's per capita income figures for 1975-1995 are presented in Figure II.8.

1975-1980: Personal income for Alaska residents totaled \$3.8 billion in 1975. Pipeline construction pushed the total up 20 percent in a single year, to \$4.5 billion in 1976. However, rapid population growth at the same time meant that per capita personal income grew at a much slower rate, only 2.4 percent between 1975-1976.

During 1976, the peak of the pipeline construction, per capita income in Alaska was 74 percent above the national average.¹⁸

Nominal growth in personal income continued through 1980, reaching \$5.6 billion that year. In inflation adjusted dollars, however, total personal income peaked in 1976 and declined each year until 1979. In 1995 dollars, total personal income in 1979 was 11 percent below the 1976 level.

1980-85: Personal income growth accelerated in the early 1980s. In fact, between 1980 and 1985, personal income in Alaska almost doubled, jumping from \$5.6 billion to \$10.1 billion. During the five-year period, personal income grew at an annual rate of 12 percent.

For the same years, nominal per capita personal income had an average annual growth rate of 6.5 percent. Nominal per capita personal income grew from \$13,875 in 1980 to \$18,946 in 1985, an increase of 37 percent. In inflation adjusted dollars, total personal income in Alaska increased by 41 percent between 1980 and 1985 (an average annual growth rate of 7 percent). Real per capita personal income grew at a slower average annual growth rate of 1.4 percent.

"ADOL, Alaska Economic Trends July 1991 p. 9

FIGURE II.8

Year			Per Capita Income Real \$	Real % Change		
1975	10,133	13.5	25,700	2.4		
1976	11,500	1.8	26,324	(4.8)		
1977	11,705	0.6	25,066	(5.1)		
1978	11,777	5.3	23,799	(3.9)		
1979	12,405	11.9	22,863	1.2		
1980	13,875	12.0	23,131	2.8		
1981	15,543	11.4	23,786	3.3		
1982	17,309	3.9	24,583	1.9		
1983	17,989	0.6	25,052	(3.1)		
1984	18,103	4.7	24,268	2.0		
1985	18,946	(2.3)	24,764	(5.4)		
1986	18,513	(2.5)	23,434	(2.6)		
1987	18,052	2.3	22,829	1.8		
1988	18,462	8.2	23,240	7.0		
1989	19,982	5.6	24,877	1.8		
1990	21,097	2.1	25,316	(3.8)		
19 91	21,540	2.7	24,346	(1.1)		
1992	22,131	3.1	24,075	(0.2)		
1993	22,819	3.1	24,018	0.3		
1994	23,521	2.9	24,087	0.5		
1995	24,214		24,214			

ALASKA'S PER CAPITA INCOME, 1975-1995 IN REAL 1995 AND NOMINAL DOLLARS

Source: USDOC, Bureau of Economic Analysis

Personal income data shows that wage and salary earnings accounted for 94 percent of total personal income in 1980. By 1985 that proportion had fallen to 88 percent. During this period dividends, interest and rent, and transfer payments grew faster than earnings. The large increase in transfer payments in 1982 (up a whopping 50 percent over 1981) was primarily a result of the first annual Permanent Fund dividend payment to Alaskans.

1985-90: The recession brought with it a 3 percent decline in nominal personal income (a loss of about \$300 million). Nominal per capita income showed a larger decline, falling a total of 4.7 percent between 1985 and 1987. This decline totaled about \$900 per person.

In 1988, a boost in manufacturing, oil and gas (mining), services, federal and state government earnings income, combined with an 8 percent increase in transfer payments, produced a moderate gain of 2 percent in Alaska's total personal income over 1987. Income earned from the Exxon Valdez oil spill in 1989, helped solidify a strong economic recovery, bringing back Alaska's personal income to 1985 levels.

1990-95: Over the 1990-1995 period, the nominal average annual rate of growth in personal income slowed to 5 percent. In real terms, the average annual growth rate was less than inspiring at 1 percent. The impact of the oil spill continued to contribute to an improved income level in Alaska in 1990 and 1991.

Real per capita income declined during the 1990 to

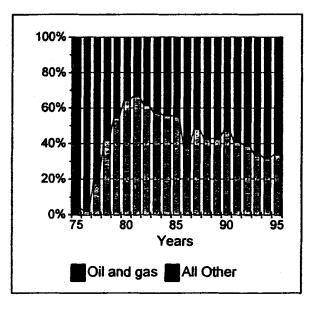
1995 period, slipping from \$25,316 in 1990 to \$24,214 in 1995, a 4 percent decline. Over the 20-year period considered in this study (1975 to 1995) real per capita income in Alaska declined by 6 percent.

4. Gross State Product (GSP)

GSP is the total value added in the production of all the goods and services produced in Alaska. It does not account for a subsistence economy. The University of Alaska Anchorage's Institute for Social and Economic Research (ISER) has generated historical GSP estimates in nominal and real 1996 dollars. Detailed Alaska GSP data is included in Appendix D.¹⁹

Because Alaska's GSP is dominated by petroleum production and oil prices, GSP is not a good indicator of the overall health of the economy. Depending largely on oil prices, the oil industry can account for 40 percent or more of GSP, yet the oil industry directly accounts for only three or four percent of employment in the state. Gyrations in oil prices can cause significant shifts in GSP, with relatively little short-run impact on the state's economy. Figure II.9 demonstrates the relationship between total GSP and the oil industry in Alaska.

FIGURE II.9 OIL INDUSTRY CONTRIBUTION TO ALASKA GSP 1975-1995



Source: ISER, Alaska Gross State Product: 1963 to 1996

1975-1980: In 1975, oil accounted for only 4 percent of Alaska's GSP (this output was generated by the oil industry in the Cook Inlet region). Pipeline construction pushed GSP from \$5.9 billion in 1975 to \$7.4 billion in 1976, a 26 percent jump. Start-up of North Slope oil production in 1978 pushed GSP into the stratosphere (by Alaska standards). By 1980, oil production, transportation, and processing accounted for 64 percent of Alaska's \$19.9 billion GSP.

1980-1985: Alaska GSP increased another 26 percent between 1980 and 1981, rising to \$25 billion. Nominal GSP growth was slow over the next several years, rising to \$26 billion by 1985. That year oil accounted for 55 percent of GSP.

1985-1990: Alaska's GSP dropped 31 percent in 1986 as a result of falling oil prices. Alaska was one of only five states in the nation to see a decline in GSP in 1986.

^{*}All GSP figures are taken from ISER, Alaska's Gross State Product: 1963 to 1996, May 1997

All five losers were energy-producing states .²⁰ GSP climbed back to \$25.2 billion by 1990. By then, the role of oil had declined to 48 percent of total GSP.

1990-1995: Between 1990 and 1995, nominal Alaska GSP declined from \$25.2 billion to \$23.7 billion. The oil industries contribution to GSP declined sharply, falling from \$12 billion in 1990 to \$8.1 billion in 1995. In percentage terms, oil's share of GSP dropped from 48 percent to 32 percent.

In real 1996 dollars, Alaska GSP fell at an average annual rate of 1.6 percent between 1990 and 1995.

C. Regional Trends

1. Municipality of Anchorage

Anchorage labor force data is presented in Figure II.11. Anchorage's total employment, by sector, for 1975, 1980, 1985, 1990 and 1995 is presented in Figure II.10. Figure II.12 shows the relationship between Alaska and Anchorages population over the 20-year study period.

1975-1980: In 1975, 45 percent of all full- and parttime jobs in Alaska were located in Anchorage (103,100 jobs). Approximately 86 percent of these jobs were wage and salary jobs while the self-employed represented 14 percent of total employment. The private sector accounted for 66 percent of the jobs, the public sector 34 percent (35,393 jobs, including federal, military, state and local government).

Total employment grew an average annual rate of 2 percent over the next five years, with the addition of 11,243 jobs.

^{*}ADOL, Alaska Economic Trends October 1988 p. 12

FIGURE II.10:

ANCHORAGE'S TOTAL EMPLOYMENT 1975, 1980, 1985, 1990 & 1995 BY SECTOR

	Years					
Anchorage	1975	1980	1985	1990	1995	
Total Employment	103,100	114,349	153,386	155,536	166,550	
Agricultural Services, Forestry, Fishing	640	947	2,203	2,197	2,243	
Mining	1,347	3,143	4,978	5,914	4,500	
Construction	8,223	7,611	12,084	7,877	9,106	
Manufacturing	1,779	2,466	2,933	2,854	3,057	
Transportation and Public Utilities	7,882	9,159	10,419	12,511	13,898	
Wholesale and Retail Trade	16,588	19,324	30,207	29,911	35,335	
Finance, Insurance, and Real Estate	11,207	14,432	15,754	12,449	10,926	
Services	20,041	24,396	36,600	42,069	48,369	
Federal Government, civilian	10,728	9,537	9,697	10,472	10,309	
Military	13,873	12,755	12,644	13,392	11,673	
State and Local Government	10,792					
State Government	na	4,908	7,201	7,514	8,269	
Local Government	na	7,137	8,666	8,376	8,865	

Source: USDOC, Bureau of Economic Analysis na-not available

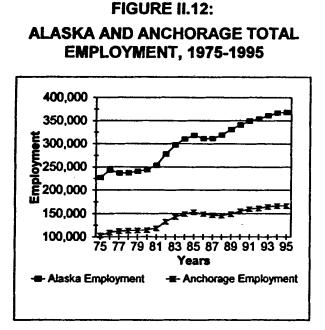
FIGURE II.11

ANCHORAGE'S LABOR FORCE EMPLOYED AND UNEMPLOYED, 1975-1995

		Annual Average						
Year	Labor Force	Employed	Unemployed	Rate (%)	Peak Month Rate (%)			
1975	65,938	62,041	3,897	5.9	7.4			
1976	68,053	63,184	4,869	7.2	9.1			
1977	77,648	72,065	5,583	7.2	8.6			
1978	82,184	75,435	6,749	8.2	9.5			
1979	82,756	76,741	6,015	7.3	8.4			
1980	83,610	77,755	5,855	7.0	8.3			
1981	89,783	83,831	5,952	6.6	7.6			
1982	98,588	91,383	7,205	7.3	8.3			
1983	109,265	101,239	8,026	7.3	9.0			
1984	114,999	106,347	8,652	7.5	8.5			
1985	118,968	110,381	8,587	7.2	8.0			
1986	121,488	111,314	10,174	8.4	9.2			
1987	116,501	106,670	9,831	8.4	9.9			
1988	114,356	105,918	8,438	7.4	8.6			
1989	114,257	108,454	5,803	5.1	6.6			
1990	122,979	116,734	6,245	5.1	5.6			
1991	122,988	114,569	8,409	6.8	7.5			
1992	127,850	118,454	9,396	7.3	8.7			
1993	133,442	125,527	7,915	5.9	7.2			
1994	135,228	127,617	7,611	5.6	6.7			
1995	133,215	126,229	6,986	5.2	6.1			

Source: Alaska Department of Labor

~



Source: USDOC, Bureau of Economic Analysis

Prior to development of Prudhoe Bay, the oil and gas industry accounted for just over 1 percent of the jobs in Anchorage, about 1,300 jobs. Between 1975 and 1980, the oil and gas sector more than doubled in size in Anchorage, reaching 2,900 total jobs, or about 3 percent of all employment in the municipality.

The construction sector grew from about 8,200 jobs in 1975 to a peak of 9,000 jobs in 1977, before dropping back to 7,800 jobs a year later. Only one other sector of the private sector economy experienced a post-pipeline construction dip in employment; the service sector (down 700 jobs, most likely in the professional services related to pipeline construction).

Pipeline construction pushed Anchorage unemployment to a low 5.9 percent in 1975. Completion of the pipeline pushed unemployment to 8.2 percent. The unemployment rate fell to 7.3 percent in 1979 and 7.0 percent in 1980 due to a combination of job growth and out-migration of unemployed workers.

Total nominal personal income for Anchorage grew 57 percent between 1975 and 1980, rising from \$1.7 billion to \$2.7 billion. (see Appendix C). Per capita nominal personal income increased 48 percent, from \$10,310 in 1975 to \$15,228 in 1980. In 1975, Anchorage accounted for 45 percent of personal income for the whole state. By 1980, Anchorage's share increased to 48 percent.

Total real personal income for Anchorage grew by a three percent between 1975 and 1980. However, real per capita income actually decreased three percent (see Appendix C).

1980-1985: This five-year period was marked by surging commercial and residential construction in Anchorage. From 1980 to 1984, residential construction contributed to more than 60 percent of permits and valuation. Over these four years, construction employment grew at an average annual growth rate of 19 percent. Growth rate peaked in 1982 with a single year jump of 36 percent, or 2,730 new jobs.

Construction industry activity in Anchorage began to slow in 1984 and construction employment declined eight percent in 1985, dropping 1,100 jobs.

Between 1980 to 1985, all sectors of the local economy experienced growth. Total employment grew in Anchorage at an average annual rate of 6 percent. There were 39,000 more jobs in Anchorage in 1985 than in 1980. The fastest growing sector was the retail trade, rising at an annual rate of 9 percent between 1980 and 1985. Anchorage's retail sector added 8,400 new jobs in just five years, including 3,000 new jobs in 1982 alone.

Rapid growth in the private sector reduced the relative importance of government. Government accounted for 30 percent of all Anchorage employment in 1980 and 25 percent of all employment in 1985.

Nominal personal income in Anchorage increased 90 percent from \$2.7 billion from \$5.1 billion between 1980 and 1985. Real personal income growth was also impressive at 48 percent over the five year period.

By 1985, just more than 50 percent of all personal income earned in the state was made in Anchorage.

The unemployment rate over the five-year period dropped to 6.6 percent in 1981 then increased slowly to 7.2 percent by 1985.

1985-1990: As dramatic as the growth in employment was in the prior five year period, so was the decline from 1985. By 1987, every employment sector, with the exception of the civilian federal government, experienced losses. All told, Anchorage lost 12,400 wage and salary jobs between 1985 and 1988, a 10 percent drop. The construction industry was the biggest loser, with employment slipping from 12,100 jobs in 1985 to 6,500 jobs in 1988. The retail sector lost 1,700 jobs between 1985 and 1987, a 7 percent drop. The service sector lost 1,200 jobs, a modest 3 percent. Employment in the finance, insurance and real estate sector actually peaked in 1986, then declined steadily until 1992. This long term decline, set off by the 1986-87 recession, resulted in the loss of 4,600 jobs and, in fact, employment in this sector has still not returned to its pre-recession peak.

Employment in mining (95 percent of which is oil and gas related) declined by just more than 300 jobs between 1986 and 1987. The majority of the jobs that were lost were among the oil field service firms, i.e., those providing drilling or geophysical services. These components of the oil and gas industry were always the most sensitive to radical oil price fluctuations such as seen in 1986. The recovery that took place in 1988/1989 could be largely attributed to increased production of North Slope crude (See Volume 1, Part 1 Report, Table I.A.1).

State government employment in Anchorage fell by 600 jobs between 1985 and 1987, a 9 percent hit. Local government employment was down 900 jobs before bottoming out in 1989 (an 11 percent drop).

Anchorage's unemployment rate fell to 7.4 percent in 1988, the lowest it had been in three years. The Anchorage economy started to rebound in 1989, with the addition of 4,500 new jobs. The service sector accounted for the lion's share of this growth. Actually, the service sector suffered only one year of employment decline during the recession. From 1986 to 1990, service sector employment in Anchorage increased by 6,700 jobs, a 19 percent overall increase. Population growth, maturation of the service sector, and growth in the tourism industry all spurred growth in this sector.

In real terms, personal income dipped to its lowest level since 1982 in 1988, but recovered very quickly in 1989 to reach pre-recession 1985 levels. Real per capita income dipped in 1987, down 9 percent from 1985. By 1990, per capita income reached its highest point in the 20 years considered in this study, at \$29,471.

1990-1995: Between 1990 and 1994, Anchorage enjoyed steady employment growth. During this period, 11,000 jobs were added. Employment dipped slightly in 1995 (falling less than one-tenth of one percent). The average annual growth rate in full- and part-time employment in Anchorage for the five-year period was 1.4 percent. This growth lagged slightly behind the Alaska average of 1.6 percent.

Continuing the trend set in the late '80s, the retail and service sectors led the employment gain. Retail employment jumped from 23,900 jobs in 1990 to 28,400 jobs in 1995, a 19 percent increase. In the service sector, employment increased from 42,100 jobs to 48,400 jobs, a 14 percent rise.

By 1995, nominal personal income for Anchorage had reached \$7.1 billion, a 26 percent increase, and nominal per capita personal income had grown to \$28,129, an increase of 15 percent over 1990 levels. In real terms, personal income increased at an average annual rate of 1 percent over the five-year period, and real per capita personal income had dropped five percent over the period.

At the end of the 20-year study period, the Anchorage economy continued to dominate the Alaska employment picture. By 1995, Anchorage accounted for 45 percent of all Alaska full- and part-time jobs and 47 percent of all Alaska wage and salary employment. Anchorage employment accounted for 39 percent of the oil and gas employment, 48 percent of the construction industry, 51 percent of the transportation and public utilities sector, 49 percent of the retail sector, 59 percent of the finance, insurance and real estate employment, 50 percent of the service sector, and 41 percent of Alaska's public sector.

2. Kenai Peninsula Borough (KPB)

Cook Inlet was an oil-producing basin before Prudhoe Bay construction began. The oil and gas industry not only provided jobs in the KPB, but also contributed to Anchorage's economy by providing gasoline and natural gas at prices that encouraged business development. The KPB's economy was (and remains) diversified, with fishing, tourism, oil and gas, petroleum manufacturing, transportation, and government. Figure II.13 shows KPB's employment by sector in five-year intervals starting in 1980. Figure II.14 presents labor force and employment rate data.

1975-1980: The BEA does not have employment data for the Kenai Peninsula Borough until 1979. Comparable statistics from ADOL do not exist pre-1977. Labor force statistics from the ADOL are available. In 1975, the KPB's labor force consisted of 8,576 people, with 7,827 people employed and 749 unemployed. During 1975-1980, the five-year average annual unemployment rate was 11.5 percent (as seen in Figure II.14). The relationship between change in population in Alaska and KPB are found in figure II.15.

1980-1985: In 1980, total full- and part-time employment in the KPB was 13,113, 5 percent of total Alaska employment. Total wage and salary employment was 9,138. Total real personal income for the KPB was \$580 million. Real per capita personal income was \$22,620.

KPB was among the fastest growing economies during this oil revenue boom years of the early 80s. The average annual growth rate in full- and part-time employment in the KPB for the five-year period was an impressive 8.5 percent, higher than the Alaska average of 5.5 percent.

In 1980, the oil and gas industry employed approximately 865 people in the KPB, roughly 12 percent of total Alaska oil and gas employment. By 1985, the industry employed approximately 950 people in the borough. The sector's employment had an average annual growth rate of 2.5 percent.

Construction was certainly the fastest growing sector of the borough economy. Construction employment jumped from 900 jobs in 1980 to nearly 2,200 jobs in 1985, an impressive average annual rate of 20 percent. Major construction projects included new ports, a prison in Seward, an Olympic-size ice arena, airport upgrades, schools, and water and sewer projects.

Other rapidly expanding sectors of the borough economy included retail (up 12 percent per year, for a total of 1,100 new jobs between 1980 and 1985) and services (up 11 percent per year, 1,400 new jobs total).

By 1985, nominal personal income for the KPB doubled, reaching \$696 million, and nominal per capita personal income had grown to \$18,418, an increase of 36 percent over 1980 levels. In real terms, KPB's personal income had grown faster than Anchorage's; 57 percent between 1980 and 1985.

Kenai Peninsula Borough	Years					
	1980	1985	1990	1995		
Total Employment	13,113	19,663	22,414	25,422		
Wage and Salary Employment	9,138	12,968	14,790	17,117		
Agriculture, Forestry, Fishing	1,471	2,926	2,494	2,083		
Mining	865	950	1,189	1,273		
Construction	897	2,156	1,318	1,562		
Manufacturing	1,892	1,588	2,182	2,184		
Transportation and Public Utilities	821	973	1,340	1,492		
Wholesale and Retail Trade	1,717	2,996	3,549	4,869		
Finance, Insurance, and Real estate	1,123	1,156	1,053	952		
Services	2,104	3,512	5,293	6,396		
Federal Government, civilian	177	205	288	369		
Military	224	383	483	472		
State Government	527	834	1,080	1,065		
Local Government	1,162	1,820	2,016	2,604		

FIGURE II.13:

KPB'S TOTAL EMPLOYMENT, 1980, 1985, 1990 AND 1995, BY SECTOR

Source: USDOC, Bureau of Economic Analysis

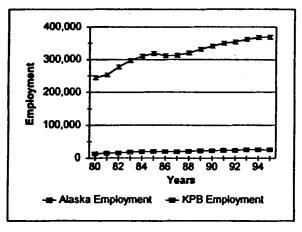
FIGURE II.14:

KPB'S LABOR FORCE, EMPLOYED AND UNEMPLOYED, 1975-1995

	Annual Average					
Year	Labor Force	Employed	Unemployed	Rate (%)	Month Rate (%)	
1975	8,576	7,827	749	8.7	13.9	
1976	10,635	9,629	1,006	9.5	12.3	
1977	9,734	8,747	987	10.1	12.5	
1978	9,585	8,111	1,474	15.4	18.8	
1979	10,017	8,642	1,375	13.7	17.6	
1980	12,736	10,913	1,823	14.3	19.0	
1981	13,079	11,351	1,728	13.2	18.3	
1982	14,150	11,985	2,165	15.3	19.8	
1983	15,604	13,225	2,379	15.2	22.2	
1984	16,393	14,116	2,277	13.9	19.3	
1985	16,543	14,261	2,282	13.8	16.7	
1986	17,825	14,780	3,045	17.1	18.9	
1987	16,968	14,123	2,845	16.8	21.4	
1988	17,222	14,816	2,406	14.0	19.2	
1989	19,191	17,411	1,780	9.3	16.1	
1990	18,903	16,691	2,212	11.7	15.4	
1991	19,703	17,014	2,689	13.6	19.0	
1992	20,281	17,143	3,138	15.5	22.5	
1993	20,725	18,045	2,680	12.9	16.9	
1994	21,350	18,642	2,708	12.7	17.3	
1995	21,524	18,871	2,653	12.3	17.4	

Source: Alaska Department of Labor

FIGURE II.15 ALASKA AND KPB TOTAL EMPLOYMENT, 1980-1995



Source: USDOC, Bureau of Economic Analysis

1985-1990: The recession resulted in the loss of 600 jobs in the KPB, a decline of only three percent. Of course, construction was the hardest hit, losing nearly 900 jobs between 1985 and 1988, or about 40 percent of the construction workforce. The retail trade sector suffered a modest loss of 140 jobs, a 5 percent dip from 1985 to 1986. Employment in the service sector actually increased, enjoying five consecutive years of growth between 1985 and 1990.

The borough's oil industry lost 178 jobs between 1986 and 1987, falling by 17 percent. A number of oil industry service companies were based out of Kenai and this segment of the state's oil industry was particularly hard hit when the oil industry contracted after the fall in oil prices. Many of the oil companies tightened their budgets and tried to retain their employees by using them to do the servicing work that previously had been done by independent contractors.

The borough's already high unemployment rate climbed even higher during the recession, jumping from 13.8 percent in 1985 to 17.1 percent in 1986, the highest rate in urban Alaska.

By 1988, the Peninsula's oil industry rebounded from its low of 866 jobs in 1987. An increase in exploration activity on the Peninsula was responsible for this recovery. Employment in the refining/manufacturing side of the oil and gas industry remained relatively stable from 1987 to 1989. Also, oil spill cleanup activity contributed to the recovery.

The average annual growth rate in full- and part-time employment in the KPB for the 1985 to 1990 period was 3.3 percent. This rate of growth was higher than the Alaska average of 1.4 percent.

By 1990, nominal personal income for the KPB reached \$862 million, a 24 percent increase, and nominal per capita personal income had grown to \$21,110, an increase of 15 percent over 1985 levels. Real per capita income increased 4.5 percent between 1985 and 1990.

1990-1995: The average annual growth rate in fulland part-time employment in the KPB for this fiveyear period (1990-1995) was 2.6 percent, higher than the Alaska average of 1.6 percent. From 1990-1995, an average net gain of about 600 new jobs was created each year in the KPB.

By 1995, nominal personal income for the KPB reached \$1.1 billion, a 23 percent increase, and nominal per capita personal income had grown to \$22,990, an increase of 9 percent over 1990 levels. In real terms, personal income trended down, declining at an average annual rate of -1.8 percent.

The early 1990s saw an overall decline in unemployment dropping to a five-year annual average of 13.1 percent. The average annual unemployment rate for the 20-year study period was 13.3 percent.

3. Northwest Arctic Borough

The NWAB is the second largest borough geographically in the state, yet the population is less than 7,000 people. As discussed in the Volume 1 report, the state made considerable investments in education and utilities in rural areas. It also built homes, airstrips and other infrastructure. However, despite this investment, the Northwest Arctic Borough's villages of Noorvik and Kiana experienced minimal increases in self-sustaining economic growth. Many of the region's residents practice a subsistence lifestyle.

Kotzebue was by far the largest community, with nearly half the borough population. As the economic center of the borough, Kotzebue had the most developed private sector and cash economy, with commercial fishing and processing operations federal, state and local government, school district, NANA Regional Corporation, and health service jobs. Kotzebue also is the transportation center for air, ocean and river transport. The villages of Kiana and Noorvik are much smaller and have economies based primarily upon subsistence activities. There are few private sector jobs in either Kiana or Noorvik. Some residents found summer work at the Red Dog Mine, in Kotzebue Sound commercial fisheries, or as firefighters for the Bureau of Land Management/Alaska Department of Natural Resources. Construction projects offered another, yet limited, source of seasonal work. Opportunities to earn income with a wage and salary job were limited. Figure II.16 shows NWAB's employment by sector in five-year increments starting in 1975. NWAB labor force and employment rates are found in Figure II.17.

FIGURE II.16

NWAB'S TOTAL EMPLOYMENT 1975, 1980, 1985, 1990 AND 1995, BY SECTOR

Northwest Arctic Borough	1975	1980	1985	1990	1995
Total full- and part-time employment	1,450	1,609	2,023	2,560	2,873
Wage and salary employment	1,389	1,511	1,851	2,299	2,604
Agriculture, Forestry and Fishing	(L)	38	(D)	(D)	81
Mining	(D)	(D)	(D)	(D)	(D)
Construction	22	92	22	46	(D)
Manufacturing	11	(L)	0	(L)	(L)
Transportation and Public Utilities	173	134	130	221	263
Wholesale and Retail Trade	124	157	221	198	309
Wholesale trade	(L)	(L)	(L)	(L)	(L)
Retail trade	124	157	221	198	309
Finance, insurance, and real estate	6 6	31	94	115	97
Services	(D)	(D)	316	552	(D)
Federal Government, civilian	396	216	134	79	62
Military	165	63	40	59	52
State and Local Government	323	639	945	900	746
State Government	na	59	92	83	63
Local Government	na	580	853	817	683

Source: USDOC, Bureau of Economic Analysis

(D)-not shown to avoid disclosure of confidential information.

(L)-less than 10 employed

na-not available

1975-1980: The public sector dominated the job market in the NWAB. In 1975, the public sector employed 884 people, or 61 percent of total full- and part-time employment. The federal government employed 386 civilians, the military employed 165 people, and the state and local government employed 323 people, 22 percent of total borough employment. Government accounted for 61 percent of all employment in the borough. Using available BEA statistics, the transportation industry ranked as the second largest employer in the NWAB. In 1975, 12 percent of the jobs were in the transportation industry. The retail trade ranked third with 9 percent of the employed. The unemployment rate was only 9.5 percent.

Nominal personal income for the NWAB for 1975 was \$27 million. On a per capita basis, this meant each person had an average annual income of \$5,536. Real personal income declined 3 percent from 1975 to 1980.

FIGURE II.17

NWAB'S LABOR FORCE, EMPLOYED AND UNEMPLOYED, 1975-1995

Year		Peak Month			
	Labor Force	Employed	Unemployed	Rate (%)	Rate (%)
1975	1,984,000	1,796,000	188,000	9.5	13.4
1976	2,096,000	1,848,000	248,000	11:8	13.7
1977	1,999,000	1,788,000	211,000	10.6	13.0
1978	2,516,000	2,190,000	326,000	13.0	14.7
1979	2,417,000	2,147,000	270,000	11.2	13.3
1980	1,918,000	1,599,000	319,000	16.6	21.2
1981	2,107,000	1,830,000	277,000	13.1	19.9
1982	2,346,000	2,071,000	275,000	11.7	14.1
1983	2,610,000	2,274,000	336,000	12.9	15.3
1984	2,638,000	2,277,000	361,000	13.7	18.6
1985	2,045,000	1,769,000	276,000	13.5	19.4
1986	2,194,000	1,856,000	338,000	15.4	19.9
1987	2,193,000	1,853,000	340,000	15.5	21.1
1988	2,195,000	1,910,000	285,000	13.0	16.8
1989	2,113,000	1,902,000	211,000	10.0	11.2
1990	2,112,000	1,806,000	306,000	14.5	20.0
1991	2,175,000	1,819,000	356,000	16.4	18.5
1992	2,184,000	1,729,000	455,000	20.8	23.5
1993	2,198,000	1,828,000	370,000	16.8	19.7
1994	2,296,000	1,936,000	360,000	15.7	18.4
1995	2,205,000	1,849,000	356,000	16.1	20.2

Source: Alaska Department of Labor

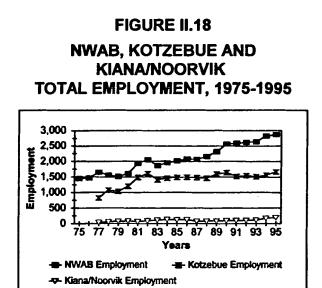
Between 1975 and 1980, only 158 new jobs (11 percent growth) were created in the NWAB. The growth largely took place in the construction (+315 percent), retail (+26.6 percent) and government (+3.9 percent) sectors. By 1980, the unemployment rate rose to a new high of 16.6 percent (as seen in Figure II.17).

As the economic center for the NWAB, Kotzebue's's economy is more diversified than the small villages of Kiana and Noorvik. Figure II.18 shows the employment trends for NWAB, Kotzebue, Kiana and Noorvik. ADOL figures, for 1980, show 1,204 wage and salary jobs in Kotzebue.²¹ Local government employment was 40 percent (see Appendix A for ADOL labor statistics for Kotzebue and Kiana/Noorvik). The next highest sector of employment was the federal government at 17 percent. When adding in state government, total public sector employment in Kotzebue was 62 percent of total employed.

Again using ADOL figures, Kiana and Noorvik together employed 78 people, of which 80 percent worked for the federal or local government. Yearround jobs were limited to the school district, the city, and the local store.

1980-1985: Between 1980 and 1985, 414 new jobs were created in the NWAB, 26 percent growth. During this period, population increased 21 percent suggesting some general improvement in economic conditions in the borough. Still, in 1985, only about half (52 percent) of the adult population of the NWAB was in the labor force.

The public sector dominated the workforce, accounting for 55 percent of all employment, or 1,119 jobs. The service sector included 316 jobs, or 16 percent of all employment. The retail sector grew by 64 jobs, or 41 percent growth, over the five year period.



Source: USDOC, Bureau of Economic Analysis Alaska Department of Labor

By 1985, nominal personal income for the NWAB rose to \$68 million, up 72 percent over the five-year period. Likewise, nominal per capita income jumped 44 percent. Over the same time period, real personal income grew 35 percent. For the five-year period, the unemployment rate averaged 12.9 percent. This clearly understates actual employment because many adults are not in the labor force and therefore are not included in unemployment statistics.

Kotzebue's 24 percent growth in full- and part-time employment paralleled growth in the borough overall. From 1980 to 1985, 69 percent of the new jobs in the borough (286 jobs), were located in Kotzebue. Growth occurred mostly in the service (90 new jobs) and local government (161 new jobs) sectors. Employment actually fell in the transportation sector and federal government.

Kiana and Noorvik also experienced growth in employment. Most of these jobs, 92 percent of all full- and part-time jobs, however, remained in local government sector. Jobs in local government doubled by 1985. Whereas, the NWAB overall and Kotzebue were becoming less reliant on public sector jobs, Kiana and Noorvik became more.

²¹The U.S. Department of Commerce BEA does not provide employment figures for Kotzebue, Kiana, or Noorvik. ADOL figures are used for Kotzebue, Kiana and Noorvik employment. Kiana and Noorvik employment numbers are combined by ADOL. ADOL did not have comparable employment figures for the years 1975 and 1976.

1985-1990: Relative to the other areas of study, the NWAB was, to a large degree, removed from the frantic growth in the early 1980s, and the subsequent recession. This is not to say, however, that there was no effect on the local economy. The local government employment remained dependent on funding through the state's programs (see discussions in Volume 2, Part 1). These assistance programs and capital expenditures slowed as state government reduced funding. In 1986, the unemployment rate reached 15.4 percent. The peak month unemployment rate was 19.9 percent. The NWAB was the first region in the state to be designated as an economically distressed zone under the new local hire law provisions enacted in 1987 because of the area's high unemployment.

Events within the region helped to expand the private sector for and lessen its dependence on the public sector. For instance, the Maniilaq Association, a Native-owned nonprofit organization, took over the Indian Health Service facility from the federal government in 1987, resulting in 25 percent growth in the service sector from 1986 (federal government employment fell 26 percent at the same time).

A key economic development event in the borough's history was construction of Red Dog Mine. The mine was developed during 1987-1989 at a total cost of \$415 million. During this period it was the second largest private employer in NWAB. The mine opened late in 1989, with 279 permanent mining jobs. In addition to private sector job opportunities for local residents, the mine provided a desperately needed tax base for the borough (as discussed in Volume 2, Part 1 Report). By 1990, public sector dominance waned to only 40 percent of total employment.

The mine's impact on personal income for the region was substantial. By 1990, total nominal personal income was \$89.8 million, a 33 percent increase over the past five years. Real personal income was up 21 percent. In one year (from 1989 to 1990), real per capita personal income jumped 11 percent.

The shifts in the NWAB employment picture are reflected in the employment picture in Kotzebue. By 1990, its reliance on the public sector to employ its residents had also dropped to 50 percent.

Local government continued to dominate employment in Noorvik and Kiana. Local government accounted for 81 percent (79 jobs) of the total employment. The only other two sectors that registered any employment were services (12 jobs or 12 percent) and retail (six jobs or 6 percent).

1990-1995: The Red Dog Mine became fully operational in 1990. Co-owned by the regional Native corporation, NANA, and Cominco Mining Co., the Red Dog provided stable, year-round mining jobs for many residents of the borough. Real personal income continued to rise, climbing another 7 percent between 1990 and 1995.

The borough's dependence on government continued to decline. In 1995, only 30 percent of all jobs were in the public sector. The largest public sector employer was the NWAB school district, with more than 400 employees. In the private sector, the largest employer was Maniilaq Association, followed by Cominco (Red Dog Mine).

The community of Kotzebue benefitted the most from the new developments in the NWAB's economy. For example, in 1993 the \$35 million Alaska Native Health Service hospital was constructed.

An oddity in the ADOL figures show that a major shift occurred in Kiana and Noorvik's private sector employment in 1994. There were 47 new positions created in the service sector. For the first time, employment in the private sector (50.2 percent) surpassed employment in the public sector (49.7 percent).

The key trend in the NWAB over the 20-year period was the shift from public sector dominance to a greater private sector role. These shifts were a result of several factors: 1) the establishment and growth of the Native regional and village corporations, 2) improvements to the social, economic and industrial infrastructure funded by the federal and state government, 3) transfer of federal and state government services to private nonprofit services, and 4) the development of the world-class Red Dog Mine.

Chapter III: Sector Analysis

A. Introduction

Chapter III focuses on employment in sectors of the economy directly or indirectly affected by oil industry activity and revenues. This includes the oil and gas industry, the construction industry, transportation, state government and local government. It also includes brief overviews of other important components of the Alaska economy, such as the federal government and military.

B. Oil and Gas Sector

Oil and gas-related jobs fall into one of three sectors, oil and gas extraction and production (i.e., firms engaged in the general operation of properties), oil and gas manufacturing (i.e., value-added activities), and oil and gas service industries (i.e., firms providing services to companies operating oil properties). However, in ADOL and BEA data, oil and gas industry-related employment is spread among the mining, construction, manufacturing, transportation and service sectors. This section addresses oil and gas extraction and production employment (classified under "mining" in BEA and ADOL statistics) as well as oil and gas-related manufacturing.

Oil industry employment in Anchorage includes primarily support staff (e.g., managers, accountants, technicians, clerical) and professional staff (e.g., geologists, engineers) for the field operations located in Cook Inlet and the North Slope. Oil and gas employment in KPB comprises production, manufacturing and service operations. There is no oil and gas industry employment in the NWAB.

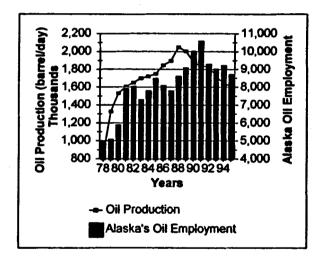
Following completion of the \$9 billion trans-Alaska oil pipeline in 1977, Alaska's oil industry grew rapidly. Employment in the industry followed production trends, rising through the 1980s then trending down through the 90s, though employment began to decline a few years in advance of production decline (See Figure 111.1).

Figure III.2 shows how the price in oil affected

Alaska's oil industry employment. Short-term price changes had little impact on oil industry employment in Alaska.

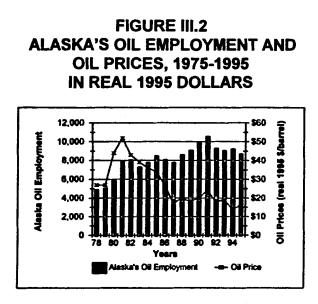
Employment in Alaska oil extraction industries grew 78 percent between 1975 and 1980, from 3,300 jobs to 5,900 jobs in 1980.²²

FIGURE III.1 ALASKA'S OIL EMPLOYMENT AND PRODUCTION, 1975-1995



Source: USDOC, Bureau of Economic Analysis Alaska Department of Revenue

²² For privacy reasons, the US Department of Commerce does not provide oil and gas extraction employment figures for 1975-1987, and 1989-1990. Estimates of Alaska oil and gas extraction employment for these years are 88.0 percent of total mining jobs. This percent was selected based on the average percent of 89.1 of oil and gas jobs to total mining jobs for the years of 1988, and 1991-1995.



Source: USDOC, Bureau of Economic Analysis Alaska Department of Revenue

Between 1980 and 1982, employment in the sector grew 37 percent to peak at 8,100 jobs in 1982.

Employment fell 9 percent in 1983 (to 7,300 jobs) but turned around in 1984, rising 7 percent (to 7,800 jobs), then peaking in 1985 (at 8,500 jobs).

Like elsewhere in the economy, oil sector jobs fell in 1986 and 1987. The industry lost approximately 450 jobs in 1986 and another 300 jobs in 1987. The number of working oil rigs dropped from 23 working rigs in 1985 to eight in 1986.

The number of active drilling rigs grew from nine in 1987 to twelve in 1988. This rise in activity occurred despite oil prices having declined by 20 percent in 1988, the result of a surplus of drilling equipment which pushed down drilling costs by about 30 percent.²³

Oil industry employment increased 11 percent in 1988 in Alaska, rising to 8,600 jobs. This represented 4 percent of the state's total wage and salary employment. Payroll for the oil and gas extraction sector was \$687.3 million, or 8 percent of total payroll in Alaska.

The Exxon Valdez oil spill and its cleanup effort pumped hundreds of millions of dollars into the Alaska economy.

There were three components of employment impact: 1) the direct *Exxon/Veco/Norcon* employment (peaking at 2,830 jobs); 2) the subcontractor-vessel employment (peak of 1,685 jobs); and, 3) the accompanying support sector employment (peak of 2,260 jobs).²⁴

By 1989, ARCO Alaska announced plans to spend \$375 million on production and exploration in 1989, an increase of 70 percent more than 1988. BP Exploration also spent \$425 million on various capital expenditures, representing a 31 percent increase more than 1988 expenditures. Oil and gas extraction employment continued to grow to 9,100 jobs (up 6 percent between 1988 and 1989). A key reason for this increase was that oil production became more labor intensive as production declined – companies at the Prudhoe Bay field increased employment for reservoir maintenance, infill drilling and other enhanced recovery operations.²⁵ By 1990, oil prices also started to show recovery and employment grew another 10 percent reaching 10,000 jobs.

For the 20-year study period, the oil and gas extraction sector jobs had reached its peak in 1991 at 10,600 jobs, representing 4 percent of Alaska total wage and salary jobs.

Alaska's oil and gas sector contracted in 1992. BP Exploration announced cuts of 425 jobs out of its total 1,600 jobs. ARCO Alaska also trimmed their workforce. Oil companies pointed to declining production at Prudhoe for the need to downsize in Alaska. Between 1991 and 1992, 1,300 jobs were lost in the oil and gas industry. These 1992 employment drops were more severe in this industry than experienced during the oil price crash of 1986. There

²³ADOL, Alaska Economic Trends, March 1989 p. 5

²⁴ADCED, Alaska Economy Performance Report, 1988-89., p. 13.
²⁵Ibid., p. 13.

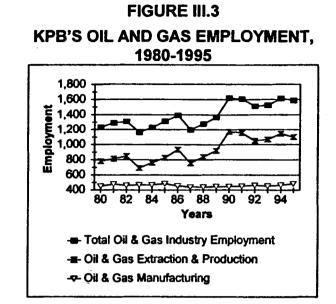
were further cuts in employment (3 percent) in 1993.

Cook Inlet Oil and Gas Industry: Prior to the discovery of Prudhoe Bay, Alaska did have an established oil industry in Cook Inlet. Oil was first discovered at Swanson River in 1957. Oil production peaked in 1970 at 82 million barrels per year.²⁶ After 1970, the amount of oil produced dropped dramatically, but stabilized after 1991.

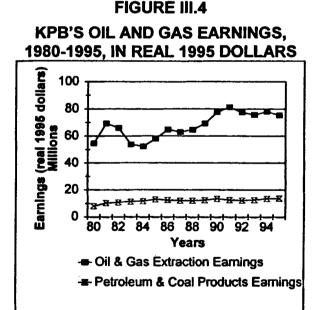
Figure III.3 shows KPB's oil and gas industry employment. Figure III.4 shows KPB's oil-related wage and salary earnings. According to ADOL, there were 783 jobs in the oil extraction and production sector in 1980. By 1985, there were 827 jobs in the extraction and production category, about 15 percent of total borough employment. During this time, Marathon Oil built a new drilling platform in the Cook Inlet which provided 60 full-time jobs for the Kenai area.

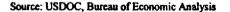
The number of jobs peaked in 1986 (935 jobs), but fell 19 percent in 1987. By 1989, most of these lost jobs had been recovered.

The period from 1990 to 1995 was marked by industrial consolidation and very slow decline in oil and gas industry employment. Unocal trimmed its workforce in 1992. About 40 oil and gas industry jobs were eliminated on the Kenai Peninsula in 1994 when Marathon acquired gas field interests from Unocal in exchange for the operation of two Cook Inlet platforms and a storage facility.



Source: Alaska Department of Labor





*Kenai Peninsula Borough Economic Development District, Inc. Oil and Gas Industry Report, p. 1 The KPB hosts most of Alaska's oil and gas manufacturing infrastructure. Tesoro-Alaska Refinery Corporation built a refinery in 1969. This refinery produces propane, motor gasoline, jet fuel, heating fuel, diesel fuel, and asphalt. Unocal Agricultural Products first built a plant in 1968, and expanded in 1977 to produce ammonia fertilizer, and in 1979 to produce urea. At that time Unocal operated the largest complex of this type on the West Coast. Phillips Petroleum Company owns the only base-load liquefied natural gas (LNG) plant in North America (built in 1969). Before closing its doors in 1991, Standard Oil produced asphalt, jet fuel and diesel fuel.

According to ADOL data in 1980, there were 450 oil manufacturing jobs in the KPB, which dropped to 437 jobs in 1988. By 1995, employment reached 482 jobs.

C. Infrastructure Sectors

1. Construction

In 1975, construction of the pipeline, had pushed construction industry employment to just over 26,000 jobs, representing 13 percent of total wage and salary employment. Construction employment continued to climb in 1976 and peaked at 31,250 jobs (15 percent of total state employment). Construction payroll of \$1 billion represented a third of total Alaska payroll.

Over the next three years, construction employment declined to its pre-pipeline level of 10,500 jobs. Payroll dropped to \$366 million before bottoming-out in 1979.

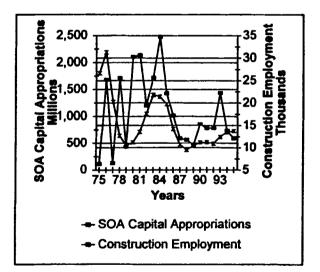
Expenditure of oil revenues by the State of Alaska, coupled with dramatic residential and commercial expansion in urban Alaska, spurred the next boom in construction in the early 1980s. During the 1980-1983 period, construction employment grew at a average rate of 25 percent per year. Employment peaked at 21,800 jobs, or 9 percent of the state's total wage and salary employment, in 1983. Nominal payroll peaked in 1983 at \$1.4 billion (the highest amount since pipeline construction and for the remaining study period),

Figure III.5 shows the relationship between Alaska's construction employment and the State of Alaska's capital appropriations. For four years the state spent more than a billion dollars a year on capital construction projects (see Volume 1 Report).

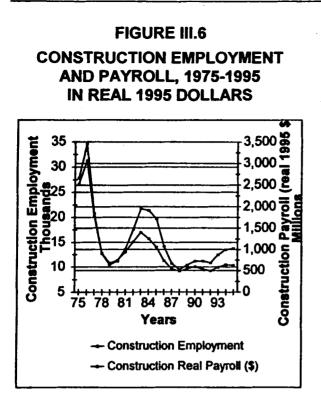
Construction employment began dropping in 1984. A decline in state spending resulting from the rapid drop in oil prices compounded the deceleration already started by commercial and residential over-development. Construction employment dropped from 21,800 jobs in 1983 to a low-point of 9,500 jobs in 1988. Nominal payroll dropped from \$1 billion in 1983 to \$385 million in 1988.

FIGURE III.5

CONSTRUCTION EMPLOYMENT AND STATE OF ALASKA CAPITAL APPROPRIATIONS, 1975-1995 IN REAL 1995 DOLLARS



Source: USDOC, Bureau of Economic Analysis

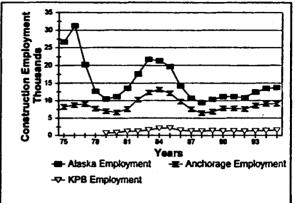


Source: USDOC, Bureau of Economic Analysis

The construction industry rebounded in the late 1980s' the result of several factors, including a healthy economy, lower interest rates, and retail expansion. Construction employment climbed from 10,400 jobs in 1989 to 13,800 jobs in 1995.

Anchorage: In 1975, 31 percent of the state's construction employment was Anchorage-based. Construction comprised 8 percent of Anchorage's total employment. During the 1970s Anchorage construction employment peaked in 1977 at 9,000 jobs. Employment declined at an annual rate of 9 percent for the next three years. In the early 1980s, as oil revenues were pumping into the Anchorage economy and consumer and investor confidence soared, the Anchorage construction industry jumped from 6,700 jobs in 1980 to 13,200 jobs in 1984.





Source: USDOC, Bureau of Economic Analysis

From 1984 to 1988 just over half of Anchorage's construction employment was lost (6,700 jobs).

The average annual employment growth rate between 1990 and 1995 was 3 percent, with total employment reaching 9,100 jobs in 1995.

KPB: Data is not available on construction employment trends in the KPB prior to 1979, though it is likely that the borough followed the same trend as other urban Alaska communities. As new schools, roads, sewer systems, and recreational facilities were built in the boom period of the 1980s, KPB's construction employment ballooned 140 percent, or an average annual growth rate of 20 percent, to 2,200 jobs by 1985. Like everywhere in Alaska, the construction sector contracted with the 1986 recession. Between 1985 and 1988, 865 construction jobs were lost. Between 1990 and 1995, KPB's construction employment grew at an average annual rate of 7 percent, climbing to 1,600 jobs in 1995.

NWAB: The construction sector in the NWAB had 22 jobs, representing 2 percent of total NWAB employment in 1975. Employment peaked in 1981 at 183 jobs, or 10 percent of all NWAB jobs. This was the highest number of jobs recorded in the NWAB's construction sector for the study period. The sector's employment and earnings fell below 1975 levels by 1987 when 19 jobs were counted. By 1988, there was a jump to 73 construction jobs, largely attributed to Red Dog Mine development. Mine construction jobs were temporary and, by 1989, construction employment dropped to 52 jobs. Employment fell to 12 jobs by 1992 and rose to 25 jobs by 1994 (no BEA figures are available for 1995). By 1994, the construction sector employed 1 percent of all NWAB employment, and representing 2 percent of total NWAB industry earnings.

Using ADOL figures, construction employment in Kotzebue represented 3 percent of total Kotzebue employed in 1980. Like in the NWAB, Kotzebue's construction employment peaked in 1981 at 59 jobs. This number dropped off significantly and by 1985, less than 1 percent of Kotzebue's employed were in the construction sector (0.5 percent, or eight jobs). By 1990s, there were 35 construction jobs and five years later, there were 41 jobs registered, making up 3 percent of total employed.

In the communities of Kiana and Noorvik, the only construction employment accounted for was one job in 1981-1982, 1992-1993 and 1995. There were two jobs reported in 1994. For the remainder of the years, there were no construction jobs reported.

2. Transportation, Communication & Utilities

Transportation, communications and utilities (TCU) is a broad industrial sector that is directly and indirectly affected by the oil industry.

Most directly related to the oil industry is the pipeline sector including maintenance and operation of the pipeline by Alyeska Pipeline Service Company. Between 1975 and 1978, pipeline employment in Alaska jumped from 76 jobs to 1,400 jobs. After a year of operation, pipeline employment dropped 22 percent to 1,090 jobs in 1979. Employment slowly declined to 900 jobs in 1986 but then climbed back to 1,400 jobs in 1992. Employment data after 1993 was not disclosed, however, Alyeska Pipeline Service Company reportedly downsized by 60 jobs in 1994.

TCU employment overall in Alaska averaged 16,600 jobs in 1975. Employed dipped to 15,600 jobs over the next two years but then began a string of seven consecutive years of growth. By 1984, TCU

employment in Alaska totaled 19,200 jobs. The recession brought four straight years of decline with employment bottoming-out at 17,600 jobs in 1988. The oil spill pushed employment in this sector up to 21,400⁻ jobs in 1989, a single year increase of 22 percent. In fact, a large share of spill clean-up employment was reported in the utilities sector (sanitary services, specifically) which saw employment jump from 1,900 jobs in 1988 to 4,500 jobs in 1989.

FIGURE III.8

ALASKA'S TRANSPORTATION, COMMUNICATIONS AND UTILITIES EMPLOYMENT, 1975-1995

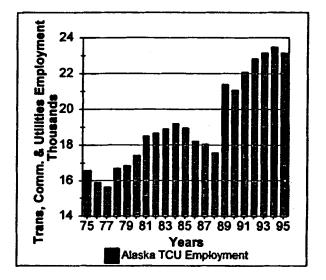
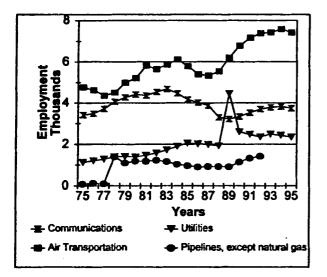




FIGURE III.9

ALASKA'S AIR TRANSPORTATION, PIPELINE, COMMUNICATION AND UTILITY EMPLOYMENT, 1975-1995



Source: USDOC, Bureau of Economic Analysis

Anchorage: TCU employment in Anchorage in 1975 averaged 7,900 jobs. Employment in this sector grew steadily, with a minor down-tick after pipeline construction, to 8,700 jobs in 1980. Growth continued in the early 80s, with employment rising to 10,400 jobs in 1985. Recession pushed employment down to 9,900 jobs in 1986, but only temporarily. The sector added 800 jobs in 1997 alone, dipped slightly in 1988, then entered a longer term growth period. Between 1988 and 1994, TCU employment in Anchorage climbed from 10,600 jobs to 14,500 jobs in 1994. TCU employment dropped in 1995, mostly the result of the demise of MarkAir which resulted in the loss of 700-800 air transportation workers in Anchorage.

The oil spill had a positive impact on the transportation sector in Anchorage. Air cargo traffic went up 60 percent in 1989, much of which was related to oil spill equipment. Additionally, Anchorage began to gear up for a boom in the air cargo handling business with Federal Express's expansion plans and its acquisition of the Flying Tigers in 1989. By the early 1990s, Anchorage International Airport topped the nation for

international transit cargo (measured by landed weight), beating out New York and Dallas.

KPB: KPB's employment in this sector was 821 jobs, (6 percent of KPB's total employment) in 1980. TCU jobs started to drop off in 1985 and continued through 1986. The Exxon Valdez oil spill benefitted the KPB's transportation, communication and utilities sector in 1989. Between 1988 and 1989, employment increased 70 percent to 1,577 jobs. In 1990, the sector had 1,340 jobs (representing 6 percent of KPB's employment, and 6 percent of total sector employment). Over the next five years, the sector's employment had an average annual growth rate of 2 percent with a net increase of 152 jobs.

NWAB: Transportation employment represented an important source of cash-paying employment in NWAB. In 1975, there were 173 sector jobs in NWAB, representing 12 percent of total NWAB employment. Almost all, if not all, of these jobs were located in Kotzebue.

The lowest number of jobs in this sector was recorded in 1986 with only 109 jobs. Thanks to the Red Dog Mine development in 1987, this sector's employment recovered to pre-1985 levels. By 1990, the TCU sector employed 221 jobs, or 9 percent of total NWAB employment. Five years later, employment had grown to 263 jobs, representing 9 percent of total NWAB employed. According to ADOL, Kotzebue had 235 jobs in the sector, making up 14 percent of Kotzebue's employed. Noorvik and Kiana only had one job reported from 1983 to 1985, and from 1992 to 1995.

D. Support Sectors

1. Trade (Wholesale and Retail)

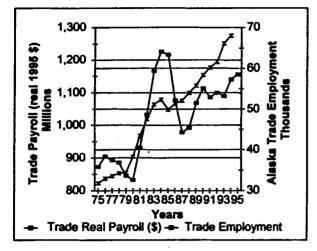
In 1975, Alaska had a relatively underdeveloped retail sector. There were 30,200 jobs in the sector in 1975, accounting for 5 percent of total state employment. By 1985, there was 52,400 jobs, or 17 percent of total state employment. By 1995, when there were 68,000 jobs in the sector. Proportionately, the sector crept up to 19 percent of total state employment.

The trade sector was not immune, however, from the effects of the 1986-1988 recession. Employment dropped 9 percent between 1985 and 1987, the loss of 3,500 jobs. However, by 1990 the sector had surpassed

1985 employment levels, reaching total employment of 39,100. Since 1990, Alaska's economy has added 6,900 jobs.

FIGURE III.10

ALASKA'S RETAIL AND WHOLESALE TRADE EMPLOYMENT AND PAYROLL, 1975-1995 IN REAL 1995 DOLLARS



Source: USDOC, Bureau of Economic Analysis

The average real wage for a retail worker has fallen significantly over time. In 1975, the average trade employee made \$28,899; in 1980 the average was \$24,237. Wages fell, \$23,232 in 1985, then 14 percent to \$19,975 in 1990 and another 15 percent to \$16,994 in 1995.

The trend in Anchorage's retail sector closely followed statewide trends. The retail sector accounted for 12,300 jobs in Anchorage in 1975, 14 percent of all wage and salary employment. By 1980, there were 15,000 jobs in the local retail sector, representing 16 percent of total employment. Retail's share increased to 18 percent in 1985 (23,400 jobs) and 21 percent in 1995 (28,400 jobs).

The 1986-87 recession brought the only measurable down-tick in retail employment, when Anchorage lost 2,389 trade sector jobs.

The same story was repeated in the Kenai Peninsula Borough. Retail employment accounted for 17 percent of total wage and salary employment in 1979 (the year data is available), 20 percent in 1985, and 25 percent in 1995. From the 1979 to 1995, retail employment in the KPB grew from 1,500 jobs to 4,300 jobs.

Recession impacts were comparatively modest in the KPB retail sector. Only 139 jobs were lost in 1986, a 5 percent hit.

The retail sector in NWAB accounted for 124 jobs in 1975, 9 percent of local employment. With an average annual growth rate of 6 percent, the retail sector reached 309 jobs by 1995, 12 percent of all jobs.

Kotzebue's retail and wholesale trade sector employment fluctuated significantly year-to-year. Kotzebue had 113 retail jobs in 1980, or 9 percent of all Kotzebue jobs. By 1990, the retail and wholesale trade sector included 126 jobs and by 1995, totaled 167 jobs, or 10 percent of all Kotzebue employment.

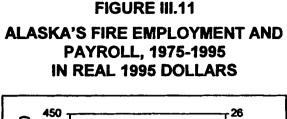
2. Finance, Insurance & Real Estate (FIRE)

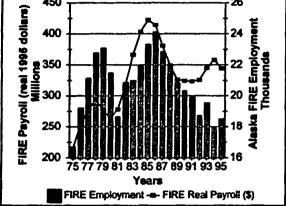
In 1975, the FIRE sectors employed 16,500 workers in Alaska, 7 percent of total employment in the state. Like other components of the support sector, FIRE employment expanded rapidly as money from the pipeline construction project started to flow into the state. Employment in banks jumped from 3,000 jobs in 1975 to 3,900 jobs in 1978. Insurance employment jumped from 750 jobs in 1975 to 1,200 jobs in 1978. Overall, by 1980, FIRE accounted for 21,500 jobs.

The financial industry was one of the primary beneficiaries of the 1980-1985 boom. Bank assets in the state more than doubled from less than \$3.3 billion in 1980 to almost \$7 billion in 1985.²⁷ Total bank deposits grew almost as rapidly as assets, from \$2 billion to \$4.2 billion.²⁸ Banking employment climbed from 3,700 jobs in 1980 to 5,800 jobs in 1985. Real estate employment was more modest, rising from 1,400 jobs to 1,900 jobs during the same period.

²⁷ADCED, Division of Banking

²⁸ADOL, Alaska Economic Trends, November 1988, p. 6





Source: USDOC, Bureau of Economic Analysis

1985 brought signs of weakness in the real estate market. For example, there was a 58 percent increase in the value of Other Real Estate Owned (OREOs) held by banks.²⁹ Soon OREOs basically translated into real estate loans gone bad, with the banks left holding the property.

1986 became a turning point for the state's financial institutions. This combination of nonperforming loans and declining real estate values brought trauma to many of the state's financial institutions. By 1986, more than half of the banks and all of the service and loan companies were losing money. Between 1985 and 1990, banking sector employment declined by 1,700 jobs, falling to 4,100 jobs total.

While the retail and service sectors had almost fully recovered from the recession by 1988 or 1989, the FIRE sector continued to struggle. However, as interest rates declined in the early 1990s, and mortgage rates made commercial and residential real estate more attractive, the financial sector's position improved. Banking employment climbed from 4,100 jobs in 1990 to 4,700 jobs in 1994.

Employment in the real estate sector also increased in

²⁹Ibid., p. 6

the early 1990s, rising from a recession-low of 1,75 jobs to 2,400 jobs by 1995. Only the insurance sector has never fully recovered from the recession. Insurance sector employment hovered between 1,900 and 2,100 jobs between 1989 and 1995, well below the pre-recession peak of 2,700 jobs.

As Alaska's financial center, most FIRE employment is based in Anchorage. In 1975, 68 percent of FIRE sector jobs were based in Anchorage. FIRE employment in Anchorage jumped from 11,200 jobs in 1975 to 15,500 jobs by 1979. Employment dipped by 2,100 jobs in 1980 and 1981 before rising to 15,700 jobs in 1985. Recession resulted in six consecutive years of employment decline, finally bottoming-out in 1992 at 11,100 jobs. After rebounding in 1993 to 11,700 jobs, FIRE employment continued to slide through 1995, when employment totaled 10,900 jobs. By 1995, the proportion of Anchorage FIRE employment to the state's FIRE employment had slipped to 59 percent.

Between 1979 and 1985, employment in the KPB's FIRE sector was steady at around 1,100 jobs. Employment in the sector peaked in 1986 at 11,200 jobs, then declined slowly and steadily to 870 jobs in 1994. In 1995, there were 950 jobs, making up 4 percent of all employment.

FIRE employment in the NWAB was generally a very small and erratic component of the borough economy. In 1975, there were 66 FIRE jobs in the borough,5 percent of total employment. Fire employment jumped to 102 jobs in 1977, then fell to 31 jobs in 1980. Within four years FIRE employment had climbed to 92 jobs. It climbed slightly throughout the recession years, peaking in 1990 at 115 jobs. NWAB FIRE employment stood at 97 jobs in 1995.

3. Services

The service sector comprises a diverse group of businesses, e.g., hotels, personal and business services, auto repair and servicing, recreation, motion pictures, health, legal, educational, social and engineering services, as well as museums and membership organizations.

With the exception of 1978, and 1986-87, the service sector increased employment every year of the 20-year study period. The average annual growth rate was 4

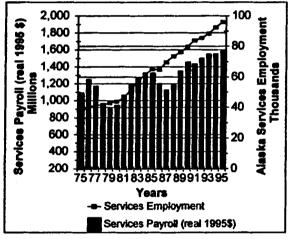
percent, and over the 20 years, the sector's employment grew from 28,900 jobs in 1975 to reach 64,600 jobs in 1995 (a 117 percent increase).

Proportionately, the service sector grew from 16 percent of total employment in 1975 to 21 percent in 1985 and reaching 26 percent in 1995. In 1975, payroll for the service sector was 12 percent of total payroll. In 1985, it was 14 percent, and by 1995, it had grown to 17 percent of total payroll.

The fastest-growing components of the service sector over the 20-year period include: 1) health services (9,300 new jobs, +210 percent), 2) social services (4,300 new jobs, +192 percent) 3) membership organizations) 3,300 new jobs, +90 percent).

FIGURE III.12

ALASKA'S SERVICES EMPLOYMENT AND PAYROLL, 1975-1995 IN REAL 1995 DOLLARS





In 1975, there were 20,000 service sector jobs located in Anchorage, 19 percent of total Anchorage employment. By 1985, service sector employment had climbed to 36,600 jobs, or 24 percent of all Anchorage jobs. Finally, by 1995, employment had reached 48,400 jobs, or 29 percent of total employment in Anchorage.

Almost 16 percent of KPB's total employment in 1980 was in the services sector (2,100 jobs). By 1995, services comprised 25 percent of all jobs in the KPB (6,400 jobs). Unlike other areas of urban Alaska, KBP's service sector actually grew during the 1986-87 period, jumping by 14 percent between 1986 and 1987 and another 11 percent in 1988. Tourism-related growth in the borough may have saved the borough from the service sector decline that hit other communities in Alaska during the recession.

Employment statistics for the service sector in the NWAB are not available prior to 1982 or post 1990, because too few companies reported employment (making the data nondisclosable). Starting in 1982, there were 253 service sector jobs in the NWAB, or 12 percent of all NWAB jobs. There was a slight contraction in the sector's employment in 1984, however, every other year, where figures are available, the sector expanded. Similar to the KPB's experience, the NWAB service sector increased through urban recession of the mid-1980s. By 1990, there were 552 service sector jobs in the borough, up 118 percent from 1982 with an annual average growth rate of 11 percent. Almost 22 percent of all NWAB jobs were in the service sector. Data is not available after 1990.

The service sector in Kotzebue grew from 128 jobs in 1977, to 177 jobs in 1982, and to 394 jobs in 1990. By 1995, there were 514 service sector jobs in Kotzebue, or 31 percent of total employment. Kiana's and Noorvik's service sectors were quite small, registering one job in 1977 and 1985. Eight jobs were created in 1989, and by 1993, there were 19 jobs. Employment in the service sector jumped in 1994 and 1995, when 63 new jobs were created. This expansion made the service sector responsible for 43 percent of Kiana's and Noorvik's total employment.

4. State Government

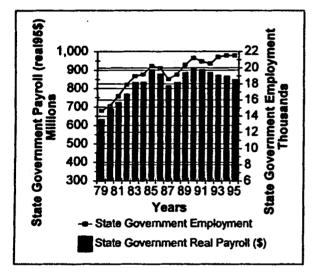
Figure III.13 graphs Alaska's state government employment and real payroll for the 1979-1995 period (BEA does not break out employment statistics for state government prior to 1979). In 1979, the State of Alaska had 14,700 jobs (including University of Alaska employees). State government employment jumped to 15,200 jobs in 1980. Between 1980 and 1985, state government employment grew at an average annual rate of 6 percent, reaching 20,200 jobs. By 1985, the state payroll represented 6 percent of employment and 10 percent of Alaska's total payroll.

Declining oil prices and state government revenues in

1986 resulted in the lay-off of 284 state workers in 1986 and another 1,357 workers in 1987. All told, the state government labor force was cut by 8 percent in 1986 and 1987.

As drastic were the cuts, it is noteworthy how quickly the job losses were recaptured. By 1989, state government employment had surpassed 1985 levels (reaching 20,400 jobs). Employment levels dipped in 1991 and 1992, but grew again in 1993 and 1994. In 1995, state government accounted for 21,500 jobs in Alaska.

FIGURE III.13 ALASKA'S STATE GOVERNMENT EMPLOYMENT AND PAYROLL 1979-1995, IN REAL 1995 DOLLARS



Source: USDOC, Bureau of Economic Analysis

In 1980, state government accounted for 4,900 jobs in Anchorage. For the next five years, Anchorage's state government employment grew 47, almost 14 percent faster than it did statewide. State employment grew 13 percent in 1981, 10 percent in 1982, and 7 percent in 1983. By 1985, there were 7,200 state government jobs in Anchorage, or 5 percent of all jobs.

Similar to the cuts realized at the statewide level, Anchorage also lost 9 percent of its state jobs in 1986 and 1987 (617 jobs lost). Recovery started in 1988 and by 1990, Anchorage reached a new high in state government employment with 7,500 jobs. In the last five years of the study period, state government employment continued to grow, increasing at an average annual rate of 2 percent. The number of

state government jobs peaked in 1994 at 8,300 jobs.

In 1980, 4 percent of the state government work force was employed in the KPB, where 5 percent of Alaska's population resided. Over the 1980-1985 period, state government employment grew at an average annual rate of 10 percent, a higher rate than the 6 percent rate for state government employment as a whole.

Along with other areas on the state, KPB also lost state government employees after the 1986 oil price bust. The jobs lost, however, were relatively minor, only 42 jobs, and by 1988, the KPB had reached an all-time high for state government jobs (914 jobs). Almost half of the growth (70 new jobs) was attributed to new positions at the Spring Creek Correctional Center in Seward. 1990 marked the peak year for state government employment in KPB for the study period with 1,080 jobs. The last five years of state government employment wavered, but by 1995, it leveled out between 1,000 and 1,100 jobs.

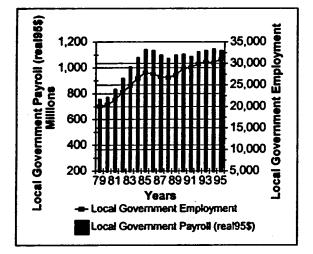
In 1980, the NWAB economy included 69 state government jobs. Thirty-six jobs were created over the next five years, at an annual growth rate of 11 percent. NWAB did not see any dramatic loss of jobs in 1986-87. In fact, only one job was lost in 1986, and two jobs were added in 1987. Also, unlike Anchorage's and KPB's experience, state government employment did not expand in the late 1980s and early 1990s. In fact, from 1988 on, there was a downward trend. By 1995, there were only 63 state government jobs, comprising 2 percent of the total employment in NWAB. Comparing BEA employment figures with ADOL, it appears that most if not all of the state government employment was located in Kotzebue. ADOL accounts for only one to two jobs in Kiana and Noorvik from 1991 to 1995.

5. Local Government

In 1979, Alaska's economy included 20,100 local government jobs. Between 1980 and 1985, local government employment grew by 36 percent, adding 7,700 jobs (totaling 27,800 jobs), an average 6 percent growth each year.

FIGURE III.14

ALASKA'S LOCAL GOVERNMENT EMPLOYMENT AND PAYROLL 1979-1995, IN REAL 1995 DOLLARS



Source: USDOC, Bureau of Economic Analysis

Local government grew mostly in response to increased education needs fed by population growth and other demographic changes, as well as higher expectations of local residents for government services (see Volume 2, Part 1 Report). The ability to expand employment to meet the service needs of a rapidly increasing population was a result of a sharp increase in state financial assistance in the form of revenue sharing, and municipal assistance, and school foundation monies (see Volume 1, Part 1 Report, Table III.A.2, Table III.B.1). Those communities without a tax base, largely in rural parts of the state, were able to provide more services to their population as a result of the additional state support.

These forms of assistance resulted in local governments becoming dependent on state disbursements for financing their operations. As an example, 18 percent of the Municipality of Anchorage's operating budget came from the state in 1977. By 1987, state support increased to 23 percent.

Because of this dependence on state revenue, declining oil prices brought hardship to local governments as well. Statewide, local government employment declined 4 percent from 1985 to 1988. Two years later, local government employment had recovered to the all-time high of 28,700 jobs. During the 1990 to 1995 time period, local government employment grew at an average annual rate of 2 percent, reaching a total of 31,000 jobs in 1995.

In Anchorage, local government employment in 1980 totaled 7,100 jobs, representing 6 percent of total Anchorage employment. By 1985, local government employment increased to 8,700 jobs. With the bust of 1986, the Municipality of Anchorage laid off city workers, closed fire stations and libraries and sold cityowned utilities. Also, with real estate values plunging, the city was forced to cut its budget by 3 percent. Local government employment fell by about 950 jobs between 1985 and 1988, an 11 percent drop.

By 1990, local government employment had nearly recovered to 1985 pre-oil crash levels, totaling 8,400 jobs. Between 1990 and 1995, employment in Anchorage's local government sector varied from 8,400 jobs (1990) to 8,900 jobs (1992) and ended the period at 8,700 jobs.

The employment experience in KPB's local government sector differed from Anchorage. While, KPB's local government also had a rapid growth rate in the late 1970s and early 1980s (climbing from 1,050 jobs in 1979 to 1,820 jobs in 1985), its reaction to a decrease in state funding differed than in Anchorage. As mentioned in the Volume 2, Part 1 Report, the KPB avoided some of the jobs losses that Anchorage felt by changing the local government workweek from five days to four days. While affecting overall efficiency, this approach prevented heavy job losses. For the 1986 to 1988 period, KPB had a net loss of only 22 local government jobs. By 1990, there were 2,000 local government jobs in the borough. Between 1990 and 1995, KPB's local government grew at an average annual rate of 5 percent and by 1995, there were 2,600 jobs in local government.

Local government jobs in rural areas were a vitally important source of cash income in the NWAB. In 1980, there were 580 jobs in NWAB local government, or 36 percent of total employment. By 1985, local government jobs had increased by 273 jobs, or 42 percent of NWAB employment. Local government employment in NWAB also suffered during the 1986-87 period, cutting 23 percent of its total local government employment (the loss of 198 jobs - 10 percent of total borough employment). Over the last five years of the study, the NWAB lost a further 16 percent of its local government employment. By 1995, local government has fallen to represent 24 percent of total employment in the NWAB.

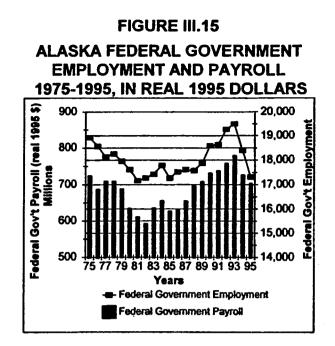
Kotzebue housed most of the local government employees for the NWAB. The peak year for local government employment was 1982, when 756 jobs were in the local government, or 47 percent of total Kotzebue employment. By 1985, employment dropped to 639, or 43 percent of total employment. While dipping in 1987 and 1988, by 1990, local government jobs had recovered to 666 jobs. The early 1990s saw further local government declines (166 jobs lost over the five years) to a total of 500 local government jobs, or 30 percent of total Kotzebue employment.

In 1980, there were 56 jobs in local government in Noorvik and Kiana (or 72 percent of total employment). These jobs grew to 112 jobs by 1985, or 91 percent of total employment. By 1987, Kiana and Noorvik lost half of its local government employment with only 65 jobs surviving the cuts. Local government has yet to return to pre-recession levels and as of 1995 totaled 94 jobs, 49 percent of all local employment.

E. Other Basic and Support Sectors

1. Federal Government (excluding the Military)

Figure III.16 shows the trends in Alaska's federal government employment (not including uniformed military personnel) and real payroll from 1975 to 1995. In 1975, the federal government represented 10 percent (18,900 jobs) of the state's total wage and salary employment. Over the next 15 years (1975-1990) federal employment declined slightly (0.1 percent). Declines in most federal agencies were offset by growth in the Postal Service.



Source: USDOC, Bureau of Economic Analysis

Much of the decline in federal government employment in Alaska occurred as a result of shifting responsibilities to state government and private nonprofit organizations. For example, the Alaska Railroad was transferred from federal to state ownership. With the transfer came a loss of 700 jobs for the federal government. Some, but not all of these jobs, were retained by the state government. Employment adjustments were also realized in the US Department of Health and Human Services when a combination of federal budget constraints and privatization of health care services (into the hands of regional Native health corporations) occurred. The U.S. Department of Interior's Bureau of Indian Affairs (BIA) gradually turned over their responsibility for rural/Native schools to the State of Alaska. In 1981, an average of 630 employees were in schools operated by the BIA. By the end of 1986, the BIA had no employees in BIA operated schools.

By 1985, the federal government accounted for 17,300 jobs in Alaska, 7 percent of Alaska's total wage and salary employment. Employment inched up to 18,580 jobs in 1990. In the 1990s, federal agencies suffered from a national agenda to address the growing budget deficit by reducing federal spending. By 1995, federal government employment had fallen to 17,300 jobs, 6 percent of total wage and salary employment in Alaska. In 1975, the federal government employed 10,700 workers in Anchorage, 10 percent of total Anchorage employment. By 1995, federal government employment had dropped to 10,300 jobs, 6 percent of Anchorage employment.

In KPB, the federal government accounted for 177 jobs, or only 1 percent of total KPB employment. By 1995, there were 369 federal jobs in the KPB.

Proportionately, federal government employment in the NWAB was vitally important in the 1970s, but declined to much less prominence by 1995. In 1975, 396 jobs, or 27 percent, of total employment were in the federal government. By 1995, only 62 jobs, or 2 percent of total employment, remained. All of the 1995 federal government positions in NWAB were located in Kotzebue. Kiana and Noorvik had eight federal government positions in 1977. However, by 1982, there was no federal government employment in these villages.

2. The Military

The economic benefits from the military's presence have been great in Alaska, providing a solid, albeit eroding, economic foundation. The military in Alaska is represented by the Air Force, Army, and Navy. The two largest military installations, Elmendorf Air Force Base (AFB) and Fort Richardson Army Base, are located in Anchorage, and the third and fourth largest, Eielson AFB and Fort Wainwright, are located in Fairbanks. In 1980, the Air Force was Alaska's largest military service, representing more than 41 percent of the military's active duty and civil service personnel. This share increased to more than 44 percent by 1986.³⁰

In 1975, there were 30,008 jobs in the military. Over the next 20 years, the average annual growth rate was -1 percent. The periods of most rapid decline were in the late 1970s, and more recently, from 1993 to 1995. Most of the recent decline occurred at Fort Richardson in Anchorage, when it downsized by 2,000 troops between 1993 and 1994. By 1995, total troop strength had reduced to 24,860 jobs, its lowest level in 30 years, with the closure of four sizable installations and downsizing of other bases. Between 1992 and 1995, military employment in Alaska dropped 19 percent. Military employment had fallen from 15 percent of the total wage and salary employment in 1975 to 9 percent of total employment in 1995.

The largest and most direct economic benefit Alaska receives from the military was through its payroll. In 1975, the military's payroll was \$690.1 million, or 8 percent of total wage and salary disbursements in Alaska. By 1995, the military payroll was \$634.7 million, or 7 percent of total payroll. The military earnings in Alaska were the same as its payroll. The military effects other sectors' employment, such as construction and services. For instance, military construction projects have an impact on the Alaska economy in a variety of ways depending upon the type of construction, but it is estimated by the military that 50 percent of its total construction budget is spent in Alaska.³¹

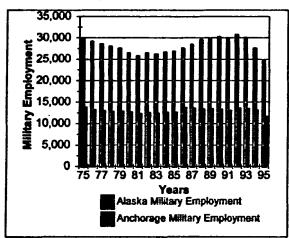
Additionally, military expenditures for operations and maintenance at their facilities have a greater impact on the local economy than construction expenditures. Not only was the budget larger, but a higher proportion of the money was distributed into the local economy. Generally, the purchase of services by the military has a greater impact on the local economy than does the purchase of goods. Services were more likely to be provided locally whereas goods were usually produced and/or purchased outside of Alaska.

In 1975, the military accounted for 14 percent of Anchorage's employment. By 1995, the military only accounted for 7 percent of the total Anchorage employment. The decline was due to cuts in the number of uniformed military in Anchorage coupled with growth in other sectors of the economy. The military dropped from the second largest employment sector in 1975 to the fifth largest in 1995. Over the 20year study period, Anchorage remained home to an average of 46 percent of the military in Alaska.

"Ibid., p. 8

³¹Ibid., p. 9





Source: USDOC, Bureau of Economic Analysis

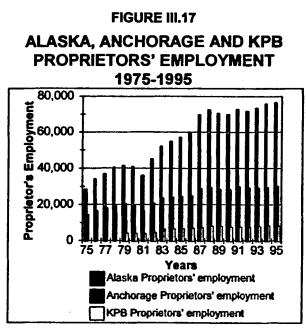
The KPB relied significantly less on the military than Anchorage. In KPB, the military averaged around 2 percent of its total full- and part-time employment. In 1979, there were 237 military jobs in the KPB. The employment peaked in 1992 at 502 jobs, but fell to 472 jobs in 1995.

In 1975, there were 165 military jobs in the NWAB, representing 11 percent of the total full- and part-time employment. The sector ranked fourth in employment, after the federal and local governments and the transportation sector. The military's employment steadily declined to an all-time low of 36 jobs in 1986, then increased and stabilized in the late 1980s. However, the NWAB experienced further declines in the 1990s. By 1995, there were only 52 military jobs in the NWAB.

3. Self-Employed

Proprietor employment (self-employed persons) in Alaska in 1975 totaled 28,418 jobs, or 13 percent of total full- and part-time employment in Alaska. Proprietor income in 1975 was \$708.3 million, representing 8 percent of total payroll. For the most part, entrepreneurship was healthy, and jobs in this sector increased each year. One significant exception was in 1981 when proprietor employment fell 12 percent from 40,959 jobs in 1980 to 36,135 jobs in 1981. The sector quickly rebounded by 1982, growing 25 percent to reach a new high of 45,185 jobs. Growth continued in the sector until 1989. Interestingly, 1987 saw a 16 percent growth rate over 1986. While most sectors in the economy were shrinking during this time, an expansion in proprietorship may be explained by those people losing their jobs, becoming their own boss instead. By 1995, proprietors totaled 76,562 jobs. This equated to 21 percent of the total full- and part-time jobs in Alaska. The proprietor income reached \$1.3 billion in 1995, or 14 percent of total payroll. A statewide average income for proprietors was \$17,007 (1995).

In 1975, proprietor employment represented 14 percent, or 14,600 jobs, of total Anchorage employment, with a total income of \$331.2 million. By 1995, this value increased to 18 percent, or 30,200 jobs, of total employment.



Source: USDOC, Bureau of Economic Analysis

There are a higher proportion of proprietors in the KPB than in Anchorage. In 1975, 30 percent, or 3,975, of the jobs were proprietor employment. The number of residents involved with the fishing industry may account for this higher proportionate percentage. By 1995, this percentage grew to 33 percent. KPB proprietors accounted for 11 percent of the state's selfemployed. Proprietor success is reflected in their income of \$131.6 million, or 26 percent of total KPB wage and salary disbursements. An average income for proprietors was \$15,844 (1995), falling below the state average.

The entrepreneur class in NWAB started small in 1975, representing only 4 percent of total employment, but it grew and by 1995, it represented 9 percent of total employment, or 269 jobs.

APPENDIX A

EMPLOYMENT AND LABOR FORCE

ALASKA – STATEWIDE ANCHORAGE KENAI PENINSULA BOROUGH NORTHWEST ARCTIC BOROUGH KOTZEBUE KIANA/NOORVIK

Appendix A: Alaska - Statewide Employment

	Append	IX A: Alas		wide CIII,	pioyment					
Years	1975	1978	1977	1978	1979	1960	1981	1962	1983	1984
Total fail- and part-time employment	227.177	242,947	236,918	237,418	240,914	244,128	253,145	277,608	297,505	310,225
Wage and selary employment by place of work. Farm wage and selary employment	198,758 205	208,752 205	198,957 205	198,880 300	198,490 300	203,167 309	217,010 205	232,703 280	245,349 282	255,331 253
Nonform wage and salary employment	198,554	208,547	199,752	198,580	199,190	202,867	218,725	232,443	245,087	255.078
Private wage and selary employment Industry Employment	120,919	131,426	122,483	118,014	116,777	122,973	135,674	147,389	157,534	164,833
Ag. confices, farentry, fishing & other 2/	1,178	1,309	548	380	432	451	535	554	568	636
Agricultural services	128	135	155	178	171	173	217	305	337	413
Forestry, fishing, and other 2/ Forestry	1,048 CD	1,231	393 Dh	212 (D)	281 (D)	278 (D)	298 (D)	249 (D)	231 36	225 56
Flahing	(a)	Ø,	Ø)	Ö	Ö	۵,	۵,	Ō	195	100
Other 2/ Mining	0 3,760	0 3.834	0 4,450	0 5,597	0 5,778	0 8,995	0 200,6	0 9,154	8 8,307	0 8,008
Metal mining	210	225	198	190	232	317	547	578	(D)	0
Coal mining CB and gas extraction	0	Ø	Ø	Ø	Ø	Ø	Ø	0	0	0
Ve ann gus annach Neometallic minerais, encept faela	ලා ගා	0) 0)	(D) (D)	(D) (D)	(C) (D)	60	(D) (D)	(D) (D)	(D) (D)	(D) (D)
Construction	28,638	31,250	20,232	12,697	10,486	11,198	13,568	17,602	21,786	21,300
General livelying contractors Heavy construction contractors	4,169 16,640	3,938 21,178	3,577 10,326	3,720 3,464	2,992 2,924	2,825 3,852	4,090 4,582	4,921 5,917	6,094 7,330	6,439 5,961
Special trade contractors	5,807	6,138	6,329	5,503	4,670	4,709	4,924	7,084	8,330	9,048
Menufacturing Durable goods	8,703 3,958	10,302 2,850	10,903 2,847	11,855 2,727	12,910 3,199	14,340	14,147 3,060	12,887 3,000	12,098	11,491
Lumber and wood products	2,216	2,064	2,210	1,177	2,100	3,531 2,574	2,247	2,130	2,710	2,003 1,762
Furniture and Adures	Ø	(D)	Ø	(0)	(C)	(0)	(0)	(0)	(0)	38
Stene, city, and glass products Primery metal industries	380 (D)	364 (C)	217 (D)	280 (P)	227 Ch	218	291 (D)	280 15	291 23	348
Fabricated metal products	171	132	129	163	163	170	229	249	174	162
Industrial mechinery and equipment Electronic and other electric equipment	108 (D)	115 (D)	85 (0)	240 (D)	405 (C)	362 (D)	#5 (0)	2	87 15	63 12
Maler vehicles and equipment	, Ö	Ø	(O)	(C)	۵,	õ	0	0 0	0	(0)
Other transportation equipment		41	36	72	82	93	101	97	90	94
instruments and related products Mecelianeous manufacturing industries	ຍ	11 78	11	(L.) 74	(L) 20	(L) 80	0 80	0 101	0 102	(0)
Ordnance 3/	04	(24)	24	00	24	P9	(74)	(N)	(1)	00
Nondurable goods Fead and Madred products	6,644 (C)	7,522 (O)	8,058 (C)	4,928 (D)	9,724	10,009 (C)	11,067 (D)	9,867 7,052	8,300	8,966
Tebecco products	0	0		0	(P) 0		0	0	6,423	5,836 Q
Textile mill products Apparel and other textile products	(C)	Ø	(0)	0	Ø	0	(O)	Ø	P	14
Paper and alled products	21 (D)	28 (0)	24	25	28 (0)	12 (0)	42 601	ຍ 0	44 (D)	45 (D)
Plaing and publishing	788	914	840	983	907	1,083	1,278	1,418	1,572	1,786
Chemicals and allied products Petroleum and coal products	(D) 70	(D) 81	(D) 113	(C)) 198	(C)) 175	(0) 225	(C)) 198	(C) 168	(D) 186	(D) 282
Rubber and miss, plastics products	73	40			30	33	45	43	56	õ
Leather and leather products Transportation and public utilities	(L) 18,592	(L) 15,008	(L) 15,631	(L.) 18,097	0 16,843	0 17,416	0	(0)	P	P
Rainsad transportation	282	270	200	248	234	235	18,512 231	18,893 113	18,009 (L)	18,291 (L)
Trucking and warehousing	3,874	3,302	2,785	2,482	2,067	2,067	2,468	2,408	2,254	2,344
Weler Iransportation Other Iransportation	1,370 6,431	1,314 6,329	1,783 5,822	1,295 7,205	1,232 7,617	1,386 7,902	1,418	1,348 8,584	1,384 8,866	1,374 9,123
Lacal and intervition passenger transit	1,158	1,132	950	840	1,077	1,007	972	1,028	981	840
Transportation by air Pipelinea, aucept natural gas	4,788 78	4,623	4,362	4,509	4,994	5,200 1,174	5,815 1,100	5,647 1,223	5,001	6,118 1,034
Transportation services	430	443	408	453	466	512	611	996	1,167 877	1,022
Communications	3,414	3,482	3,710	4,057	4,295	4,414	4,388	4,545	4,882	4,481
Electric, gas, and ascillary services Wholesale trade	1,121 5, 952	6,143	1,282 5,959	1,400 5,786	1,408 5,575	1,379 5,624	1,480 6,805	1,575 7,364	1,729 9,105	1,867 8,898
Retail tade	20,000	21,039	23,068	23,756	24,082	24,767	27,668	31,507	34,861	37,314
Building materials and garden equipment General merchandise stores	901 3,404	1,060 3,439	1,203 3,420	1,273 3,249	1,178 3,181	1,082 3,352	1,297 3,197	1,711 3,171	1,950 3,340	2,124 3,711
Food stores	2,663	3,972	3,208	3,548	3,717	3,830	4,527	5,148	5,518	5,962
Automotive designs and service stations. Appareil and accessory stores	2,838 791	2,971 906	2,818	2,591 1,061	2,501 1,005	2,629 1,128	2,877 1,214	3,150	3,579 1,508	3,831 1,548
Hame furniture and furnishings stores	578	633	668	729	733	968	834	1,040	1,300	1,500
Eating and deixing places Mincellaneous relial	6,352 2,663	6,555 3,263	7,203 3,531	7,585	8,437 3,750	8,180 3,800	0,524	11,212	12,398	13,372
Finance, insurance, and real estate	8,648	7,809	8,473	8.000	8,800	8,507	4,198 9,055	4,501 9,726	5,803 10,910	5,100 11,623
Depentory and nendepository institutions	2,972	3,460	3,771	3,910	3,772	3,001	4,008	4,506	5,128	5,547
Other feance, insurance, and real estate Security and commodity brokers	3,676	4,348 193	4,702	5,078 124	5,026 118	4,848	4,957	5,220 186	5,782 (D)	6,128 (D)
Insurance carriers	748	006	1,130	1,245	1,128	1,036	985	1,045	1,143	1,248
Insurance agents, brokers, and services. Real estate	540 1,316	006 1,458	008 1,309	740 1,618	720 1,582	795 1.425	939 1,344	1,020 1,407	1,089 1,710	1,240 1,876
Combined real estate, insurance, etc. 4/	18	18	37	51	80	80	63	56	(0)	(0)
Heiding and other investment offices Services	870 28,754	1,176 32,713	1,358 33,209	1,297 32,498	1,430	1,300	1,407	1,413	1,545	1,895
Hotels and other lodging pieces	3,202	3,331	3,347	3,240	33,291 3,457	33,987 3,464	38,500 3,877	38,882 4,573	42,130 4,801	45,142 4,929
Personal esrvices Prinsis hauseholds	862 1.759	970 1.781	1,037	1,295	1,229	1,283	1,290	1,481	1,713	2,043
Business services	7,407	8,788	1,854 8,133	1,841 5,295	1,721 4,861	1,583 5,178	1,645 6,062	1,722 7,000	1,756 7,450	1,788 8,018
Auto repair, services, and perking	779	853	942	804	853	946	1,118	1,247	1,408	1,662
Miscelleneous repair services Admusement and recression services	462 294	513 296	407 310	470 482	47 <u>2</u> 567	522 486	831 635	712 750	727	813
Molen pictures	357	380	415	390	344	290	259	250	128	1,002
Health services	4,415 868	5,167 1,085	5,408 1,170	5,744 1,338	5,954	8,081	8,584	7,001	7,755	8,679
Educational earlies	#32	827	824	1,336	1,40 <u>2</u> 904	1,407 907	1,593 972	1,743 985	1,830 910	1,820 1,623
Social services 5/	2,357	2,607	2,943	3,807	4,577	4,841	4,913	4,583	4,624	4,596
Mussuma, Iselanical, zaological gardena Memberahip organizationa	(L) 3,632	. (L) 3,788	12 3.922	23 4.136	30 4,338	25 3,905	34 3,245	38 3,300	28 3,487	34 3,337
Engineering and management services &	04	(P4)	04	04	(N)	(94)	64	04	P9	PQ
Mincelianeous services Geveniment and government exterprises	2,307 77,635	2,341 77,121	2,386 77,250	2,577 78,506	2,570 80,413	2,997 79,904	3,674 81,051	4,410 85,074	4,610 87,533	4,957
Federal, civilian	18,921	18,567	18,134	18,257	17,809	17,621	17,170	17,278	87,553 17,424	00,245 17,790
Nillery State and local	30,008 29,709	29,270 29,284	28,611 39,514	28,107 32,202	27.902 34,785	28,555 35,718	25,847	28,544	28,329	28,721
Sinte	P0	(74)	040	(94)	14,688	15,231	38,034 18,480	41,254 17,932	43,790 18,666	45,735 19,177
Local	(P4)	00	(14)	P9	20,098	20,487	21,554	23.322	24,820	28.558

Source: USDC, Bursew of Economic Analysis, May 1998

Appendix A: Alaska - Statewide Employment (Continued)

	, wp offering its						·,				
Унала	1985	1988	1987	1963	1989	1990	1991	1992	1993	1994	1995
Total full- and part-time unpicyment	318,073	311,337	311,664	319,133	330,885	341,079	349,578	353,788	361,495	367,315	368,376
Wage and salary employment by place of work	250.867	251,261	241,755	248.553	200,211	271.082	278.595	281.948	207,172	291 359	291,845
Firm wegs and solary employment	135	125	140	147	168	190	198	215	192	171	150
Nonform wage and solary employment	260,752	251,136	241,615	248,405	260,043	270,803	278,397	201,734	287,580	291,168	291,095
Private waga and salary employment	100,443	158,373	148,979	153,302	164,558	172,125	177,853	101,250	198,428	193,483	197,035
Industry Employment											
Ag. services, forestry, faking & other 2/	708	748	795	910	1,008	1,078	1,214	1,484	1,632	1,390	1,419
Agricultural services Forestry, lieking, and other 2/	428	457	450	495	485	553	615	684	786	872	913
Forestry	272	292 43	345 51	415 (D)	813 (D)	526 (D)	500	800 65	844 73	518	508
Fishing	208	249	294	6	(0)	, O	533	735	71	70 448	91 425
Other 2/		0		,							
Mining	3,000	9,201	8,870	9,804	10,346	11,393	11,783	10,582	10,140	10,364	1.161
Metal mining	367	(D)	500	732	871	1,053	1,014	1,024	857	888	849
Ceel mining	(D)	(D)	(D)	(P)	(C)	(D)	(D)	(CP)	(D)	(D)	(D)
Oil and gas extraction	(D)	(D)	(D)	8,628	(D)	(D)	10,593	9,315	8,049	8,237	9,733
Nonmotallic minerale, except fuels Construction	(D)		(0)	0)	(0)	(D)	0	(0)	(0)	(C)	0
General building contractors	19,708 5,656	14,203 3,878	10,991 3,129	9,451 2,727	10,385 2,658	11,165	11,208	10,859	12,454	13,518	13,751
Heavy construction contractors	5,272	4,335	3,018	2,875	3,626	2,787	2,944 3,478	2,840	3,379 3,186	3,544 3,423	3,791 3,201
Special trade contractors	8,781	5,982	4,540	3,840	4,101	4.845	4,784	5,150	5,098	6,551	6,678
Manufacturing	12,207	12,817	13,268	15,531	16,115	17,321	18,041	18,257	17,287	16,783	17,190
Durable goode	2,626	2,648	3,128	3,469	3,796	3,971	3,476	3,137	3,138	3,187	3,315
Lamber and wood products	1,753	1,913	2,445	2,753	2,908	3,158	2,683	2,435	2,428	2,318	2,299
Fuckture and fatures	30	(0)	(C)	(0)	(0)	(D)	(D)	(0)	P	42	20
Stone, city, and giase products	330	306	307	282	258	262	275	249	263	300	283
Primery motel Industries Fabricated motel products	(C)) 162	13 150	(D) 128	(D) 127	(D) 128	(D) 118	(0)	(D) 14	(D)	9	0
Industrial machinery and equipment		85	35	35	57	54	101 59	50	101 67	104 82	230 90
Electronic and other electric equipment	12	14	ő	õ	Ő	ő	Ő	(D)	11	18	1
Motor vahicles and equipment	0)	(0)	6	Ő	۵,	Ö,	10	(Ö)	, on	¢)	0)
Other transportation equipment	132		110	173	240	243	229	185	160	190	210
Instruments and related products	(D)	(D)	(C)	(C)	(C)	(D)	(D)	0)	(D)	0)	(C)
Miscalianeous manufacturing industries	50	73	55	58	52	52	47	38	- 44	70	77
Orditance 3/	P4	P4	P4	P9	(P4)	(P4)	(04)	(24)	P9	P9	P9
Nondurable goode	9,661	10,186	10,140	12,062	12,319	13,350	14,565	15,129	14,140	13,598	13,874
Feed and kindred products Tebacce products	0,444	6,690	8,500	8,709	8,906	9,872	10,914	11,724	11,034	10,717	10,968
Tealle mil products	å	å	16	18	ø						
Apparel and other twills products	53	44	49		48	(D) 47	(D) 45	(D) 46	(D) 55	(D) 53	(D) 45
Paper and allos products	Ö	#33	õ	ø	964	500	913	912	775	õ	õ
Printing and publishing	1,892	1,787	1,623	1,716	1,707	1,817	1.948	1,682	1,538	1,550	1,598
Chemicals and alled products	(D)	(D)	(0)	(0)	(0)	(0)	(D)	(D)	(D)	(0)	(C)
Pairoloum and coal products	232	250	200	278	301	305	314	323	332	324	338
Rubher and mise, pinelics products	0	45	50	48	52		53	43	42	50	37
Loother and leather products	P				(0)	(C)	(D)	17	(C)	(C)	(C)
Transportation and public utilities Reinsed transportation	18,953 (L)	18,215	18,058	17,573	21,390	21,696	22,078	22,824	23,144	23,485	23,152
Trucking and warehousing	2,316	2.331	2,466	2,232	2,443	2,728	2,922	0 3,078		-	_
Water transportation	1,401	1,211	1,118	1,143	1,416	1,305	1,485	1,678	(D) 1,130	(D) 1,852	(D) 1.962
Other transportation	8,010	8,634	8,621	8,994	8,842	11,002	11.670	12.013		Ξ Ω	
Local and interurban passanger transit	1,124	1,242	1,268	1,407	1,517	1,847	1,623	1,852	1,712	1,708	1,817
Transportation by air	5,791	5,390	5,323	5,535	8,181	6,762	7,160	7,377	7,423	7,583	7,408
Pipalines, except natural gas	957	900	914	913	912	1,134	1,314	1,415	(P)	(0)	(0)
Transportation services	1,138	1,104	1,098	1,129	1,229	1,430	1,573	1,596	1,557	1,833	1,553
Communications Electric, gan, and sankary services	4,1 60 2,059	4,022 2,017	3,898 1,983	3,295 1,919	3,217	3,330	3,523 2,478	3,701	3,764	3,815	3,737
Wholesale trade	8,005	8,242	7,536	7.533	4,495 7,595	7,783	2,4/8 7,905	2,354 7,968	2,472 8,077	2,425	2,345
Ratal trade	36,502	36.842	34,900	35,708	37,571	36,107	40,347	41,451	42,501	46.851	8,764
Building materials and garden equipment	1,923	1,511	1,182	1,100	1,287	1,378	1,411	1,485	1,814	1,747	1,794
General merchandise stores	3,960	3,801	3,546	3,676	3,973	4,346	4,635	5,201	5,777	7.561	7,921
Feodiatorea	6,255	6,050	6,087	8,374	6,645	6,762	7,203	7,386	7,333	7.308	7,430
Automotive dealers and service stations	3,945	3,667	3,471	3,540	3,952	4,305	4,335	4,262	4,385	4,718	4,961
Apparel and accessory stores	1,808	1,478	1,523	1,538	1,587	1,710	1,785	1,791	1,629	1,538	1,482
Heate familiare and familakings stores Ealing and drinking places	1,470 13,952	1,285 13,996	1,915	\$79	1,048	1,181	1,238	1,247	1,206	1,463	1,540
Miscellaneous retail	5,390	5,345	12,919 5,273	13,000 5,373	13,475 5,804	13,632	13,781	14,085	14,451	15,156	15,574
Plance, insurance, and real estate	12,454	12,147	3,2/3 11,078	10,422	10,007	5,784 0,964	5,981 10,338	0,104 10,385	8,196 10.878	6,252 11,851	6,356 11,333
Depository and appealory institutions	5,754	(0)	5,093	4,535	4,324	4,072	4,127	4,138	4,357	4,724	4,467
Other finance, insurance, and real estate	6,700	0	5,985	5,887	5,883	5,892	0,211	0,246	0,521	6,927	6,546
Security and commodity brokers	(D)	(C)	9	262	260	248	263	249	279	280	272
ineutance carriers	1,284	1,224	1,031	931	947	929	828	808	941	943	941
insurance agents, brokers, and services Real estate	1,444 1,902	1,430 1,779	1,201 1,660	1,207 1,834	1,082 1,750	1,000	1,952	1,042	1,043	1,005	1,500
Combined real estate, insurance, etc. 4/	(0)	(0)	(0)	04	01,/50	1,818 0%	2,038	1,979 04	2,172	2,327	2,352
Holding and other investment offices	1,796	1,727	1,746	1,833	1,644	1,030	1,030	2,068	(M) 2.095	(PČ) 2,281	2212
Services	47,277	45,917	44,664	46,569	48,980	53,247	54,931	57,440	86,213	62,952	04,571
Hotels and other lodging places	4,506	4,960	4,923	5,034	5,333	5,746	5,494	5.620	5.740	6,185	6,190
Personal services	2,153	2,029	1,968	1,979	1,925	1,963	2,000	2,004	2,001	2,077	2,124
Privele households	1,824	1,857	1,871	1,848	1,830	1,750	1,761	1,859	1,958	1,764	1,758
Business services	8,485	7,738	7,221	5,068	0,042	6,619	9,967	6,909	7,442	7,556	7,796
Auto repair, services, and parting Miscellaneous receir services	1,792 803	1,681 901 -	1,560 798	1,751	1,881 795	2,220 753	1,878 702	1,963	2,000	2,203	2,404
Amusement and recreation services	1.297	1,535	1,536	1,795	1,883	/53 1,618	2,362	711 2.520	742 2.996	792	871
Alation pictures	282	315	333	717	909	1,010	943	1,003	2,976	3,114	3,429
Health services	8,135	8,430	8,419	9,890	10,457	10,938	11,568	12,162	12,766	13,353	13,000
Legal services	2,074	2,162	2,204	2,209	2,221	2,290	2,284	2,275	2,244	2,003	1,841
Educational services	1,145	1,160	1,231	1,285	1,386	1,442	1,495	1,840	1,926	1,832	1,814
Social services 5/	5,008	5,060	5,172	5,298	5,874	5,951	5,967	8,254	6,421	0,353	0,722
Massums, belanical, zaological gardens Membership organizations	33 3,252	33 3.152	28 3,348	78 3,779	63 4,153	70 4,357	76 4,728	85 5,239			85
Engineering and monogement services 6/	3_222 P4	J,152 (M)	3,346	5,042	4,153 5,312	4,35/ 6,181	4,728	5,239 0,833	5,738	6,542	0,896 7 738
Macellaneous senices	4,807	3,964	3,074		127	137	153	153	7,118	7,008	7,738 210
Government and government enterprises	\$2,300	92,763	81,638	\$3,104	85,485	99,758	80,544	100,484	101,254	\$7,785	84,000
Federal, civilian	17,279	17,523	17,618	17.571	17,878	18,580	19,630	19,268	18,493	18,386	17,300
Military	28,953	27,855	28,485	28,837	29,975	30,274	30,045	30,825	30,089	27,825	24,880
Sinte and Jecul State	48,098 20,247	47,585 19,983	45,532	45,968 18,158	47,632	49,914	49,999	50,301	51,672	51,892	\$2,500
Local ·	27,830	27,622	28,926	28,738	20,383 27,246	21,231 28,663	20,783 28,086	20,535 20,856	21,328 30,344	21,527	21,463 31,017
			20,020			20,003	20,000	20,000		30,155	31,017

Source: USDC, Bureau of Economic Analysis, May 1888

McDowell Group, Inc.

Appendix A: Anchorage - Employment

Years	1975	1976	1977	1978	1979	1980	1981	1982	1983	1984
Total full- and part-time employment	103,100	108,834	112,520	113,380	113,875	114,349	118,098	132,479	142,697	149,325
Wage and salary employment	88,455	92,001	94,161	93,425	93,449	94,707	101,293	111,588	119,048	125,296
Proprietors' employment	14,645	16,833	18,359	19,955	20,426	19,642	16,805	20,891	23,649	24,029
Farm proprietors' employment	0	ं 0	0	0	0	0	0	0	0	0
Nonfarm proprietors' employment 2/	14,645	16,833	18,359	19,955	20,426	19,642	16,805	20,891	23,649	24,029
Farm employment	0	· 0	0	0	0	0	0	0	0	0
Nonfarm employment	103,100	108,834	112,520	113,380	113,875	114,349	118,098	132,479	142,697	149,325
Private employment	67,707	74,395	78,666	79,576	79,409	80,012	83,499	96,783	106,088	112,122
Industry Employment										
Ag. serv., forestry, fishing, and other 3/	640	1,069	1,171	1,346	1,394	1,379	947	1, 69 6	2,243	2,250
Mining	1,347	1,476	1,406	1,973	2,17 9	2,946	3,143	4,066	4,016	4,313
Construction	8,223	8,740	9,033	7,765	7,051	6,704	7,611	10,341	12,358	13,172
Manufacturing	1,779	1,847	1,909	1,910	1,979	2,103	2,466	2,576	2,669	2,796
Transportation and public utilities	7,882	7,957	8,161	8,730	8,680	8,728	9,159	9,117	9,623	10,123
Wholesale trade	4,246	4,413	4,369	4,421	4,262	4,365	4,965	5,6 93	6,257	6,847
Retail trade	12,342	13,341	14,147	14,597	15,099	14,959	1 6,8 65	19,944	22,064	23,188
Finance, insurance, and real estate	11,207	13,072	14,376	15,445	15,471	14,432	12,153	14,130	14,451	14, 9 37
Services	20,041	22,480	24,094	23,389	23,294	24,396	26,190	29,220	32,407	34,496
Government and government enterprises	35,393	34,439	33,854	33,804	34,466	34,337	34,599	35,696	36,609	37,203
Federal, civilian	10,728	10,609	10,283	9,878	9,681	9,537	9,403	9,621	9,719	10,015
Military	13,873	13,314	13,103	12,895	12,973	12,755	12,350	12,553	12,425	12,608
State and local	10,792	10,516	10,468	11,031	11,812	12,045	12,846	13,522	14,465	14,580
State	(N)	(N)	(N)	(N)	4,644	4,908	5,544	6,098	6,526	6,552
Local	(N)	(N)	(N)	(N)	7,168	7,137	7,302	7,424	7,937	8,028

Appendix A: Anchorage - Employment (Continued)

Years	1985	1986	1987	1988	198 9	1990	1 99 1	1 99 2	199 3	1994
Total full- and part-time employment	153,386	148,898	146,608	145,936	149,214	155,536	160,007	161,150	164,659	166,707
Wage and salary employment	126,869	123,970	117,536	116,440	120,900	127,210	129,987	131,884	135,411	137,333
Proprietors' employment	24,517	24,928	29,072	29,496	28,314	28,326	30,020	29,266	29,248	29,374
Farm proprietors' employment	0	0	0	0	0	0	0	0	0	0
Nonfarm proprietors' employment 2/	24,517	24,928	29,072	29,496	28,314	28,326	30,020	29,266	29,248	29,374
Farm employment	0	0	0	0	0	0	0	0	0	0
Nonfarm employment	153,386	148,898	148,608	145,936	149,214	155,536	160,007	161,150	164,659	166,707
Private employment	115,178	109,600	107,715	107,855	110,864	115,782	120,198	119,651	122,499	125,670
Industry Employment										
Ag. serv., forestry, fishing, and other 3/	2,203	2,334	1,949	2,202	2,204	2,197	2,163	2,198	2,381	2,425
Mining	4,978	5,407	5,094	5,288	5,607	5,914	6,341	5,600	5,561	5,321
Construction	12,084	9,743	7,600	6,497	6,903	7,877	7,811	7,593	8,622	9,064
Manufacturing	2,933	2,526	2,659	2,748	2,703	2,854	3,104	2,730	2,542	2,841
Transportation and public utilities	10,419	9,852	10,741	10,572	11,425	12,511	13,508	13, 8 65	14,024	14,544
Wholesale trade	6,851	6,389	6,134	6,014	6,061	6,026	6,290	6,379	6,411	6,590
Retail trade	23,356	22,148	21,684	22,080	23,0 33	23,885	24,534	25,051	25,145	27,421
Finance, insurance, and real estate	15,754	15,843	14,771	14,006	13,043	12,449	12,207	11,112	11,657	10,590
Services	36,600	35,358	37,083	38,450	39,8 85	42,069	44,240	45,123	46,156	46,854
Government and government enterprises	38,208	39,298	38,893	38,081	38,350	39,754	39,809	41,499	42,160	41,037
Federal, civilian	9,6 97	9,836	10,163	10,084	10,000	10,472	10,505	11,056	11,608	10,927
Military	12,644	13,764	13,610	13,466	13,557	13,3 9 2	13,147	13,759	13,588	13,231
State and local	15,867	15,698	15,120	14,531	14,793	15,890	16,157	16,684	16,964	16,879
State	7,201	7,094	6,584	6,696	7,076	7,514	7,703	7,738	8,197	8,301
Local	8,666	8,604	8,536	7,835	7,717	8,376	8,454	8,946	8,767	8,578

Source: USDC, Bureau of Economic Analysis, May 1998

•

Appendix A: Ke	enai Peninsula Borou	igh – Employment
----------------	----------------------	------------------

Years	1975	1976	1977	1978	1979	1980	1981	1982	1983	1984
Total full- and part-time employment	(N)	(N)	(N)	(N)	12,845	13,113	14,131	15,202	17,649	18,942
Wage and salary employment	(N)	(N)	(N)	(N)	8,695	9,138	10,256	10,568	11,094	12,269
Proprietors' employment	(N)	(N)	(N)	(N)	4,150	3,975	3,875	4,634	6,555	6,673
Farm proprietors' employment	(N)	(N)	(N)	(N)	83	98	86	127	144	149
Nonfarm proprietors' employment 2/	(N)	(N)	(N)	(N)	4,067	3,877	3,789	4,507	6,411	6,524
Farm employment	(N)	(N)	(N)	(N)	118	133	121	162	180	180
Nonfarm employment	(N)	(N)	(N)	(N)	12,727	12,980	14,010	15,040	17,469	18,762
Private employment	(N)	(N)	(N)	(N)	10,782	10,890	11,802	12,604	14,770	15,772
Industry Employment										
Ag. serv., forestry, fishing, and other 3/	(N)	(N)	(N)	(N)	1,734	1,471	1,461	1,971	3,261	3,095
Mining	(N)	(N)	(N)	(N)	865	865	999	946	804	885
Construction	(N)	(N)	(N)	(N)	750	897	1,151	1,206	1,614	2,095
Manufacturing	(N)	(N)	(N)	(N)	1,754	1,892	2,070	1,849	1,620	1,444
Transportation and public utilities	(N)	(N)	(N)	(N)	709	821	1,038	1,152	1,183	1,190
Wholesale trade	(N)	(N)	(N)	(N)	314	279	377	322	336	408
Retail trade	(N)	(N)	(N)	(N)	1,483	1,438	1,548	1,699	1,949	2,315
Finance, insurance, and real estate	(N)	(N)	(N)	(N)	1,152	1,123	1,004	1,058	1,047	1,106
Services	(N)	(N)	(N)	(N)	2,021	2,104	2,154	2,401	2,956	3,234
Government and government enterprises	(N)	(N)	(N)	(N)	1,945	2,090	2,208	2,436	2,699	2,990
Federal, civilian	(N)	(N)	(N)	. (N)	174	177	168	167	1 8 9	207
Military	(N)	(N)	(N)	(N)	237	224	283	293	300	339
State and local	(N)	(N)	(N)	(N)	1,534	1,689	1,757	1,976	2,210	2,444
State	(N)	(N)	(N)	(N)	481	527	588	647	709	782
Local	(N)	(N)	(N)	(N)	1,053	1,162	1,169	1,329	1,501	1,662

Appendix A: Kenai Peninsula Borough – Employment (Continued)

Years	1985	1986	1987	1988	1989	1 9 90	1 991	1 99 2	199 3	1994	1995
Total full- and part-time employment	19,663	19,095	18,992	20,095	22,060	22,414	23,190	23,259	24,539	25,226	25,422
Wage and salary employment	12,968	12,215	11,642	12,063	13,999	14,790	15,427	15,645	16,543	16,8 67	17,117
Proprietors' employment	6,695	6,880	7,350	8,032	8,061	7,624	7,763	7,614	7,996	8,359	8,305
Farm proprietors' employment	148	141	130	124	119	113	106	96	94	91	91
Nonfarm proprietors' employment 2/	6,547	6,739	7,220	7,908	7,942	7,511	7,657	7,518	7,902	8,268	8,214
Farm employment	164	155	145	139	135	129	122	110	107	102	101
Nonfarm employment	19,499	18,940	18,847	19,956	21,925	22,285	23,068	23,149	24,432	25,124	25,321
Private employment	16,257	15,663	15,536	16,549	18,233	18,418	19,246	19,255	20,262	20,957	20,811
Ag. serv., forestry, fishing, and other 3/	2,926	2,980	2,351	2,609	2,708	2,494	2,411	2,619	2,771	2,354	2,083
Industry Employment											
Mining	950	1,044	866	935	1,020	1,189	1,241	1,161	1,199	1,305	1,273
Construction	2,156	1,574	1,333	1,291	1,471	1,318	1,337	1,273	1,353	1,476	1,562
Manufacturing	1,588	1,475	1,609	1,811	1,965	2,182	2,401	2,318	2,182	2,183	2,184
Transportation and public utilities	973	824	861	929	1,577	1,340	1,392	1,332	1,364	1,528	1,492
Wholesale trade	410	410	433	461	466	480	469	517	550	577	547
Retail trade	2,586	2,447	2,754	2,763	2,887	3,069	3,346	3,564	3,860	4,223	4,322
Finance, insurance, and real estate	1,156	1,242	1,143	1,097	1,076	1,053	975	8 82	1,033	870	952
Services	3,512	3,667	4,186	4,653	5,063	5,293	5,674	5,589	5,950	6,441	6,396
Government and government enterprises	3,242	3,277	3,311	3,407	3,692	3,867	3,822	3,894	4,170	4,167	4,510
Federal, civilian	205	221	212	244	264	288	285	304	351	368	369
Military	383	393	405	434	432	483	496	501	495	475	472
State and local	2,654	2,663	2,694	2,729	2,996	3,096	3,041	3,089	3,324	3,324	3,669
State	834	826	792	914	1,061	1,080	1,034	999	1,034	1,048	1,065
Local	1,820	1,837	1,902	1,815	1,935	2,016	2,007	2,090	2,290	2,278	2,604

Source: USDC, Bureau of Economic Analysis, May 1998

ł

Appendix A: Northwest Arctic Borough – Employment												
Years	1975	1976	1977	1978	1979	1980	1981	1982	1983	1984		
Total full- and part-time employment	1,450	1, 468	1,659	1,565	1,520	1,609	1,937	2,047	1,866	1,956		
Wage and salary employment	1,389	1,405	1,596	1, 495	1,415	1,511	1,848	1,953	1,780	1,823		
Proprietors' employment	61	63	63	70	105	98	89	94	86	133		
Farm proprietors' employment	0	0	0	0	0	0	0	0	0	0		
Nonfarm proprietors' employment 2/	61	63	63	70	105	98	89	94	86	133		
Fann employment	0	0	0	0	0	0	0	0	0	0		
Nonfarm employment	1,450	1,468	1,659	1,565	1,520	1,609	1,937	2,047	1,866	1,956		
Private employment	566	658	717	610	598	691	932	910	908	905		
Industry Employment												
Ag. serv., forestry, fishing, and other 3/	(L)	(L)	(L)	(L)	30	38	35	(D)	(D)	(D)		
Mining	(D)	(D)	(D)	(D)	(D)	(D)	(D)	(D)	(D)	(D)		
Construction	22	34	67	71	49	92	183	75	44	25		
Manufacturing	11	(L)	15	(L)	(L)	(L)	0	0	0	0		
Transportation and public utilities	173	156	165	130	135	134	164	205	204	192		
Wholesale trade	(L)	(L)	(L)	(L)	0	(L)	(L)	(L)	(L)	(L)		
Retail trade	124	126	161	156	154	157	202	253	231	208		
Finance, insurance, and real estate	66	96	102	59	36	31	57	48	54	92		
Services	(D)	(D)	(D)	(D)	(D)	(D)	(D)	253	307	292		
Government and government enterprises	884	810	942	955	922	918	1,005	1,137	958	1,051		
Federal, civilian	396	286	278	284	249	216	204	138	109	120		
Military	165	138	136	118	72	63	52	54	53	36		
State and local	323	386	528	553	601	639	749	945	796	895		
State	(N)	(N)	(N)	(N)	48	59	51	59	82	88		
Local	(N)	(N)	(N)	(N)	553	580	698	886	714	807		

Appendix A: Northwest Arctic Borough – Employment (Continued)

Years	1985	198 6	1987	1988	1989	1990	1991	1 9 92	1993	1994	1995
Total full- and part-time employment	2,023	2,075	2,068	2,155	2,317	2,560	2,594	2,623	2,641	2,828	2,873
Wage and salary employment	1,851	1,856	1,783	1,850	2,026	2,299	2,304	2,344	2,374	2,551	2,604
Proprietors' employment	172	219	285	305	291	261	290	279	267	277	269
Farm proprietors' employment	0	0	0	0	0	0	0	0	0	0	0
Nonfarm proprietors' employment 2/	172	219	285	305	291	261	290	279	267	277	269
Farm employment	0	0	0	0	0	0	0	0	0	0	0
Nonfarm employment	2,023	2,075	2,068	2,155	2,317	2,560	2,594	2,623	2,641	2,828	2,873
Private employment	904	978	1, 165	1,226	1,312	1,522	1,616	1,659	1,745	1,904	2,013
Industry Employment											
Ag. serv., forestry, fishing, and other 3/	(D)	121	(D)	(D)	(D)	(D)	114	108	86	91	81
Mining	(D)	27	(D)	(D)	(D)	(D)	(D)	(D)	(D)	(D)	(D)
Construction	22	23	19	73	52	46	30	12	13	25	(D)
Manufacturing	0	0	11	11	13	(L)	(D)	(D)	(L)	(L)	(L)
Transportation and public utilities	130	109	173	172	185	221	230	230	251	260	263
Wholesale trade	(L)	0	(L)	(L)	(L)	(L)	(L)	(L)	(L)	(L)	(L)
Retail trade	221	266	264	225	237	198	199	221	296	277	309
Finance, insurance, and real estate	94	80	99	102	104	115	91	71	73	105	97
Services	316	352	440	460	517	552	(D)	(D)	(D)	(D)	(D)
Government and government enterprises	1,119	1,097	903	929	1,005	1,038	978	964	896	924	860
Federal, civilian	134	148	109	99	87	79	76	77	74	66	62
Military	40	45	46	51	51	59	60	58	55	53	52
State and local	945	904	748	779	8 67	900	842	829	767	805	746
State	92	91	93	86	84	83	74	76	76	73	63
Local	853	813	655	693	783	817	768	753	691	732	683

Source: USDC, Bureau of Economic Analysis, May 1998

Footnotes for Appendix A: Alaska – statewide, Anchorage, KPB, and NWAB Employment

Total Full- and Part-time Employment by Major Industry

- 1/ 1969-74 based on 1967 Standard Industrial Classification (SIC). 1975-87 based on 1972 SIC. 1988-96 based on 1987 SIC.
- 2/ Excludes limited partners.
- 3/ "Other" consists of the number of jobs held by U.S. residents employed by international organizations and foreign embassies and consulates in the United States.
- E Estimate shown constitutes the major portion of the true estimate.
- (D) Not shown to avoid disclosure of confidential information. Estimates are included in totals.
- (L) Less than 10 jobs. Estimates are included in totals.
- (N) Data not available for this year.

Appendix A: Kotzebue – Employment													
Years	1977	1978	1979	1980	1981	1982	1983	1984	1 98 5				
Total Employment	822	1,082	1,045	1,204	1,489	1,609	1,412	1,462	1,490				
Agriculture, Forestry & Fishing	0	. 0	0	0	0	10	11	10	7				
Mining	0	0	0	0	0	0	0	1	1				
Construction	5	9	11	36	59	30	31	13	8				
Manufacturing	14	5	4	1	0	0	0	0	0				
Transportation, Communication & Utiliti	158	122	127	125	151	196	194	182	119				
Wholesale Trade	0	0	0	0	0	0	0	0	0				
Retail Trade	119	118	108	113	155	205	189	161	169				
Finance, Insurance & Real Estate	72	33	13	15	40	35	42	71	78				
Services	128	121	117	151	188	177	216	224	241				
Miscellaneous and Uncoded	3	1	0	15	13	1	0	3	5				
Federal Government	261	270	235	210	202	139	110	122	130				
State Government	12	43	49	60	52	60	82	88	93				
Local Government	50	360	381	478	629	756	537	587	639				

Appendix A: Kotzebue – Employment (Continued)

Years	1985	1987	1988	1989	1990	1 9 91	1992	1 9 93	1994	1 9 95
Total Employment	1,500	1,488	1,466	1,598	1,644	1,525	1,543	1,516	1,571	1, 6 68
Agriculture, Forestry & Fishing	6	0	0	0	0	0	0	0	0	0
Mining	1	1	0	0	0	0	0	0	0	0
Construction	10	3	16	6	35	16	10	10	21	41
Manufacturing	0	0	0	0	0	2	2	0	0	0
Transportation, Communication & Utiliti	99	153	153	155	159	163	176	184	193	235
Wholesale Trade	0	1	1	3	2	2	2	2	2	3
Retail Trade	211	184	150	161	124	69	77	178	143	164
Finance, Insurance & Real Estate	66	83	81	89	101	79	60	65	96	90
Services	265	319	325	371	394	427	469	419	477	514
Miscellaneous and Uncoded	7	9	0	0	0	0	0	3	0	0
Federal Government	120	110	101	88	79	78	78	74	65	62
State Government	92	93	88	86	84	75	76	73	70	59
Local Government	623	532	551	639	666	614	593	508	504	500

Source: Alaska Department of Labor

۰.

			•	-				
1977	1978	1979	1980	1981	1982	1983	1984	1985
36	58	75	78	6 6	91	113	133	123
0	0	0	0	0	0	0	0	0
0	0	0	0	0	0	0	0	0
0	0	0	0	1	1	0	0	0
0	0	0	0	0	0	0	0	0
0	0	0	0	0	0	1	1	1
0	0	0	0	0	0	0	0	0
9	7	11	10	9	6	7	7	6
0	1	1	2	3	4	2	4	3
1	1	4	4	2	2	2	2	1
0	0	0	0	0	0	0	0	0
8	7	7	6	5	2	0	0	0
0	0	0	0	0	0	0	0	0
18	42	52	56	46	76	101	119	112
	36 0 0 0 0 0 9 0 1 0 8 0	36 58 0 0 0 0 0 0 0 0 0 0 0 0 0 0 9 7 0 1 1 1 0 0 8 7 0 0	$\begin{array}{cccccccccccccccccccccccccccccccccccc$	$\begin{array}{cccccccccccccccccccccccccccccccccccc$	$\begin{array}{cccccccccccccccccccccccccccccccccccc$	$\begin{array}{c ccccccccccccccccccccccccccccccccccc$	$\begin{array}{c ccccccccccccccccccccccccccccccccccc$	$\begin{array}{c ccccccccccccccccccccccccccccccccccc$

Appendix A: Kiana/Noorvik – Employment

Appendix A: Kiana/Noorvik – Employment (Continued)

Years	1986	1987	1988	1989	1 99 0	1 9 91	1 9 92	1 9 93	1994	1995
Total Employment	128	76	77	8 6	97	99	100	110	173	191
Agriculture, Forestry & Fishing	0	0	0	0	0	0	0	0	0	0
Mining	0	0	0	0	0	0	0	0	0	0
Construction	0	0	0	0	0	0	1	1	2	1
Manufacturing	0	0	0	0	0	0	0	0	0	0
Transportation, Communication & Utiliti	0	0	0	0	0	0	1	1	1	1
Wholesale Trade	0	0	0	0	0	0	0	0	0	Ó
Retail Trade	6	6	3	4	6	7	7	7	9	12
Finance, Insurance & Real Estate	3	3	3	0	0	1	0	0	Ō	0
Services	2	2	1	9	12	11	11	19	66	82
Miscellaneous and Uncoded	0	0	0	Ó	· 0	1	0	Ō	0	0
Federal Government	0	. 0	Ō	Ō	Ō	0	Ō	Ō	ŏ	Ō
State Government	0	Ö	Ō	Ō	Ō	1	2	2	2	1
Local Government	117	65	70	73	79	78	78	80	93	94

Source: Alaska Department of Labor

. •

.

Appendix A: Alaska – Labor Force

Year	Total Labor Force	Employed	Unemployed	Unemployment Rate	Peak Month Rate
1976	164,000	151,000	14,000	8.0	11
1977	173,000	157,000	16,000	9.4	11
1978	183,000	162,000	20,000	11	14
1979	183,000	166,000	17,000	9.2	11
1980	188,000	170,000	18,000	9.7	11
1981	196,000	178,000	18,000	9.3	11
1982	211,000	190,000	21,000	9.9	12
1983	234,000	210,000	24,000	10	13
1984	247,000	222,000	25,000	10	13
1985	250,000	226,000	24,000	9.7	11
1986	257,000	229,000	28,000	11	12
1987	250,000	223,000	27,000	11	13
1988	250,000	227,000	23,000	9.3	11
1989	253,000	236,000	17,000	6.7	9
1990	270,275	251,257	19,018	7.0	8
1991	275,954	251,940	24,015	8.7	10
1992	287,728	261,155	26,574	9.2	12
1993	297,777	274,788	22,989	7.7	9.9
1994	305,089	281,417	23,672	7.8	9.7
1995	302,996	280,829	22,167	7.3	9.2

Appendix A: Anchorage SMSA - Labor Force

	Annual Average)			Peak Month
Year	Labor Force	Employed	Unemployed	Rate	Rate
1975	65,938	62,041	3,897	5.9	7.4
1976	68,053	63,184	4,869	7.2	9.1
1977	77,648	72,065	5,583	7.2	8.6
1978	82,184	75,435	6,749	8.2	9.5
1979	82,756	76,741	6,015	7.3	8.4
1980	83,610	77,755	5,855	7	8.3
1981	89,783	83,831	5,952	6.6	7.6
1982	98,588	91,383	7,205	7.3	8.3
1983	109,265	101,239	8,026	7.3	9
1984	114,999	106,347	8,652	7.5	8.5
1985	118,968	110,381	8,587	7.2	8
1986	121,488	111,314	10,174	8.4	9.2
1987	116,501	106,670	9,831	8.4	9.9
1988	114,356	105,918	8,438	7.4	8.6
1 989	114,257	108,454	5,803	5.1	6.6
1990	122,979	116,734	6,245	5.1	5.6
1991	122,988	114,569	8,409	6.8	7.5
1992	127,850	118,454	9,396	7.3	8.7
1993	133,442	125,527	7,915	5.9	7.2
1994	135,228	127,617	7,611	5.6	6.7
1995	133,215	126,229	6,988	5.2	6.1

Source: ADOL.

Appendix A: Kenai-Cook Inlet - Labor Force

	Annual Average				Peak Month
Year	Labor Force	Employed	Unemployed	Rate	Rate
1975	8,576	7,827	749	8.7	13.9
1976	10,635	9,629	1,006	9.5	12.3
1977	9,734	8,747	987	10.1	12.5
1978	9,585	8,111	1,474	15.4	18.8
1979	10,017	8,642	1,375	13.7	17.6
1980	12,736	10,913	1,823	14.3	19
1981	13,079	11,351	1,728	13.2	18.3
1982	14,150	11,985	2,165	15.3	19.8
1983	15,604	13,225	2,379	15.2	22.2
1984	16,393	14,116	2,277	13.9	19.3
1985	16,543	14,261	2,282	13.8	16.7
1986	17,825	14,780	3,045	17.1	18.9
1987	16,968	14,123	2,845	16.8	21.4
1988	17,222	14,816	2,406	14	19.2
1989	19,191	17,411	1,780	9.3	16.1
1990	18,903	16,691	2,212	11.7	15.4
1991	19,703	17,014	2,689	13.6	19
1992	20.281	17,143	3,138	15.5	22.5
1993	20,725	18,045	2,680	12.9	16.9
1994	21.350	18,642	2,708	12.7	17.3
1995	21,524	18,871	2,653	12.3	17.4

Appendix A: NWAB Labor - Force

	Annual Average				Peak Month
Year	Labor Force	Employed	Unemployed	Rate	Rate
1975	1,984	1,796	188	9.5	13.4
1976	2,096	1,848	248	11.8	13.7
1977	1,999	1,788	211	10.6	13
1978	2,516	2,190	326	13	14.7
1979	2,417	2,147	270	11.2	13.3
1980	1,918	1,599	319	16.6	21.2
1981	2,107	1,830	277	13.1	19.9
1982	2,346	2,071	275	11.7	14.1
1983	2,610	2,274	336	12.9	15.3
1984	2,638	2,277	361	13.7	18.6
1985	2.045	1,769	276	13.5	19.4
1986	2,194	1,856	338	15.4	19.9
1987	2,193	1,853	340	15.5	21.1
1988	2,195	1,910	285	13	16.8
1989	2,113	1,902	211	10	11.2
1990	2,112	1,806	306	14.5	20
1991	2,175	1,819	356	16.4	18.5
1992	2,184	1,729	455	20.8	23.5
1993	2,198	1,828	370	16.8	19.7
1994	2,296	1,936	360	15.7	18.4
1995	2,205	1,849	356	16.1	20.2

Source: ADOL

••

.

APPENDIX B

ALASKA – STATEWIDE PAYROLL (IN NOMINAL AND REAL 1995 DOLLARS)

Appendix B: Alaska Payroll - in nominal dollars

Years	1975	1976	1977	1978	1979	1960	1951	1982	1983	1964
Payroll by place of work	3,550,487	4,401,119	3,940,984	3,738,798	3,885,894	4,402,811	5,244,375	6,066,232	8,649,060	6,901,230
Noniara Payroll Private Payroll	3,550,518 2,544,184	4,400,103 3,291,550	3, 539 ,714 2,717,571	3,734,948 2,397,755	3,883,879 2,443,168	4,400,528	5,242,327	8,063,881 4,054,968	8,648,946	6,979,041 4,524,487
-			2							
Industry Payroll Ag. services, forestry, flahing & other 2/	17,035	27,278	18,169	8,197	10,703	9,800	12,570	13,332	13,262	15,054
Agricultural services Forestry, flaking, and other 2/	1,485 15,570	1,583 25,696	1,872 8,268	2,128 6,041	2,054 8,649	2,668 7,134	4,187 6,383	8,150 7,182	6,336 6,926	8,277 6,777
Foresty Fishing	(0)	(D)	(D)	(D)	(0)	(0)	(D)	Ø	1,530	2,042
Cithar 2/	(C) 6	(C) 0	69	(C) 0	(C) 0	60	(C) 0	(C) 0	5,347	4, 695 0
hlining Matat minima	107,703 3,534	127,468 3.865	185,196 3,419	220,682 3,700	233,246 5,174	305,425 8,449	434,408 18,413	458,182 20,098	451,697 (D)	497,928 (D)
Coal mining	(0)	(0)	(0)	(C)	(C)	(D)	(D)	(D)	(D)	(D)
Oli and gas adrection Hanmetalic mineralis, aucagt isala	(C); (D)	6	(C) (D)	(D) (D)	(C) (C)	() ()	(D) (D)	(C) (D)	0	(C) (D)
Construction General building contractors	1,049,508	1,500,621 132,408	863,178 102,955	448,558 120,723	305,001 98,270	445,490 90,132	000,952 108,910	830,057	1,005,889	\$35,622 239,962
Heavy construction contractors	764,617	1,170,324	524,931	158,405	129,805	181,050	260,059	338,126	448,037	386,761
Special trade contractors Menufacturing	173,444 144,810	206,899 175,564	235,292 195,978	108,430 219,805	149,598 270,410	184,298 312,957	183,093 310,354	293,565 301,502	320,793 296,170	326,890 290,585
Derable goods Lamber and wood products	00,220 41,757	83,741 48,485	67,000 51,263	67,328 48,024	81,005 58,781	110,827 77,429	95,517	96,160 68,591	54,481	80,647
Furniture and Solution	(0)	(D)	(0)	(C)	(D)	(0)	(C)	(D)	64,295 (D)	57,614 558
Stone, clay, and glass products Primary motal industries	9,921 (C)	9,072 (D)	7,638 (O)	7,154 (D)	6,250 60)	7,000 (O)	11,967 (D)	13,812 352	15,368	17,842 (D)
Febricated metal products Industrial machinery and equipment	3,971 2,412	3,448	3,770 2,143	4,175 7,289	3,967	4,921	6,854 2,435	7,443	5,961	5,000
Electronic and other electric equipment	(0)	(D)	(0)	(0)	(0)	(D)	2,455 (D)	2,923 (D)	2,860 543	2,806 526
Motor vehicles and expirement Other transportation equipment	(D) 634	(C) 567	(D) 174	(O) 1,173	(C)) 1,633	(C) 1,846	(D) 2,176	(C) 2,234	(D) 2,331	(D) 2,299
Instruments and related products Miscalianeous manufacturing industries	25	121	126	83	ູ່ພ	ູ່	0		•	(0)
Ordnance 3/	084 (M)	959 (PQ	941 (PQ)	994 (74)	1,372 (M)	1,519 (N)	1,735 (M)	2,996	2,972	1,677 (N)
Nendurable geoda Food and kindrad graducts	84,582 (D)	111,023 (D)	128,978 (D)	152,538 (D)	179,405 (D)	202,130 (D)	214,937 (D)	203,342 121,307	201,709	200,918 106,913
Tobacco producta			0	0	0			0	•	•
Textile mill products Append and other tuntle products	(C)) 161	(C) 247	(D) 304	(D) 306	(D) 253	(D) 344	(C)) 494	(D) 659	(D) 644	147 552
Paper and allied products Printing and publishing	(D) 1,132	(C) 11,018	(D) 12,878	(D) 14.283	(D) 16,777	(D) 18,940	(D) 23,409	(D) 28,025	(D) 32,458	(D) 37,509
Chemicals and effect products	(C)	(0)	(0)	(0)	(0)	(0)	6	(D)	(C)	(0)
Peirolourn and cool products Risbher and mise, plantics products	1,006 1,400	2,111 582	3,022 787	5,409 623	5,278 586	8,427 619	9,419 826	6,914 876	8,830 1,115	8,632 (D)
Leather and luather products Transportation and public utilities	(L) 384,233	(L) 387.987	(L.) 300.061	(L) 437,925	8 461,052	6 518,094	0 010,005	(C)) 655,008	(0)	(0)
Raireed transportation	5,874	6,842	7,473	7,878	8,208	8,355	8,230	4,152	683,276 151	677,738 60
Trucking and warehousing Water transportation	124,778 25,461	112,357 27,858	84,744 42,177	71,259 30,741	63,960 30,903	74,077 37,744	94,893 40,109	\$5,832 46,828	80,829 48,318	82,734 48,082
Other transportation Local and interarban passenger transit	103,200	116,338 20,429	114,770 17,018	162,720	177,850	198,059	248,586	264,054	208,371	281,523
Transportation by air	78,718	83,584	86,854	11,854 80,555	11,424 112,0 96	13,269 128,169	14,850 162,795	18,106 186,508	15,183 171,837	16,173 191,348
Pipelines, except natural gan Transportation services	4,332 6,611	5,301 6,906	5,246 5,849	47,987 8,324	48,118 7,142	50,230 8,301	60,101 11,031	67,677 13,762	64,142 17,000	63,100 28,813
Communications Electric, gas, and sanitary services	78,801 28,913	82,784 31,800	104,579 35,621	124,740 40,790	137,777	152,055	100,021	182,542	160,345	100,731
Retail and unclesale trade	104,614	124,573	148,497	105,528	180,921	197,850	53,021 218,042	01,809 244,542	00,276 250,015	78,809 295,331
Wholesale trade Rotal trade	114,830 229,327	133,795 281,282	131,804 284,902	130,000 308,097	132,520 326,268	145,272 354,383	160,714 429,624	218,429 511,248	248,131 588,538	272,254 042,210
Building Malariais and garden equipment General merchandise sizes	18,567 31,847	26,121 35,152	23,677 35,620	28,473 30,166	24,449	24,070	32,034	45,828	55,358	68,058
Food stores	30,614	30,660	45,824	51,507	40,421 54,209	46,085 60,280	46,880 71,710	50,290 85,041	58,091 98,582	83,377 105,405
Automotive desires and service stations Apparel and accessory stores	39,570 6,665	43,958 8,411	44,137 8,788	41,280 18,423	42,819 10,893	46,277 11,690	56,018 14,478	69,741 17,461	81,858 18,005	94,459 18,534
Home families and furnishings stores Ealing and disking places	7,554 84,463	8,250 85,793	8,000 71,348	18,507 81,146	10,643 01,148	10,860	15,483	20,036	27,035	29,981
Miscellanecus retail	31,804	38,919	44,218	48,403	51,800	96,722 55,184	128,511 85,448	145,570 70,691	166,957 83,371	161,137 67,249
Pleance, insurance, and real estate Dependent and nendepository institutions	84,905 34,585	110,948 45,395	129,928 53,694	145,699 60,078	150,077	158,290 65,707	181,815 78,579	223,274	282,948	300,775
Other Inseco, insurance, and real estate Security and examinedity brokers	50,341 2,057	65,563 2,560	75,234 2,748	85,611 3,247	87,508 3,352	92,591 5,059	165,038	129,748	140,008	108,215
terence carriers	18,707	18,166	22,005	22,300	21,818	21,422	9,375 21,776	8,383 25,972	(D) 30,658	(C)) 36,626
Inversion agents, brokens, and services Reat extens	7,616 16,356	8,927 21,269	12,131 21,290	14,298 25,967	15,230 25,601	17,796 23,641	22,115 24,902	28,441 29,855	29,308 36,116	32,994 41,736
Combined real astate, insurance, etc. 4/ Halding and other investment allcae	208 13,300	272 15,337	667 16,395	1,050 18,679	1,301 20,396	1,806 22,654	1,823 28,045	1,850	(D) 30,162	(D)
Services	431,748	547,848	547,784	478,783	492,818	567,964	667,478	845,936	817,383	44,382 982,341
Hotele and other lodging places Personal services	28,948 8,431	34,243 18,492	35,577 11, 88 2	30,458 13,473	36,951 13,733	43,342 15,468	53,435 17,349	62,950 20,117	80,000 25,170	75,715 28,788
Privale insuesticida Dasimeas aervices	3,248 175,196	3,835 243,449	4.263 205,370	4,748 103,187	4,687 63,764	4,505 87,672	5,119 131,905	5,734 172,635	6,240 178,454	7,754
Asto repoir, services, and parting Macellaneous repair services	10.921	12,788	14,175	14,235	13,383	18,461	20,142	24,527	33,942	38,108
Amusement and recreation services	6,830 1,987	8,369 2,801	10,125 2,912	8,170 3,911	8,743 4,854	10,511 5,569	13,431 7,348	17,365 6,625	28,586	24,342 12,479
Nislen pictures Health services	1,945 54,464	2,142 75,127	2,657 80,300	2,007 80,250	2,531 108,641	2,272 127,169	2,857 148,412	3,040 178,073	3,520	3,588
Legal services	15,808	22,391	27,987	33,841	37,026	41,770	49,857	50,448	64,311	00,105
Educational services Social services 5/	8,894 20,449	7,308 28,208	7,782 30,701	0,218 30,557	10,822 47,348	11,752 57,885	11,902 65,569	11,508 60,073	12,631 68,748	14,320 70,050
Messuria, betanical, zeological gerdens Membership organizations	(L) 41,200	(L) 42,814	83 48,315	187 52,517	250 54,750	239 59,091	378 56,018	421 60,937	418	485
Engineering and management services &	99	20	00	64	00	04	09	PQ	63,928 (M)	64,963 (N)
Miscellaneous services Gevernment and government enlerprises	54,812 1,014,324	54,781 1,118,553	55,627 1,222,143	58,343 1,337,181	81,967 1,440,713	77,478 1,564,624	113,557 1,775,738	153,202 2,068,913	164,030 2,167,613	184,812 2,354,554
Federal, chillen Millery	285,696 272,131	300,255 278,182	331,521 294,428	351,254 297,465	373,533 312,042	361,282 325,330	400,377 354,817	417,839	458,781 418,568	489,073
Role and local State	456,495	542,118	606,194	665,472	755,138	878,232	1,020,745	1,190,714	1,324,224	1,429,003
Local	00 09	(14) (14)	(14) (14)	04) 04)	343,560 411,578	414,471 463,761	474,700 545,956	543,157 847,557	509,952 725,242	621,928 807,075

Source: USDC, Bureau of Economic Analysis, May 1999

. •

Appendix B: Alaska Payroll - in nominal dollars (Continued)

			,				,				
Years	1985	1986	1967	1968	1989	1990	1991	1992	1993	1994	1995
Payroll by place of work	7,125,186	6,802,138	8,448,140	8,008,326	7,377,057	7,818,895	8,211,784	8.636.497	8,943,443	8,147,588	8,263,561
Nonlarm Payroll	7,122,993	8,800,108	8,446,118	8,805,637	7,374,094	7,815,667	8,208,395	8,632,762	8,930,935	9,144,071	8,200,454
Private Payroll	4,617,305	4,222,753	3,881,474	3,900,539	4,629,468	4,891,282	5,125,490	5,356,452	5,567,408	5,828,644	5,938,805
Industry Payroll											
Ag. services, locastry, fishing & other 2/	16,629	17,146	18,817	21,821	27,484	20,125	33,964	43,145	46,350	38,384	37,340
Agricultural aenvices Forestry, fahing, and other 2/	8,029	7,532 8,814	7,400 11,318	7,735	7,183 20,301	8,465 20,660	10,306 23,678	12,133 31,012	14,701 31,058	16,063 20,301	17,491 19,849
Ferendary	2,475	2,112	2,543	(0)	(0)	(D)	3,962	4,462	4,727	4,492	4,758
Fishing	8,124	7,502	8,776	(0)	(0)	(0)	19,714	28,550	28,931	15,809	15,083
Other 2/ Mining	0 567,983	0 582,811	0 548,028	0 590,303	0 640,333	0 73 8, 458	0 801,824	0 778,275	0 746,841	0 776,005	0 758,058
Metal mining	17,071	(D)	24,130	32,253	40,978	51,784	54,078	56,939	46,820	51,518	51,800
Coal mining	(0)	(D)	(C)	(C)	(0)	(D)	(0)	(D)	(D)	(P)	(D)
Oil and gas extraction Nonmetallic minerals, except fuols	6	Ø	e B	545,908 (D)	(D) (D)	ē,	730,676 (D)	709,105	684,349 (D)	712,000 (D)	669,925
Construction	807,999	(D) 575,710	(D) 424,785	385,104	435,758	(D) 480,363	470,785	(D) 458,417	548,307	(L) 621,045	(D) (22,944
General building contractors	188,277	138,520	114,807	105,008	\$5,027	\$4,124	105,516	109,710	132,007	143,985	152.528
Heavy construction contractors Special trade contractors	267,652 321,079	231,164 204,926	154,207 155,091	147,100 132,108	199,308 141,308	226,728 167,511	195,668 199,561	158,639 188,068	189,095 225,145	216,253 200,827	209,452 260,956
Manufacturing	290,924	308,782	338,155	388,184	443,354	487,090	512,768	536,109	513,346	491,956	512.127
Dursble goods	87,957	88,832	107,140	124,258	141,484	146,825	132,825	124,415	128,693	128,002	134,603
Lumber and wood products Furniture and Islames	57,685 628	64,968	05,346	100,587	114,741	122,405	104,509	86,791	100,624	94,942	86,504 886
Stane, cley, and glass products	15,006	(D) 12,398	(D) 11,137	(C)) 10,404	(D) 10,481	(D) 11,500	(D) 11,878	(D) 10,918	(D) 11,798	12,655	12,357
Primary metal industries	(D)	330	(0)	(0)	(P)	(C)	(0)	(D)	(0)	(0)	(D)
Fabricated metal products Industrial machinery and equipment	5,178 3,299	3,955 2,964	3,743	3,967	3,852 1,510	3,284	3.073 2.017	2,995 1,770	2,891 2,299	3,017	7,798
Electronic and other electric equipment	353	345	(0)	(0)	(0)	(0)	(0)	1,//U (D)	175	3,122 251	3,321
Motor vehicles and equipment	(0)	(D)	0	(C)	(0)	P	478	Ø	(0)	(0)	(0)
Other transportation equipment instruments and related products	3,187	2,215	3,145	5,257	6,014	1,672	7,900	0,131	5,314	0,558	7,907
Macellanacus menufacturing industries	(C) 1, 300	(D). 1,260	(D) 1,941	(D) 1,000	(D) 202	0) 875	(D) 610	(D) 762	(D) 876	(D) 1,565	(C) 1,714
Ordinance 3/	P4)	09	049	049	(14)	09	(14)	00	P4		P4
Nondurable geode	208,987	217,900	231,915	273,928	301,800	337,264	378,841	411,004	380,053	385,854	377,434
Feed and kindred products Tebacco products	113,999	118,417	130,862	166,941	199,029	222,598	253,210	291,887 0	201,340	251,810	281,917
Tealle mill products	ø	Ø	283	285	Ø	ø	ø	ø	ø	ø	(D)
Apparel and other testile products	611	583	538	658	738	821	943	905	1,008	981	776
Paper and allied products Printing and publishing	(D) 41,052	28,231 40,391	(D) 35,411	(D) 34,533	41,439 35,212	37,707 40,673	38,598 45,397	41,319 44,552	30,535 38,790	(D) 38,387	(D) 38,807
Chamicals and alled products	(0)	(D)	(0)	Ø	(0)	Ø	0	(0)	~ 0	0	0
Petroleum and coal products	11,465	13,037	13,103	13,903	14,855	16,050	17,347	16,730	20,439	21,994	21,807
Rubber and misc, plastics products Leather and leather products	6		836	\$17	M3 (D)	1,358	1,193 (D)	1,295	1,254	1,409	1,068
Transportation and public utilities	657,199	610,378	586,643	567,874	866,662	733,654	785,090	851,940	(C)) \$77,864	(D) 822,913	(D) 915,188
Rainsad transportation	(4)	0	•	8	0	•	•	•	0		
Trucking and warehousing Weiser transportation	81,572 49,542	87,188 40,284	58,277 35,694	50,912 30,741	88,965 58,494	80,408 55,138	88,657 57,908	98,164			(0)
Other transportation	284,902	251,120	249,853	267,348	210,713	344,439	383,292	65,009 431,145	72,520 (D)	78,499 (D)	76,953 (D)
Local and interarban passenger transit	17,906	18,105	18,351	19,382	21,026	25,200	28,014	28,488	27,720	28,586	28,789
Transportation by air	160,526 83,951	150,308	150,190	160,018	184,413	205,374	222,728	253,556	255,347	208,985	284,780
Pipelines, except network gas Transportation services	22,519	\$1,077 21,552	61,563 18,740	63,519 24,429	67,322 28,952	81,062 32,712	86,099 35,469	114,867 30,224	(D) 30,217	(D) 41,508	(D) 37,310
Communications	172,767	164,282	158,901	117,830	118,789	128,308	142,007	148,524	153,801	102,210	160,575
Electric, gas, and senilary services Retail and wholesale trade	88,371 281,138	67,523	84,028	83,943	321,731	127,200	116,228	113,107	121,194	122,543	120.095
Wholessie trade	278,923	251,805 252,411	242,829 224,311	281,873 226,064	446,520 238,557	253,674 253,4 60	258,235 200,973	259,631 269,235	274,965 273,141	284,761 285,831	280,871 283,440
Retail trade	653,687	586,629	548,280	581,804	620,200	874,208	700,144	741,730	781,979	827,500	862,901
Building meterials and garden equipment General merchandise stores	52,040 68,611	38,404 87,442	27,668 62,367	25,078	30,687	34,005	34,353	37,500	41,746	40,422	46,410
Feed stores	108,984	189,911	105,221	65,057 104,694	72,441 111,554	01,651 120,594	05,498 130,363	65,726 146,153	102,457 147,943	130,078 152,137	137,513 158,140
Automotive dealers and service stations	\$4,228	82,860	78,771	83,624	87,782	111,810	188,490	110,801	110,200	131,151	138,077
Apparal and accessory stores Harris familiars and familyings atoms	18,008 28,062	17,410 21,960	17,163 17,953	17,028 17,673	10,305 10,940	20,294 22,310	21,747 24,639	21,629	21,312	28,530	19,627
Eating and drinking places	192,412	177,030	158,940	163,395	178,256	185,819	186,549	25,472 195,263	25,494 195,013	29,410 204,975	30,742 215,086
Miscelleneous retail	88,551	86,892	83,171	84,455	\$2,275	97,918	104,505	107,102	108,744	112,701	117,384
Finance, insurance, and real estate Depository and nondepository institutions	322,998 143,998	327,355 O)	301,023	277,230	261,707 107,210	270,108	206,227 109,168	299,243	327,749 128,705	349,819	344,402
Other finance, insurance, and real estate	178,027	Ö,	168,939	150,013	154,548	167,210	178,059	194,341	120,705	213,177	212,198
Security and commodity brokers	(C)	(P)	(0)	13,557	11,368	11,785	13,259	15,150	18,400	16,130	10,077
Insurance carriers Insurance agents, brokers, and services	37,025 39,211	37,152 39,108	33,855 38,095	32,105 34,058	33,994 33,093	35,470 32,425	30,021 32,001	37,101 32,290	30,200	40,222	41,474
Real asian	40,783	35,245	30,783	32,362	32,961	35,828	41,214	41,798	32,762 47, 90 4	34,223 55,472	34,425 53,299
Combined real estate, incurance, etc. 4/	(C)	Ø	(C)	(14)	De	(14)	P4	P4	04	P4	(24)
Heiding and other investment affices Services	52,050 1,018,978	52,943 851,521	\$3,687 869,422	47,731	43,112 1,067,262	51,726 1,213,796	55,484 1,298,717	59,032 1,378,343	82,682	67,130	66,931
Holes and other lodging places	75,948	77,217	75,323	77,918	87,708	95,783	94,750	161,540	1,474,001 108,139	1,516,594 110,941	1,502,147 112,222
Personal services	28,901	27,002	25,281	25,801	28,910	28,945	28,993	31,914	32,424	33,148	34,682
Priveto households Business services	8,279 167,279	8,194 159.000	9,500	10,757	11,977	13,003	12,829	14,478	15,425	15,933	17,048
Auto repair, services, and parking	38,821	35,503	138,140 34,160	66,061 47,297	139,299 54,891	155,724 68,488	175,228	175,840 43,790	188,153 45,357	167,229 48,435	168,372 55,031
Macallaneous repair services	25,908	23,001	29,242	17,023	18,537	20,478	17,420	17,420	10,081	25,250	28,090
Amusement and recreation services	15,962	18,970	18,088	19,048	22,546	25,188	30,208	32,178	35,251	42,257	48,558
Molen pictures Health services	2,556 224,637	2,728	2,734 227,335	6,273 235,095	0,975 258,489	7,586 284,586	9,182 318,563	8,791 308,291	11,394 382,755	8,892 413,852	8,793 426 826
Legal services	73,494	71,710	72,807	74,767	71,599	77,585	80,004	82,125	98,168	78,582	72,362
Educational convicce	16,847	18,230	19,295	19,933	21,790	22,964	25,396	28,619	31,330	31,542	30,776
Social services 5/ Museums, betanical, zeological gardens	77,484 512	91,946 502	80,578 382	91,758 830	91,307 850	87,036 1,963	102,495 1,347	113,682 1,314	119,358 1,363	115,444 1,407	122,990 1,505
Membership organizations	62,754	65,083	63,830	72,261	78,338	85,050	94,200	106,633	121,311	139,135	148,163
Engineering and management services &	00	00	00	160,830	192,091	228,152	230,308	250,193	201,134	250,514	288,502
Macellaneous services Gevernment and government enterprises	177,601 2,505,687	131,891 2,577,358	101,501 2,564,644	2,805	3,055 2,744,828	4,138 2,924,405	5,446 3,062,905	5,331 3,278,310	8,358 3,372,527	7,223 3,315,427	7,289 3,321,848
Federal, civilen	480,448	500,010	517,755	553,777	589,961	610,167	652,954	887,204	730,009	709,636	704,205
Milliony State and local	481,417	485,144	531,152	556,180	581,329 1,594,336	633,947	000,505	726,743	725,437	638,406	\$34,008
State and tocal State	999,818	1,501,202 964,337	1,515,737 845,248	1,515,101 061,767	1,594,335 711,805	1,580,291 758,587	1,783,388 788,978	1,850,363 815,672	1,907,281 828,689	1,908,385 846,163	1,902,915 848,001
Lecul	874,004	895,895	870,488	853,394	882,731	821,704	963,508	1,034,891	1,078,001	1,120,222	1,134,824

Source: USDC, Bureau of Economic Analysis, May 1995

EL 4044

Source: USDC, Burrow of Economic American, May 1998

1,062,286		125'618	E16'SEB	060'E11	865'852					(roa)
500 YEB 102 910 L	20C'HEB 20C'HEB	\$18'068'L	124,857 047,182,1	C28'089 EL0'191'L	61,, 10C.1	204'195'1	999'962'1	105,015,1	1297251-1	Sinte and local Sinte and local
11E'585	125,062	115 005	195 215	525 295	640'S/S	111.100	909 342	191,523	980'134	Arease .
299'550 259'251'8	010'908 5/2'100'0	100'005	115'ZLO 100'011'Z	105 SED 205 L95 Z	121 000 121	100'00/ C94'20/'Z	811,017 811,017	982'289 5'280'385	065'HZL 825'ZLS'Z	Government and government entroprises Federal, cluttes
EEN THE	164°122	212, 215	24/111	158'128	21243	400'CII	ESI,011	122'348	SOP.OCT	pression and more services
000'/8	250'88	105'00	580'28	151/08	126'001	100,137	102,013	062'98	227,301	enobacineges ginteredmeth
989 204'08	2265 061'26	885 190'86	525 616'901	86C 8/1'88	11) 1127	826 516'64	188 29/159	996'85	050'IS	Bocial services \$\ Meneum, botanical, zeological gardens
SIZ'BL	995'AL	191'81	152'21	185'61	9+6'0L	009'81	600'81	CZ/01	CB9'21	Educational services
204°28 222°482	\$85'08 282'1/2	619'98 920'052	526°52 020°222	513'054	962799 522'902	896'/9 995'002	222°181	652'IS 996'IZI	280'04 121'001	tenengi anti-jan tenengi anti-jan
406't	506'7	115.4	\$90'+	181'5	599 +	10/S	100 5	£05'9	1001	terretes property
962'94 516'55	8/0°SL 989'82	13'909 54'929	20210	782'6 225'11	901'6 011'91	10'223	962'9 899'12	956'S 999'IZ	000's 725'21	andiversities the sector of th
205'09	10 DE	34,628	218'BC	000°1Z	54 992	58/38	38'383	ZLZ BZ	211/12	Building long services, and particity
865,01	816.0%S	201'502 201'8	518'102 208'1	015'L	8C9'8	695'80Z	C00'0C) 121'0	950°155 841°8	200°999 202°8	shinnes services
#/S'8C 9C5'1#1	¥10'SC	38'200	115 BZ	981'SZ	52'216 53'826	622°12 200°11	52'412	54'0.48	116'52	Paraonal asyles and cheek and the case
621,052,1	120'56 290'22'1	111,00 052,105,1	952'18 952'18	152'21 629'396	196,196	995'/96	OIC,CTI,I	200°01 205°052°1	199"ZL 506"H00"l	ersite mitter sets be dettil
007'05	(%**)S	69/25 68/2	45°200 7'198	182'25 910'5	005'/C 900'Z	221'2C	811'SC 229'1	601'SC 529	096°EE 225	Combined real estate, interance, etc. 4/ Halding and other investment offices
888'95	010.05	100'21	601.80	E#2'8C	EIL'LP	25 250	855 59	IC2'D	847'17	atatas (ag)
\$42 44 71217	928'0 1 904'21	995'25 959'86	33°830 33'311	996'6Z 014'5C	590'9Z 999'9C	58 82.	581'52 22'382	\$21°22 800°75	+LC'&L \$51'/Z	jabrisuce sõeijir jaojour sug soujces jabrisuce caujous
		HOE'LL	952'6	8,432	821'8	6,562	200'5	2,929	212'5	annihold years and commodity braining
845'522 586'114	587'80Z 208'/SL	018'ZEL	891,711 207,081	895'951 965'901	212,181 212,181	820 C/I 81 P'IZI	151'181 610'511	011'051 048'001	500°221 250°20	Enderstrage interviewer in the second statement of the second secon
403'238	192,360	311,049	VIE LEE	282,883	205'N/Z	200'002	991'922	666 CSZ	212'512	Physics, insurance, and mail adale
100"211	119'902	299'801 602'902	521'001 295'581	255'18 /CZ'001	929'98 685'/91	228'16 995'294	969'96 019'251	860'85 609'051	871'88 625'691	jestion and standing process
902 99	31, 800	159'82	33'965	PLE'EL	SLOTEL	11412	21'366	541'12	451'81	arress agrichations boar analysish arrests
981'82 0/9'921	54782 05/1011	54/142 200196	661'22 540'58	1/5°01 991'//	202'ei Sigʻel	51'082 93'442	006'02 195'98	652'01 519'001	000'001 899'11	vectorial and accessory along Automotive dealers and aprives stations
145,689	LISTEL	121,910	521'001	015,001	105'86	822 HOL	59C'96	28/ 00	991'EL	seves pool
696'99 195'09	128'82 111'22	219'12 920'59	CHE IT	942'92 521'99	999''1 <u>/</u> 940'SP	805'ES	116.07 251,12	120,86 120,86	10/CH	Building matchaits and gurden aquipment General Instationation aboves
107.188	121,234	132,072	\$41'950	952'085	215,100	199 229	810,260	620'005	115'185	ebara Saladi
280'980 962'922'1	849'SHC 0/8'891'1	620°200°1	289'9/Z 192 205	881,295 252,555	544°334 842°248	842'282 014'588	585'254 985'284	725,800 285,908	202'142 500'2/8	etara diserate daria Materate parte
102 103	C87'88	008 / 8	221.18	55C 84	+15'82	65 422	EHEN	11821	005'58	Electric, gas, and services
200'05Z 016'2Z	151'992 614'52	250'952 295'81	210'VSZ 210'VSZ	849'ESZ 886'EL	523°552 591°51	901'ZSZ 182'ZI	200,ASS 200,ASS	165,215 198,215	0C2'001 SQ/'91	
BCL'HE	050'00	501' 00	956'14	CC/ CB	506'10	200'005	11211	1221	905'DL	Physics accept minute gen
881'CVC 998'12	905'002 191'12	E+++'9EZ 1/11'2Z	9/0'69Z 6Zy'ZZ	100'01Z	981'90Z 950'1Z	9C1'581 /58'1Z	190'001 SS9'8C	8/2"181 09/"99	169'001 005'95	Transportation by air
225 110	19872/2	254'321	LEE OBE	330' J94	600 £25	158'820	242,837	000'002	CHE'LEZ	noathogenes with
845'01 I	596 <u>/</u> 1 C59 621	212'00 102'501	786,18 861,281	818'29 818'29	996'85 518'211	83'138 144'014	275,191	2941°29 981°252	718,948 718,948	anisuodenee eesti Buisuodenee eesti
18	518	2005	205'21	13'858	221'51	115'51	100'91	199'51	051'51	solatrogenas becalad
719,508	E14,658	111,058	1229°HE8 0	960°258 9	519°058 0	810,288	150'108	950'299	500'828	abuborq tertheal leve tertheal animula birtheal and a second and a second and tertheal and a second and a second and a second and a second and
981'21	1551	992'L 818'6	982'L 819'91	/20'l 200'l	110'l 921's	852'L 208'01	889'L 529'9	200'l 201'r	055°E	Petroleum and coal products Petroleum and coal products
	-								105.1	Chemicals and alled products
89C'85	42.214	96/'9C	35,816	ELS'IC	38,920	28,006	545°/Z	912,2216	851'12	Sciles and Bability of the Second Second Second
99/L	200	DCS	95L	E25	90v	229	199	585	80+	strubbing alling upda has braced
201 4		٥	0	0	0	•	•	0	0	Tobace products Teacher mit products
250'991	120'050	HEZLI								Roubord berbeis bas book
100'431	200'002	80/186Z	FOT, BSZ	196,865	C10.0CC	SLZ OOC	112.015	596°55Z	514'200	Dedrating Stocks
5765	2,000	5962	5922	2522	57250	600°Z	2016	691'Z	988'1	sertentari gritutashusan suoensisadik
150'6	0 175°E	0 2/1'E	0 841°C	940'5	57872	681 E85'Z	0/Z 944'l	112 912°1	192 808'i	nemente substantion and substantion and the substantion of the
							••••			Instrugiups base astrikter schebil
50 <u>/</u> 99/17	95L 2'349	151'+	62/1t	121,62	955'ZT	152'91	005'9	512.8	211'9	Enclarit and anits and anits and the second and the second second and anits and anits and anits and anits and an
2001	200'8	005'01	18+'01	8,203	1161	8CF1	\$10.8	500'L	010.01	Fabricated motel products
926'SZ	88/ 809'12	209 219'81	19,355		415'I I	05+'+L	195'91	99/'0Z	891'SZ	Stone, city, and game products Primary metal industries
872										envirus and envirus?
112,021 712,021	295'00 785'121	865°26 285°851	501'901 171'971	\$20°621 \$24°981	9/1'011 22/'/91	510'58 2/0'861	908'601 915'291	90+'901 506'5+1	908'901 902'251	Durbie goods Durbie goods
819'68C	415 202	459'133	218 1/1	251 966	88C'88+	TAE, MAA	582'817	996 109	962 196	Dusingonymany
150°L14 120°L44	449 362 634118	988'919 855'189	201'09Z	505°E/Z 218'481	199'51Z 152'9CZ	617'ZFC 261'0ZC	203'802	805°CLV 218'819°C	150'0E1 690'901'L	 gbecal page conjunctors gbecal page conjunctors
BEL'IZE	915 155	580'528	522 310	052'051	966'851	243,961	220,530	203 003	582 823	Construction contractions
699 +52 1	1,402,556	180,871,1	872'545	200,201	614,676	8CS'906	128,846,1	225'55*'C	5/1 1997	stast typene, starenisticsemosti Canada and a second and a second
										notare and part and
		BCS 8 Z	211'52	700'21	865'8	859'/	525°1	1 16.8	296'8	animi katala Contraction
157,720 0	002'629 0	819'050 0	******** 0	SPL'805	218'62) 0	966'SP7	058'050	7/1/16Z	SCITLE	R HIND
e'568	1051	•	v	•				v	•	Supply
267.2	991'Z	961'01	828'ZI	200'11	016'51	13,208	652'21	111105	88+*'8C	Lossoy Lossoy man Sun Cares
000 LL	928'8	EE/'s	\$09'\$	*** *	662°C	102.4	910'9	1053	SILE	Agricultural services
201.02	424,81	106.81	522,01	200'91	922°\$1	905'91	EN.'IS	211,58	102,14	Bonyers (Visubut A notice & grindel (Visubut), and use A
/C+'102'9 102'95C'6	292'261'9 950'652'6	\$\$0'8\$2'\$ 112'019'8	089'202'980 9'020'190	811 000 V 000 SEC 1	951°205'¥	C98'SHE'H 925'845'J	200'120'5 8'438'881	899'LIS'L 909'LIS'L	910°757'9 204'720'6	ومشهد ومندي ومنيعة المراجع
198'186'8	8,262,168	610,118,8	108 CZ0'6	EST. BEE.T	201,181.1	680,582,789	885'144'8	191,470,01	9 050 994	Payres of work
195.1	0801	211	651	199 't	z	z	z	z	C	22 أوجنور 23 أوجنور
	C961	2961			-	9/61	-	9/61	5/81	6/66A
78 61		6 19 1	1961	986L 9.	5/61 121100 C66		- 1101 1 1-111			

ansilob 2001 isen ni - liotyad salesia :8 xibneqqA

Appendix B: Alaska Payroll - in real 1995 dollars (Continued)

Years	1985	1986	1987	1988	1989	1990	1991	1992	1983	1994	1995
CPI factor	1.307	1.255	1,285	1.250	1.245	12	1.13	1.068	1.053	1.024	1
Payroll by place of work	9,312,818	8,811,507	8,156,897	8,319,882	9,184,438	9,382,674	9,279,310	9,398,509	9,417,445	9,307,130	9,283,581
Naclam Payroli Private Payroli	9,306,752 6,034,819	8,008,938 5,348,005	8,154,339 4,810,085	8,316,497 5,011,489	9,180,747 5,763,648	9,378,824 5,899,538	9,275,485 5,791,804	9,392,445 5,827,829	0,413,752 5,062,401	9,363,529 5,809,531	9,290,454 5,938,608
inclustry Payroli Ag. services, forestry, fishing & other 2/	21,733	21,707	23,804	27,473	34,218	34,950	38,402	48,942	48,816	37,257	37,340
Agricultural services	10,494	9,536	9,485	9,736	9,943	18,158	11,648	13,201	15,489	16,459	17,401
Forestry, fishing, and other 2/ Forestry	11,230 3,235	12,171 2,874	14,319 3,217	17,734	25,275	24,792	28,754 4,477	33,741 4,865	33,336 4,978	29,768 4,600	19,840 4,758
Fishing Other 2/	8,004	9,498	11,102				22,211	29,886	29,358	16,188	15,003
Maring	742,354	737,839	883,255	743,305	804,885	887,350	908,061	847,851	785,424	785,244	758,059
Metal mining Coal mining	22,312		30,536	40,807	51,019	62,117	61,105	61,850	52,400	52,752	51, 899 (D)
Oli and pas extraction Non-motalik minorala, except fuels				887,296			832,444	771,508	729,619	729,008	\$\$\$,925 (D)
Construction General building contractors	1,056,055 200,455	728,849 178,759	537,389 145,345	484,848 133,323	542,520 118,300	588,436 112,949	531,964 119,233	496,582 119,364	575,201 139,067	635,950 147,428	622,944 152,526
Haavy construction contractors Special trade contractors	375,981	282,854 258,438	195,072	185,199 188,324	248,211 178,001	274,474	221 127	172,500	189,117	221,443	209,452
apecie vois convictors Manufacturing	419,838 388,099	250,430 388,389	188,949 427,706	100,324 501,314	178,001 551,976	201,013 564,508	191,904 579,425	204,618 583,287	237.078 540,553	267,067 503,763	260,958 512,127
Oursbie goods Lumber and wood products	114,800 75,394	112,401 82,247	135,532 107,963	158,441 128,639	178,160 142,853	176,791 146,998	159,205 119,095	135,364 107,485	133,408 105,957	129,028 07,241	134,693 88,504
Furniture and fedures	821									870	
Sinno, city, and ginso products Primary motal industries	19,734	15, 003 418	14,008	13,000	13,049	13,899	13,422	11 ,870	12,415	12,950	12,357 (D)
Fabricated metal products Industrial mechinery and equipment	8,785 4,300	5,007 3,373	4,735 1,851	4, 906 1,419	4,768 1,867	3,941 1,828	3,472 2,279	3,250 1,526	3,044 2,421	3,089	7,706 3,321
Electronic and other electric equipment	401	437					538		184	257	312
Moter vehicles and equipment Cither transportation equipment	4,185	2,804	3,978	8,818	10,015	0,208	9,038	6,671	5,598	8,715	(D) 7,007
instruments and related products. Miscellaneous manufacturing industries.	2,364	1,585	1,317	1,270	1,123	1,050	815	829	918	1,893	(D) 1,714
Ordnance 3/ Nandurable goods	273,120	275,937	292,234	344,873	375,818	404,717	429,220	447,923	407,146	374,737	377,434
Food and kindred products	148,997	148,916	165,578	212,007	236,585	267,228	200,127	309,693	275,200	257,853	261,017
Tobacco products Toulle mill products	0	•	0 222	0 371	0	0	0	0	0	•	(C)
Apparel and other testle products Paper and alled products	798	738 35,740	981	841	820 51,582	905 45,248	953 43,613	965 44,954	1,081 41,630	1,005	774 (C)
Printing and publishing	53,094	51,135	44,785	43,477	43,#39	48,808	51,280	48,473	40,845	40,332	38,867
Chemicsis and allied products Petroleum and cast products	14,985	18,505	18,575	17,504	18,245	18,299	19,802	20,378	21,522	22,522	(D) 21,807
Rubber and mine, plastics products Lasther and leather products		1,252	1,945	1,155	1,174	1,639	1,349	1,409	1,320	1,443	1,068
Transportation and public utilities	858,947	772,736	742,103	714,953	1,001,522	860,385	801,672	828,821	824,212	945,053	015,100
Railrood transportation Trucking and warshousing	106,815	85,036	73,729	0 75,420	0 85,891	0 96,490	0 161,312	0 104,625	•	•	(C)
While transportation Other transportation	84,751 346,227	51,000 317,918	45,140 316,054	48,775 336,591	74,070 373,143	96,163 413,323	65,434 433,129	70,730 469.086	78,384	61,467	78,953 (D)
Local and interaction passenger transit	23,403	22,921	23,214	24,402	26,177	30,346	28,396	28,830	28,180	28,354	20,780
Transportation by air Pipeliose, except natural gas	208,807 83,584	180,399 77,323	190,002 77,877	201,403 70,070	229,594 83,816	246,449 97,274	251,864 111,960	275,869 124,975	268,923	273,383	284,788 (D)
Transportation services Communications	29,432 225,808	27,295 207,961	24,971 200,063	38,756 148,474	33,555 147,882	30,254 151,668	40,060 160,469	30,412 150,418	48,243 161,952	42,504	37,310 169,575
Electric, gas, and sanilary services Retail and wholesale trade	115,501 1,216,307	118,804 1,077,417	108,295	105,064	400,555	152,743 1,113,228	131,338 1,088,062	123,000 1,000,935	127,617 1,069,501	125,484	120,098 1,158,481
Whelesale trade	381,638	319,552	283,753	264,915	297,003	304,178	294,899	282,828	267,617	292,891	293,449
Retail trade Building materials and garden equipment	854,395 68,015	757,864 48,819	894,839 35,000	707,311 32,580	772,224 30,205	809,050 40,805	791,163 30,019	807,009 40,098	802,304 43,801	947, 389 47,538	882,961 48,418
General merchandles stores Feed stores	90,842 143,782	85,382 135,223	78,920 133,105	91,907 131,910	90,168 138,895	97,981 144,713	88,813 147,310	104,150 181,190	167,867 155,784	133,198 155,788	137,513
Automotive dealers and service stations Automotive dealers and service stations	123,157	104,901 22,041	07,115	185,283	121,751	133,832	123,724	120,551	125,500	134,290	138,077
Home familure and familehings stores	24,007 35,230	27,827	21,711 22,711	21,438 22,250	22,785 23,582	24,353 28,783	24,574 27,842	23,532 27,714	22,442 28,845	21,623 38,124	19,627 39,742
Ealing and disking places Miscellaneous relat	251,482 117,943	224,120 109,752	201,087 105,211	265,714 106,329	221,929 114,964	222,963 117,400	214,190 118,091	212,449	205,340 114,507	200,004 115,400	215,080 117,394
Pisance, insurance, and real exists Depository and nondepository institutions	422,156	414,431	300,784 167,000	348,040	325,908 133,489	324,127 123,468	323,437	325,570	345,118 135,528	358,212 139,018	344,402
Other timence, insurance, and real estate	233,968		213,708	201,205	182,412	200,059	201,207	200,583	208,594	218,283	212,199
Security and commodity brokers Insurance carriers	48,392	47,034	42,827	17,008 48,420	14,178 42,323	14,118 42,594	14,983 40,704	16,463 40,365	17,372 41,371	18,517 41,187	18,077 41,474
Insurance aganta, brokers, and services Real estate	47,328 53,303	40,511 44,620	45,000	42,879	41,291 41,036	38,910 42,994	38,252 49,572	35,099 45,478	34,498 58,336	35,044	34,425
Combined real estate, insurance, etc. 4/	88,041	67,026	-		53,974	62.074				-	P9
Holding and other investment affices Services	1,329,198	1,204,026	68,167 1,128,384	90,093 1,199,642	1,353,641	1,456,558	82,097 1,434,789	83,138 1,500,725	66,004 1,552,123	68,741 1,552,992	00,931 1,502,147
Hotels and other lodging places Personal services	89,264 37,961	97,757 34,165	95,294 31,990	99,090 32,809	109,189 33,503	114,916 34,734	107, 898 33,892	110,470 34,722	111,764 34,142	113,804 33,944	112,222 34,582
Pilute hounsholds Businest services	10,821 244,774	11,827 201,142	12,119 178,012	13,543 124,718	14,011 173,415	15,004 199,009	14,487	15,753 191,108	16,243 205,496	16,315	17,948
Auto repair, services, and parting	58,738	45,081	43,220	58,547	08,227	62,183	48,840	47,830	47,781	40,597	\$5,031
Mecolianoous repair senices Amusement and recrustion senices	33,732 20,862	30,246 24,916	25,808 22,881	21,492 24,738	24,324 28,070	24,571 30,230	19,685 34,291	18,953 35,997	29,082 37,118	25,856 43,271	28,090 48,555
Molen pictore Health services	3,343 293,601	3,451 289,795	3,458 287,579	7,806	8,664 321,819	8,115 341,472	9,246 359,979	9,595 399,525	11,000 413,571	8,901 423,764	8,793 428,825
Legal services	98,057	90,785	\$2,215	94,132	88,141	93,102	80,405	88,352	84,417	78,430	72,362
Educational aenices Secial services 5/	22,019 101,272	23,079 103,744	24,300 101,031	25,008 102,935	27,129 113,677	27,581 118,443	28,004 115,010	38,485 123,886	32,990 125,094	32,299 118,215	30,770 122,990
Maneums, botanical, zoological gardens Mambership organizations	605 82,019	639 82,395	463 90,745	1,171 90,977	1,058 97,531	1,312	1,522 196,458	1,430 116,017	1,435 127,746	1,441	1,585
Engineering and management services 6/ Miscalleneous services	232,125	185,708	128,475	202,485	230,153 3,803	271,382	200,350 8,154	272,210 5,800	274,974	285,742	288,502 7,299
Gevenment and government enterprises	3,274,932	3,262,833	3,244,275	3,304,800	3.417,050	1,509,208	3,483,683	3,584,625	8,695 3,551,271	7,300 3,304,967	3,321,848
Federal, civilen Millary	827,945 683,072	633,013 915,456	854,990 871,907	887,205 700,205	708,358 723,755	732,200 760,736	737,836 753,218	758,558 782,872	779,019 783,985	728,587 854,752	704,205 834,990
Sinte and local Sinte	2,043,915 901,582	2,014,492 879,031	1,917,407	1,907,599 833,195	1,994,948	2,016,340	1,882,828	2,013,195 897,451	2,008,367 872,600	2,013,578	1,982,915 848,091
Local	1,142,323	1,135,431	1,101,198	1,074,423	1,099,009	1,108.045	1,099,764	1,125,746	1,135,787		1,134,824

Source: USDC, Bureau of Economic Analysis, May 1998

APPENDIX C

PERSONAL INCOME BY MAJOR SOURCE AND EARNINGS BY INDUSTRY (IN NOMINAL AND REAL 1995 DOLLARS)

ALASKA – STATEWIDE ANCHORAGE KENAI PENINSULA BOROUGH NORTHWEST ARCTIC BOROUGH

Appendix C: Alaska Personal Income and Earnings - in nominal dollars

	Appendix C. Alaska	rersonar	INCOMP 4		yə – m m		11213			
Years	1975	1976	1977	1978	1979	1960	1981	1982	1963	1964
Personal income (theusands of delians)	3,758,171	4,520,832	4,850,155	4,738,470	5,005,985	5,623,878	8,504,562	7,782,429	8,786,388	9,299,353
Nonlerm personal income Farm income 2/	1,755,242 1,929	4,518,782 4,040	4,645,388 4,785	4,731,181 5,299	5,002,130 3,427	5,620,283 3,815	8,502,624 1,836	7,779,999	5,783,999 2,490	8,297,012 2,341
Population (number of persons) 3/	370,873	383,115	367,363	402, 191	403,544	405,315	418,483	449,005	400,419	513,704
Per capite personal income (dofers)	10, 133	11,509	11,703	11,777	12,405	13,875	15,543	17,300	17,989	18,109
Earnings by place of work laws: Personal cars, for secial insurance 4/	4,086,552 203,958	5,101,507 251,040	4,005,005 233,400	4,554,120 228,871	4,720,875 246,085	5,261,230 269,188	8,158,105 345,858	7,122,717 384,701	7,875,914 443,868	8,505,384 478,287
phot: Adjustment for residence 5/	-018,805	-882,547	-458,507	-332,410	-291,001	-332,209	-445,379	-536,297	598 201	-807,400
aquals: Not earnings by place of residence place. Obvidencis, interest, and rest. Of	3,243,899 222,247	3,857,911 257,119	3,992,088 297,804	3,982,831 352,382	4,108,708 422,615	4,668,831 481,718	5,306,870 579,100	8,191,719 688,187	6,935,425 863,236	7,418,817
plus: Transfer payments	283,025	305,802	380, 183	301,257	366,551	473,331	558,488	992,514	887,325	884,228
Wege and salary disbursaments	3,559,487	4,401,118	3,940,984	3,738,788	3,885,884	4,402,811	5,244,375	8,088,232	8,649,080	6,981,239
Other laber income Proprietors' income 7/	227,741 270,314	335,958 384 530	365,679 368,222	347,633 470,294	320,404 520,487	384,122 514,497	440,111 473,019	510,194 546,291	584,588 732,244	614,110 910,035
Pacin proprietors' income Nonlorm proprietors' income	2,142	2,946	3,342	3,273	1,598	1,320	-301	-70		<u>е</u>
Face admings	276,432 3,829	4,040	384,840 4,765	497,011 5,299	518,999 3,827	513, 199 3,615	473,920 1, 53 8	546,301 2,451	732,148 2,480	910,049 2,341
Nonlarm carnings Private carnings	4,082,623 3,631,984	5,007,407 3,857,518	4,000,329	4,548,831 3,178,829	4,723,040 3,247,863	5,277,815 3,653,630	8,158,167 4,330,541	7,120,200	7,973,424 5,000,177	8,503,043 8,000,930
•										
Ag. serv., focustry, fishing, and other & Agricultural services	45,408 3,028	88,443 3,645	63,636 3,757	102,384 3,977	123,990 3,915	102,936 4,020	38,948 5,717	37,482 8,374	67,801 8,758	37,209 11,950
Forestry, Bohing, and other & Forestry	42,382 708	85,769	59,878	98,397 688	120,003	80,916 1,627	33 231 1,517	28,118	50,043	25,316 3,058
Fishing	41,874	84,778	58,943	87,468	118,090	87,288	31,714	27,452	58,000	22,200
Calhar & Milleling	9 121,256	142,085	163,063	8 258,860	0 271.015	0 356.166	0 510,520	0 536,118	0 522.000	0 575,063
Metal mining	(D)	(D)	(0)	(0)	(0)	(D)	(0)	34,092	26,022	17,894
Coal mining Oil and gas extraction	(D) (D)	(0) (0)	(D) (D)	(D) (D)	(D)	(0) (0)	(O) (D)	(D) 467,632	(D) 462,458	11,015 538,999
Nonmetallic minerale, except foole	2,504	2,870	3,067	3,141	3,314	4,517	5,742	(D)	(0)	7,785
Construction General building contractors	1,197,333 144,178	1,740,000 182,004	1,082,000 158,103	814,525 182,823	522,467 152,936	812,814 184,488	793,818 236,797	1,046,520 275,000	1,329,435	1,356,952 413,972
Heavy construction contractors	824,134	1,282,079	582,000	182,071	147,487	212,710	284,802	308,045	500,850	419,094
Special mode contractors Manufacturing	229,020 184,484	275,248 201,548	313,862 239,447	249,631 273,121	222,084 331,055	235,547 375,352	269,918 370,643	401,788 301,838	481,181 352,626	522,298 346,403
Durable goods Lumbar and wood products	58,650	74,033	52,862	85,241	100,000	133,862	115,948	120,536	114,010	111,120
Furniture and Subjects	583	\$2,983 987	61,778 294	約,112 化)	70,409 -1,159	88,981 (L)	81,322 401	78,951 482	78,350 1,155	80,817 1,246
Stone, city, and glace products Primary metal industries	11,408 (L)	10,074	8,391 1,217	8,148 781	7,557	8,420	14,083 2,543	18,583 4,189	18, 145 1,579	20,004
Fabricated metal products	4,815	4,154	4,637	5,247	5,080	8,520	8,351	8,955	7,478	(D) 7,321
Industrial machinery and equipment Electronic and other electric equipment	2,708 (D)	3,162 (D)	2,772 (D)	8,867 (D)	20,927 (0)	20,643 (C)	3,163 (D)	3,875 603	3,500	3,449 911
Motor vehicles and equipment	(L)	50	81	108	155	110	129	ത	(0)	(0)
Other transportation equipment Instruments and related products	737 (O)	855 (D)	818 (D)	1,415 (D)	1,785 (D)	2,167 (D)	2,455 (D)	2,636 (D)	2,751	2,618
Miscellaneous menufacturing industries Ordnance W	996 (20)	1,100	1,624	1,874	1,000	2,302	2,655	3,231	3,158	3,900
Nandurable geods	65,894	(NQ) 127,556	(N) 158,485	(14) 187, 000	(14) 221,007	(N) 241,558	(M) 254,796	(M) 241,300	(H) 230,810	(M) 235,263
Food and kindred products Tabacco products	58,483 (L)	73,508 (L)	66,657 (L)	108,680 (L)	131,040 (L)	142,573 (L)	152,383 (L)	141,702	130,232 (L)	125,508
Textile mill products	(D)	(0)	(0)	(0)	(0)	(D)	(D)	(L) 148	210	(D) 272
Apparel and other testile products Paper and alled products	228 24,916	324 38.054	708 34,140	762 33,233	1,318 35,809	42,420	45,2 48,305	963 34,854	1,054 34,619	919 28.852
Policing and publishing Chemicals and alliad products	19,799 (D)	12,147 (D)	14,401 (D)	23, 150 (D)	31,330	27,070	28,925	34,024 17,862	38,519	44,367
Patroleum and coal products	2,350	2,995	4,331	7,855	(D) 7,422	(D) 12,221	(D) 13,748	10,304	10,079 12,504	20,668 13,622
Rubber and mise, plastics products Leather and leather products	1,646 (D)	720 (D)	1,127 (D)	1,003 (D)	818 (D)	927 (D)	1,228 (D)	(D) (D)	(D) (D)	1,642 (D)
Transportation and public utilities Railread transportation	429,935 7,100	400,000	478,355 8,095	528,373 8,915	554,325 8,341	817,329 8,408	722,200	785,243	788,342	\$24,219
Trucking and warehousing	141,829	130,723	101,645	87,251	78,578	84,477	114,850	4,367 118,764	111,821	78 113,318
Weler Waneportation Other Waneportation	27,821 121,667	38,576 139,709	45,298 141,323	33,228 191,527	33,638 206,702	38,552 230,068	41,805 283,677	48,202 386,750	52,017 314,175	52,216 334,660
Local and intervitian passenger transit Transportation by sir	18,753	23,948	22,000	16,661 113,139	16,120 130,668	17,870	18,144	20,014	21,007	26,459
Pleatinet, accept natural gas	4,618	5,000	5,508	51,038	44,808	147,224 53,588	185,586 63,912	194,436 72,171	199,010 88,718	210,537 58,714
Transportation services Communications	8,719 87,547	9,231 114,620	8,913 130,757	10,000 155,200	11,099 171,301	11,308 109,019	16,058 208,661	18,139 229,700	25,442 233,515	29,259 228,124
Electric, gas, and senitary services Whelecals trade	33,461 120,399	42,304	48,467	52,284	54,767	57,785	85,639	78,309	87,549	105,517
Retail trade	269,650	148,117 330,018	148,000 385,598	151,502 380,783	153,203 415,462	167,291 442,197	204,818 520,658	243,788 631,314	277,503 743,631	302,913 617,358
Building Inglorials and garden equipment General Interchancise algeos	20,002 30,125	24,181 48,208	20,829 41,175	34,198	31,788 47.488	30,948	46,180 53,367	56,993	85,587 82,844	M.203 76,213
Food stares	38,239	48,458	53,829	81,294	52,864	86, 199	81,823	88,247	111,057	125,150
Automotive dealers and earvice stations Apparel and accessory starss	50,429 11,042	56,207 12,472	57,000 15,190	58,305 15,672	56,852 15,011	80,580 18,041	71,570	67,371 23,429	103,039 38,194	117,495 31,944
Hame turniture and famishings stores Eating and drinking places	11,284 77,152	15,256 78,286	18,477	17, 185	16,400	17,299	22,301	28,747	40,840	47,178
blacellaneous retail	40,307	50,948	\$7,781 64,198	88,484 88,125	110,498 72,992	120,871 76,318	150,929 88,141	174,311 105,137	205,947 119,995	211,298 133,967
Finance, insurance, and wat estate Dependency & new-depository institutions	112,331 40,191	153,025 53,037	158,000 43,627	184,720 71,096	188,578 73,148	108,842 78,672	229,748 86,854	281,085 109,041	336,438 139,536	372,190 151,211
Other Beance, Insurance, & real estate Security & commodity brokers	72,140	88,096	86,032	113,862	115,438	122,770	141,005	172,024	204,860	220,979
Insurance carriers	2,237 12,182	2,819 18,567	3,020 25,508	3,540 25,633	3,990 24,790	8,183 24,504	7,602 24,795	(D) 28,536	(D) 34,041	12,777 38,942
Insulation agains, brokers, and pervices Heat exists	11,005 32,206	14,948 45,661	36,118 30,915	16,825 44,107	18,408 43,848	22,725 40,125	27,909 38,059	33,341 43,947	35,324	48,605 71,500
Combined real asiate, insurance, etc. 10/	-228	262	748	1,295	1,500	1,981	1,723	(0)	(D)	1,587
Holding and other investment offices Services	14,570 544,215	18,573 685,559	17,736 720,269	20,152 997,673	21,000 907,729	27,230 776,891	48,007 930,219	54,828 1,127,844	53,052 1,200,021	54,428 1,418,953
Hotels and other lodging places Personal services	31,613 16,600	38,078 18,700	42,929 21,500	46,013 25,531	48,538	53,669	65,642	75,587	88,058	87,018
Private households	3,254	3,643	4,277	4,784	25,003 4,005	28,061 4,514	30,137 5,136	37,004 5,747	51,431 6,282	60,519 7,768
Business services Auto repair, services, and perking	202, 333 17, 307	279,254 21,051	250,718 21,871	146,203 23,175	129.008 22,583	144,004 25,297	188,725 28,598	247,457 34,113	283,596	285,579 59,308
Macellaneous repair services	12,527	15,508	17,785	17,873	17,377	21,335	23,673	30,879	38,492	\$2,004
Armisement and recreation services Mation pictures	2,995 - 1,534	3,583 4,788	5,504 5,330	7,378 5,562	8,421 6,383	8,675 7,114	11,212 5,578	14, 152 6,915	17,464 11,822	22, 102 28,431
Haallh sarvices Legal services	77,546 28,990	103,948	126,114	143,479 51,219	153,219 54,000	175,948	203,580	240,070	201,676	282,401
Educational aervices	8,900	8,097	8,885	11,781	13,367	14,620	14,257	14,583	18,030	17,924
Secial services: 11/ Museums, belanical, zeological gentera	28,772 (L)	28,738 (L)	31,778 80	41,340 187	48,807 275	58,118 254	67,500 300	71,001 451	75,232 454	76,075 940
Membership organizations Engineering and menagement services 12/	42,536	44,350 (M)	51,384	54,858	50,743	55,862	50,005 (ND	63,544	e7,123	88,438
Maaslaneous astrices	75,429	78,246	(14) 64,249	(M) 85,398	(N) 98,424	(H) 115,\$32	150,004	202,203	(PB) 223,961	(H) 201,200
Government and government exterprises Federal, civilian	1,030,735 204,999	1,130,048 211,780	1,248,318 343,784	1,388,982 394,417	1,476,185 380,740	1,823,995 395,798	1,825,528 417,188	2.071,026 437,588	2,275,247 460,032	2,442,113 515,433
Millery State and local	272,131	276,182	284,428	287,495	312,042	325,330	354,817	400,388	416,500	436,478
State	463,948 (N)	551,976 (M)	621,128 (M)	708,026 (N)	770,463 353,081	902,000 425,520	1,053,821 400,823	1,233,077 562,419	1,378,817 623,551	1,490,202
Local	(14)	(14)	(94)	(14)	423,322	477,341	563,900	@70, 85 8	755,098	641,519

Baurce: UBDC, Bureau of Economic Analysis, May 1998

McDowell Group, Inc.

Appendix C: Alaska Personal Income and Earnings - in nominal dollars (Continued)

	Appendix C: Allana I	41301121 III						,			
Years	1965	1986	1967	1980	1969	1990	1991	1992	1993	1994	1995
Personal income (thousands of deliars)	10,000,030	18,078,038	8,735,708	10,005,004	10,933,400	11,860,932	12,257,848	12,003,631	13,818,291	14, 130, 372	14,508,490
Naniam personal accome	10,086,817	10,000,074	8,725,850	9,894,800	10,827,312	11.001,310	12,248,350	12,875,350	13,667,972	14, 122, 818	14,558,379
Ferm income 2/	2,113	7,385	6,630	11,094 541,094	8,177 547,180	7,813 553,109	8,298 568,063	8,281 586,084	10,319 595.808	7,554 600,785	10,129 601,648
Pepulation (number of persons) 3/ Per capita personal income (dellars)	532,488 18,946	544,289 18,513	539,310 18,052	18,462	19,962	21,087	21,540	22,131	22,819	23,521	24,214
			-		-						
Earnings by place of work loss: Parsonal cont. for social insurance. 4/	6,901,348 516,638	8,890,298 508,758	8,238,935 488,195	8,428,167 539,947	8,249,926 804,454	8,822,816 643,357	10,302,348 883,051	10,844,252 708,131	11,221,348 741,862	11.470,442 788,048	11,611,992 775,393
plus: Adjustment for residence S/	-601,956	-546,675	-514,019	530,523	-815,488	-852,743	-893,798	-723,583	-738.483	-751,834	-757,131
equals: Not earnings by place of residence	7,782,753	7 623 863	7,225,718	7,348,987	8,029,885	8,528,716	8,825,510	8,414,538	9,743,263	8,952,560	10,079,490
plus: Dividence, interest, and rest. Of plus: Transfer payments	1,122,343 1,163,834	1,171,182	1,174,294 1,336,778	1,210,340	1,317,379 1,508,134	1,300,877 1,742,330	1,431,538 1,900,900	1,477,458 2,081,837	1,572,853 2,302,175	1,785,599 2,392,222	1,968,263
har unter helium e	1,100,004		1,222,170			•					
Wage and salary disbursaments	7,125,100	8,802,138	0,448,140	8,808,326	7,377,057	7,818,885 807,743	8,211,794 902,057	8,636,467 951,750	8,943,443	8,147,588 1,058,274	8,265,508 1,044,378
Other labor income Proprietory' income 7/	647,323 1,128,030	631,617 1,246,541	630,600 1,169,115	629,863 1,187,878	728,138 1,143,735	1,198,170	1,100,508	1,259,005	1,258,241	1,263,588	1,302,114
Ferm preprietors' income	-243	6,173	7,629	8,199	2,630	4,072	4,504	4,130	0,433	3,680	8,138
Nunlerm preprietors' income	1,129,002	1,241,300	1,152,487	1,178,800	1,140,787	1,182,108	1,184,004	1,251,888 8,281	1,251,808	1,258,900 7,554	1,295,978 10,129
Fast annings Manfam annings	2,113 8,000,235	7,305 8,872,831	8,838 8,229,097	11,094 8,415,073	8,177 8,243,751	7,813 8,815,203	8,210 10,294,050	10,835,671	10,319 11,211,020	11,462,888	11,001,872
Private comings	6,267,009	5,004,548	5,540,311	5,802,128	8,343,070	8,708,751	7,014,170	7 348 295	7,603,205	7,907,015	8,042,001
Ag. sarv., fareatry, fishing, and other M	186,631	278,478	205,500	362,602	312,783	332 301	275,247	247,704	235,998	221,385	223,633
Agricultural services	11,978	10,001	13,612	12,115	11,163	13,733	17,153	20.442	23,500	21,081	25,500
Ferestry, failing, and other W	174,053	285,517	251,874	350,407	301,600	318,658	258,094	227,262	213,460	187,284	180,044
Forestry Flating	3,298 170,796	2,854 282,843	3,021 248,953	3,235 347,252	4,087 297,503	4,7 66 313,860	4,675 253,419	5,300 221,603	5,522 207,676	5,781 191,523	193,048
Other M	•		0	•	0	0	0	0	0		0
Mang	655,967	671,763	641,412	802,372 30,980	738,481 46,990	844,713 56,282	631,581 96,995	998,059 09,945	860,434 58,915	907,772 92,492	864,988 63,248
Mutat mining Coal mining	(D) (D)	17, 653 12,230	29,363 11,947	(0)	(0)	(0)	10,655	10,910	12,111	(0)	6
Cill and gas indraction	617,820	834,033	584,481	627 907	676,783	774,336	850,448	820,411	788,340	824,310	707,301
Normatallic minerals, ancept faels	8,229	7,767	5,501 728,502	(D) 636,094	(D) 675,956	(D) 702,463	3,815 805,738	8,900 700,182	7,088 805,789	(D) 880,844	(D) 863,418
Construction General building contractors	1,220,432 357,678	878,587 385,414	728,502 223,298	636,004 101,000	162,672	136,263	154,805	174,011	199,912	206,853	216,837
Heavy construction contractors	332,780	200,201	183,038	171,720	228,943	263,300	227,944	187 373	225,031	253,052	245,629
Special trade contractors Manufacturing	539,057 358,948	401,602 370,124	320,174 411,594	271,494 468,178	284,153 540,543	300,791 562,600	313,967 628,140	338,808 675,605	362,145 849,994	430,129 628,325	430,953 645,985
Durable goods	111,441	113,308	138,882	158,158	182,878	182,758	174,995	185,683	186, 132	100,100	197,234
Lumber and wood products	71,706	81,902	108,367	124,601	143,863	152,208	132,032	146,331	146,248	142,204	142,252
Furniture and Antonia Stano, clay, and glass products	1,454 18,020	(D) 14, 463	(D) 13,412	501 12,950	828 13,181	683 15,050	1,287 15,160	(D) 14.051	1,401	2,220	1,750
Primary metal industries	1,048		844	(0)	(0)	945	1,014	1,973	1,512	1,867	1,263
Fabricated metal products	0,716	5,001	8,005	8,087	8,885 3,109	9,001 3,400	6,180	5,648	5,158 4,384	5,840	11,823
Industrial machinery and equipment Electronic and other electric equipment	4,334 517	3,514	2,111	1,852	(D)	1,362	(D) 1,063	606	786	(0)	8,178 1,853
Motor vehicles and equipment	(C)	(L)	•	(0)	(D)	347	501	124	300	(D)	581
Other transportation equipment	3,673 101	2,556 (D)	3,874	6,092 (D)	8,396 (D)	8,008	6,552 (D)	7,391 (D)	8,665 2,088	8,328 2,598	8,782 2,822
Instruments and related products Miscalianeous manufacturing industries	(0) 3,391	2,476	(D) 2,216	2,501	2,001	1,778	1,558	1,445	1,419	2,313	2,406
Ordnence W	(PB)	(14)	(14)	(14)	(14)	(14)	(14)	(14)	(PI)	(19)	(14)
Nandurable goods Food and kindred products	245,508 131,738	258,738 137,018	274,902 154,317	322,017 197,048	357,885 222,025	388,901 262,037	454,151 300,008	400,012	461,962 306,162	439,157 296,074	449,431 305,027
Tabacco products	(L)		(L)	(L)	(L)	(L)	(L)			RJ	(L)
Tudio mili products	(D)	287	521	(O)	(D)	(0)	(D)	458	(D)	80	(D)
Apparel and other table products Paper and alled products	1,007 25,500	1,006 32,242	001 38.144	1,102	1,125 47,653	1,112 43,304	1,055 44,548	1,281 47,880	1,809 45,825	1,487 (D)	1,344 (D)
Printing and publishing	40,997	46,215	42,841	42,142	44,602	58,122	56,363	56,295	40,738	50,544	50,510
Chemicals and allest products	20,671	18,719	18,438	18,415	21,405	20,430	26,586	27,078	28,804		(0)
Patroleum and coal products Rubbar and mint, plantics products	15,400 1,530	17,120 1,278	17,217 1,007	17,273 1,160	18,328 1,425	26,320 1,796	21, 80 5 1,573	23,757 1,797	28,345 1,813	28,720 1,794	(D) 1,358
Leather and leather products	(0)	161	iμ)	(L)	(0)	(0)	(D)	234	(D)	178	224
Transportation and public utilities	822, 133	771,162	750,724	702,425	1,082,171	918,009 0	988,203	1,070,328	1,131,630	1,173,488	1,100,012
Real-read transportation Trucking and worshousing	(L) 114,340	99,059	98,987	85,488	87,805	114,400	(0)	137,003	138,135	141,608	147,028
Weier transportation	56,820	45,003	43,006	44,000	67,140	62,337	(0)	(D)	(C)	(0)	61,766
Other transportation Local and interaction passanger transit	320,882 28,982	311,388 35,935	320,854 39,295	318,738 32,638	372,838 36,959	431,784 37,388	(D) (D)	(C) (D)	(D) (D)	(D) (D)	588,063 42,753
Transportation by air	190,945	170,236	186,017	181,653	224,245	260,623	267,654	308,524	317,160	340,084	338,844
Pipelines, except astural gas	88,946	88,396	68,118	80,625	73,971	96,900	110,655	127,700	129,063	142,614	139,859
Transportation services Communications	31,215 210,044	30,014	30,651 191,598	35,622 143,047	36,781 144,518	43,928 152,051	47,737 170,575	40,007 183,751	51,042 297,549	53,730 195,646	48,827 197,475
Electric, gas, and sanilary services	120,000	110,063	108,256	108,070	378,671	157,430	150,008	140,320	162,330	105,130	162,260
Wholesale trade	310,130 167,289	204,220 707,740	258,725 731,157	286,743 738,401	275,448	295,871 862,132	304,683 828,781	310,202 875,725	318,578 1,000,998	333,738 1,088,705	338,390 1,107,416
Retail trade Building materials and garden equipment	75,810	57,073	42,742	38,448	43,633	43,478	47,024	50,020	56,872	61,064	63,376
General merchandise starms	78,828	78,804	72,000	74,372	85,708	98,636	96,919	110,001	118,435	147,243	155,286
Food alares Automotive deplace and service stations	129,441 123,650	125,050 105,413	123,062	125,728 107,527	134,632 118,825	148,593 132,421	160,837 134,583	178, 182 132, 118	178,812 142,170	160,385 154,248	184,780 181,947
Assessed and accessory stores	32,601	27,121	25,733	23,298	23,233	26,530	33,437	29,345	28, 143	27,701	28,780
Hems familure and famishings stores	40,742	46,193	35,018	31,008	34,482	38,088	38,027	32,138	32,455	37,074	38,563
Eating and drinking places Mincellaneous relail	241,012 137,018	229,530 139,542	201,001 129,504	287,014 131,350	214,257 148,333	221,794 169,658	240,383 172,654	257,987 183,514	258,723 100,500	288,329 168,550	280,819 195,978
Finance, insurance, and real estate	301,010	385,144	378,642	316,304	296,000	313,008	332,030	367,384	417,283	435,834	441,927
Dependent & nen-depository institutions Other finance, insurance, & real earlies	100,780 221,015	105,411 229,733	147,163 231,470	131,001 185,303	120,047	115,998 187,282	122,843 210,088	131,211 236,093	146,094 260,189	157,603 278,231	1\$1,718 290,211
Security & commodity brokers	14,008	15,500	15,412	14,000	12,670	13,202	14,005	17,023	18,585	17,844	10,148
Insurance certiers	41,362 43,630	41,188 47,587	37,734 46,180	36,737 46,017	37,815 46,161	30,810 47,463	48,715 48,218	42,215	44,004 52,040	45,828 85 136	47,413 58,879
Insurance agents, brokers, and services. Real episte	43,630 57,728	47,567 53,622	46,189 80,921	46,017 46,318	46, 161 36,607	47,483 41,411	46,309	44,935 64,110	52,040 83,086	80,130 84,631	83,376
Cambined real estate, insurance, etc. 10/	-858	-516	-425	(14)	(14)	(14)	(14)	00	00	(14)	00
Huiding and other Investment offices.	84,885 1,477,820	72,335 1,441,461	84,848 1,377,998	48,371 1,473,083	40,300	56,447 1,528,364	50,878 1,830,634	42,942 2.063.091	78,008 2,171,516	74,593 2,246,971	74,408 2,330.641
Hatals and other indging places	66,622	80,224	80,870	80,738	101,429	112,474	114,300	124,029	128,004	135,574	130,005
Personal services	71,850	77,672	72,148	78,502	71,980	85,842 13,818	85,807 12,842	66,129 14,455	74,419 15.440	75,341 15,945	74,878
Private basesholds Business services	8,296 308,704	8, 198 286, 133	8,584 201,242	10,772 229,820	11,001 275,023	13,018 297,212	12,842	14,496 327,852	13,449 328,712	18,045 325,577	17,000 330,400
Auto repair, services, and parking	76,180	64,138	80,279	63,246	87,489	102,468	76,646	78,721	76,843	86,601	90,837
Miscelisheous repair services Amusement and recreation services	46,067 32,750	58,748 40,885	44,1 88 43,070	42,998	44,033	51,181 54,758	46,837 64,217	38,467 71,852	44,032 80,247	56,050 76,076	50,588 81,487
Maken pictures	21,047	25,170	20,996	20,001	18,354	16,987	17,946	17,292	21,595	16,398	17,711
Health services	309,209	318,522	316,023	334,882	378,105	430,649	495,953 132,453	548,915	575,912	586,545	612,094
Legat services Educational services	102,555 28,145	104,055 21,315	105,998 22,820	110,700 24,031	100,214 28,414	122,543 29,323	33,477	127,943 34,803	130,998 30,640	131,250 40,917	127,008 38,671
Social services 11/	88,489	96,813	80,005	98,824	101,005	108,427	110,002	128,541	138,142	131,573	146,435
Museuma, butanical, zaolegical gardens Mambarship argunizationa	561 68,032	554 78,005	417 99,319	1,016 78,425	929 85.503	1,198 83,127	1,485	1,452	1,588 134,487	1,568 154,420	1,868 163,634
Engineering and monopernent services 12/	(14)	(14)	(N)	211,001	248,255	201,500	289,038	303,005	322,477	318,712	350,439
Miscellaneous services	250,135	200,541	185,788	27,357	36,854	30,489	52,807	62,403	78,388	90,875	10,956
Gevenment and gevenment enterprises Federal, civilian	2,812,137 508,518	2,998,393 524,309	2,008,788 548,890	2,762,953 560,543	2,900,681 016,863	3,105,452 897,961	3,279,000 718,438	3,469,676 772,239	3,607,824 823,523	3,865,873 789,300	3,559,271 789,455
Millery	481,417	400,144	531,152	558,100	581,328	633,947	880,585	728,743	725,437	630,408	841,028
State and local State	1,844,204 725,030	1,677,638 732,253	1,806,754 864,841	1,613,250 704,642	1,700,489 759,100	1,803,544 913,630	1,884,877 858,020	1,998,994 975,703	2,050,704	2,123,008 915,300	2,137,799 817,150
Locat	818,174	945,998	823,813	908,808	641,388	969,914	1,038,457	1,112,991	1,163,778	1,207,700	1,229,634

Seurce: USDC, Bureau of Economic Analysia, May 1998

_

• •

Appendix C: Anchorage Personal Income and Earnings - in nominal dollars

	Appendix C. Alichora	ye reison	at meone		mys – m					
Yeera	1,975	1,976	1,977	1,978	1,979	1,960	1,981	1,982	1,963	1,964
Personal income (theusands of dollars)	1,701,530	2,084,794	2,297,438	2,296,100	2,400,152	2,617,288	3,158,121	3,849,730	4,383,882	4,725,990
Nonferm personal income	1,701,530	2,084,784	2,297,438	2,298,100	2,400,152	2,677,299	1 158 121	1,649,739	4,383,862	4,725,000
Farm income 2/	0	0	8	0	0	0	9	0	0	0
Population (number of persona) 3/ Per capita personal accime (dollars)	105,035	174,498 11,833	177,003 12,000	179,642 12,793	178,825 13,422	175,808 15,228	180,969 17,451	195,216 10,720	211,028 20,821	229,254 21,457
Earnings by place of work less: Personal cont. As social insurance: 4/	1,587,088 80,058	1,815,812 95,142	2,158,562 107,000	2,135,248 107,995	2,208,200 110,007	2,438,133 129,980	2,820,331 158,968	3,336,107 188,146	3,782,483 212,216	4,153,594 233,061
plus: Adjustment for residence Sf	-20,843	-2,055	-42,442	-64,272	-40,874	-67, 199	-28,193	-41,572	-44,518	-74,181
equals: Not earnings by place of residence plus: Dividence, interest, and rest. Of	1,488,187	1,818,715	2,008,119	1,982,982	2,028,788	2,251,004	2,635,138	3,106,300	3,525,747	3,845,772
plus: Comparis, married, and raist of	114,521	134,827 111,452	155,843 135,445	187,208 147,812	218,787 152,588	244, 998 191,338	291,844 231,138	348,710 394,840	439,462 429,653	500,784 379,333
							-	-	-	
Wege and salary diabursements Other labor income	1,373,562 42,908	1,633,607 117,780	1,818,788 157,198	1,766,452 159,154	1,823,981 144,380	2,032,541 101,014	2,300,255 100,704	2,814,003 231,051	3, 123,690 274,278	3,360,657 283,111
Proprietors' income 77	138,000	185,146	178,586	210,643	237,630	244,578	250,372	289,443	304,515	489,628
Parm proprietors' income Nanierm proprietors' income	0	9 185,146	0 178,586	0 210,643	8 237,839	0 244,578	0 250,372			
Farm apprings	136, 908 0	0	0	210,043	237,030	244,376	200,312 8	280,443 0	384,515 0	499,626 6
Nonform earnings	1,587,088	1,815,812	2,150,552	2,135,249	2,208,280	2,438,133	2,870,331	3,338,107	3,782,483	4,153,594
Private earlings	1,110,578	1,306,500	1,502,315	1,528,789	1,554,755	1,734,152	2,037,025	2,483,785	2,815,607	3,121,912
Ag. stary., forestry, fishing, and other &	2,829	6,005	7,111	15,225	20, 163	15,158	5,555	8,627	8,812	8,837
Agricultural services Forestry, fishing, and other &	1,848 1,289	1,917 4,779	2,243	2,282 12,983	2,111	2,242 12,043	3,898	4,985 1,632	5,787 4,025	7,578 1,359
Ferentry	ш. Ц	ι.	ີພ		ហ	μ.	, n			140
Fishing Other W	1,250	4,730	4,848	12,943	18,079	12,842	1,847	1,634	3,005	1,210
Maring	8 38,573	0 46,300	0 52,244	74,053	71,998	124,542	0 147,248	196,083	0 201,535	225 608
Idelat mining	(0)	(D)	(0)	(0)	(0)	(D)	(D)	7,146	5,675	6,286
Cool mining CB and gas edirection	479 37,273	214 47, <u>22</u> 7	334 50,146	200 72,052	204 74,4 63	294 118,114	276 136,994	384 180,257	354 194,998	588 218,943
Nonmotallic minorals, except fuels	(0)	(D)	(0)	(0)	(0)	(0)	(D)	276	540	813
Construction	284,016	301,200	420,636	303, 160	296,252	316,783	345,729	481,587	554,432	634,198
General building contractors Heavy construction contractors	81,804 88,041	75,081 122,135	78,227 141,000	42,790 52,143	88,695 81,954	80,746 83,871	92,972 78,848	135,053 97,730	180, 170 88, 787	210,518 103,732
Special trade contractors	133,071	163, 184	200,002	108,227	147,802	152,174	173,000	228,188	274,485	310,948
Manufacturing Durable geode	36,650	35,808 17,621	47,121 20,937	\$1,118 21,144	\$2,639 15,818	55,000 29,305	64,457 28,499	71,343 31,683	78,695 33,639	98,058 35,338
Lamber and wood products	2,879	2,947	5,003	5,015	4,300	4,988	8,994	5,744	8,000	7,954
Furniture and Returns	375	300	540	(L)	-1, 132	(L)	487	452	1,155	1,245
Stane, clay, and glass products Primery metal industries	7,318 (D)	8,113 (D)	7,603 (D)	7,412 (D)	5,251 (D)	5,6Q4 (D)	10,818 (D)	12,726	13,278 784	14, 142 (D)
Fabricated metal products	3,115	2,833	3,666	4,113	3,910	4,881	5,587	5,408	3,156	3,307
Industrial machinery and equipment Electronic and other electric equipment	1,478	1,711	1,417	1,271	1,410	2,072	2,463	2,700	2,710	2,874
Mater valicies and equipment	. (0) ເມ	(D) 59	(C) 11	(D) 107	(D) 153	(D) 104	(D) 129	(C) (D)	(D) (D)	716 (D)
Other transportation equipment	146	148	156	146	296	377	453	\$17	m	1,118
Instruments and related products Macalleneous menufacturing industries	(D)	(D) 1,001	(D) 1.384	(D) 1.366	(D) 1.424	(D) 1,781	(D) 2 214	(D) 2.586	(D)	(0)
Ordnance &	(10)	(29)	(00)	(14)	(14)	(10)	(N)	(04)	2,486	2,825 (M)
Nondurable goods Food and kindned products	14,343 5.506	18,185 7,455	20,184	20,974 10,448	38,721	35,323	34,987	38,050	43,048	44,721
Tobacco producta	محمد د (L)	/,466 (L)	10,032 (L)	10,4 00 (L)	11,862 (L)	11, 344 (L)	12,008 (L)	12,303 (L)	11,063 (L)	18,975 (D)
Testile mill producto	(0)	(0)	(D)	(D)	(D)	(P)	(D)	146	216	(D)
Apporal and other tashin products Paper and allied products	135 (D)	212 (D)	411 (D)	522 (D)	646 (P)	(D)	289 (D)	504 (D)	586	
Printing and publishing	7,008	8,625	12,1122	14,963	20,804	18,630	20,547	24,582	(D) 28,297	. (D) 31,287
Chemicsia and allied products Petroleum and ceal products	147 500	115	138	171	107	107	0	(D)	(0)	(D)
Rubber and mint, plastics products	500	600 625	1,092	2,424	1,998 585	3,247 702	677	(C)	(C) (D)	(D) (D)
Loother and loother products	(0)	(0)	(D)	(D)	(0)	(D)	(D)	(0)	(0)	(D)
Transportation and public utilities Represent transportation	178,301 4,467	200,575 5,337	226,805 5,278	248,764 5,381	250,903 5,500	270,303 5,543	324,223 5,502	341,867	358,771 132	364,675 78
Trucking and warehousing	48,834	47,384	42,454	41,001	41,079	48,357	54,918	(D)	(0)	(0)
Weter transportation Other transportation	7,462 93,584	10,727 73,022	27,103 77,738	13,821 111,277	18,414 118,484	8,117	8,913 156,297	11,327	14,750	14,632
Local and interaction pessenger transit	(D)	(<u>1</u> 60)	(0)	(0)	(0)	121,583 (D)	(D)	(D) 3,151	(D) 3,461	(D) 8,306
Transportation by air	51,518	60,322	64,891	72,172	83,990	87,884	115,487	118,363	125,957	138,384
Pipelines, entropt volumi gas Transportation services	(0) 5,184	(D) 4.953	(D) 4.851	(D) 5.873	(C) 1.685	(D) 7.516	(D) 1,224	(D) 132	(D) 11,658	(D) 10,111
Communications	38,000	51,138	\$3,963	52,796	57,540	60,542	67,904	70,636	75,453	77,083
Electric, gas, and sanihory services Whelessie tracie	15,685 85,891	20,909 100,002	23,051 103,358	24,039 110,578	24,878 112,025	25,201 124,000	38,869 146,603	38,294 188,598	46,598 210,155	44,588 230,254
Fighel trade	148,544	175,325	198,603	215,315	216,614	234,788	288,718	350,077	433,288	481,678
Building meterials and garden equipment	10,030	13,367	10,801	18,248	17,807	18,184	28,128	37,100	44,714	43,750
General marchendise atores Food stores	18,753 16,178	21,862 20,641	22,779	25,329 28,584	25,998 28,479	27,780 30,963	30,603 36,153	31,907 44,700	36,000 51,752	36,612
Automotive dealers and service stations	30,082	33,613	35,315	33,057	35,286	36,515	42,415	51,378	01,172	71,491
Apparet and accessory atorsa House furniture and furnishings atorsa	5,007 5,417	8,816 8,998	8,462 7,862	8,950 8,070	8,168 8,224	8,405 8,575	11,731 12,550	14,204 18,771	10,040 20,019	17,575 31,000
Eating and drinking places	30,035	43,220	47,010	57,023	57,461	63, 159	81,834	101,083	126,460	128,000
Miscellaneous retail Finance, insurance, and real estate	22,844 71 582	29,998 84,892	32,810 102,243	36,070	38,281 115,084	40,241 131,230	48,987 150,847	59,076 199,122	67,702 229,024	74,544 258,215
Depository & non-depository institutions	25,702	34,700	42,247	47,748	50,255	53,811	62,514	78,301	88,326	111,300
Other finance, insurance, & real astate	45,770	88,162	59,960	88,405	67,639	77,410	98,433	109,821	132,998	144,998
Becurity & commodity brokers Insurance corriers	(D) 8,672	(D) 14,715	(D) 29.299	(D) 18.302	(D) 18,295	(D) 21,647	(D) 21,610	(D) 24,783	(D) 28,242	(D) 33,133
Insurance agents, brokers, and services	6,167	11,157	13,000	14,005	14,430	17,028	10,718	23,622	25,148	28,034
Real autoio Combined real astale, insurance, etc. 107	20,573	27,728 (D)	10,796 (D)	20,420 (D)	27,540 IDN	25,201 (D)	28,303 (D)	29,804 (D)	44,553	48,074
Haiding and other investment offices	5,318	4,156	3,233	2,770	3,261	8,754	12,918	22,172	21,216	(D) 23,597
Services	291,132	367,582	432,984	384,404	400,137	400,061	500,544	850,534	741,825	830,887
Holais and other indging places Personal services	14,595 11,673	17,840 13,635	19,503 15,217	21,829 16,877	24,981 16,995	27,848 18,293	37,674 20,367	44,180 26,020	42,205 35,397	48,318 41,759
Private households	(0)	(D)	(D)	(O)	2,013	1,940	2,378	2,783	3,140	3,998
Business services Auto supeir, services, and parting	91,109 10,532	131,4 37 13,3 63	157,138 14,020	10,050	80,048 14,634	87,388 15,393	111,306 10,381	128,754 23,107	162,609 26,030	170,931 36,350
Miscellaneous repeir services	4,501	4,980	5,993	6,336	8,813	8,138	10,478	13,223	15,310	38,358 18,501
Anweithert and regrestion services	1,200	1,727	2,451	3,107	4,711	4,302	4,830	8,800	10,353	13,218
Mation pictures	(D) 43,634	(D) 50,177	(D) 72,775	(D) 88,844	(D) 88,458	(D) 69,997	(D) 113,998	(D) 141,450	(D) 153,642	(D) 171,751
Health services	21,536	27,038	33,751	38,987	41,810	48, 187	\$1,816	63,000	67,028	73,707
Legal services		5 004	5,412	1,465 20,636	7,725 22,904	8,455 27,824	7,600 30,842	8,254 33,319	8,359	8,495 34,383
	4,885	15.0%	12 797							
Legal services Educational services Becial services 11/ Museume, batavical, zeological gendens	4,805 12,488 (D)	15,039 (D)	18,792 (O)	ത	(O)	(D)	(D)	(0)	37,738 (D)	(P)
Legal services Educational services Becial services 11V Messawa, betanical, zeological gentans Memberzhip organizations	4,885 12,488 (D) 24,034	(D) 24,555	(O) 27,143	(D) 23,454	(D) 38,083	(D) 30,478	(D) 38,842	(D) 38,309	(D) 30,858	(D) 31,817
Legal services Educational services Becial services 11/ Museume, batavical, zeological gendens	4,805 12,488 (D)	(0)	(0)	ത	(D) 38,083 (M) 82,485	(D)	(D)	(0)	(0)	(D); 31,817 (N);
Legal services Educational services Bucia services 11/ Messeure, tetenical, sociegical gardens Messeure, to especiations Engineering and manegement services 12/ Macedaneous services Gevernment and gevernment exterprises	4,885 12,486 (D) 24,034 (H) 46,952 478,489	(D) 24,555 (N) 48,787 517,498	(0) 27,1143 (14) 54,477 594,287	(D) 29,454 (H) 57,678 805,480	(D) 38,083 (M) 82,485 851,525	(D) 30,478 (N) 78,049 703,991	(C) 38,842 (46) 111,777 783,308	(D) 38,309 (N) 122,967 872,322	(D) 30,856 (H) 138,577 998,578	(D) 31,817 (N) 163,194 1,691,982
Legal services Educations services Bacial services 1V Meseurne, batanical, zeological gardens Meselerzing and menegenent services 12 Miscolanous services	4,865 12,486 (D) 24,034 (N) 46,852	(D) 24,555 (N) 48,757	(0) 27,943 (14) 54,477	(D) 29,454 (H) 57,670	(D) 38,083 (M) 82,485	(D) 30,478 (H) 78,049	(D) 38,842 (H) 111,777	(D) 38,399 (N) 122,987	(D) 30,056 (H) 138,577 998,679 279,058 188,347	(D) 31,017 (N) 163,194 1,631,982 384,275
Legal services Educations services Becial assivices 11/ Masseums, betanical, asological gardens Masseberzhip organizationa Eggineering and management services 12/ Macelaneous services Genetroment and genetroment exterprises Federal, coldan Millingy Bate and local	4,865 12,468 (D) 24,034 (M) 44,952 4174,469 174,969 127,532 172,962	(D) 24,555 (M) 48,787 517,466 108,419 127,089 293,918	(0) 27,143 (N) 54,477 204,287 204,174 131,730 228,343	(0) 29,454 (14) 57,678 605,480 207,791 138,052 250,637	(D) 38,083 (N) 82,485 851,525 220,284 148,857 281,374	(D) 30,476 (N) 76,949 703,969 703,9524 160,387 120,089	(D) 38,842 (M) 111,777 783,308 236,188 172,828 374,482	(D) 38,309 (N) 122,987 872,322 254,849 190,487 428,899	(D) 30,056 (M) 138,577 998,679 279,058 188,347 467,008	(D) 31,017 (N) 163,194 1,031,082 384,270 207,033 520,375
Legit services Educational services Becial services 11/ Messeums, hetenics), sociegical gardens Messeums) organizations Engineering and messegement services 12/ Minestin-ocus services Gevenment and geveniment exterprises Federal, civilia	4,865 12,468 (D) 24,054 (M) 44,952 47,469 174,969 174,952	(D) 24,555 (N) 46,767 517,466 188,419 127,000	(0) 27,943 (0) 54,477 504,287 204,174 131,730	(0) 29,454 (14) 57,678 605,480 207,791 138,052	(D) 38,083 (H) 82,486 851,525 228,294 146,857	(D) 30,478 (H) 78,049 703,991 223,524 160,397	(D) 38,842 (M) 111,777 783,308 236,188 172,628	(D) 38,309 (N) 122,997 872,322 254,849 190,487	(D) 30,056 (H) 138,577 998,679 279,058 188,347	(D) 31,917 (N) 163,194 1,691,982 364,279 267,033

Searce: USDC, Bursau of Economic Analysis, May 1998

Appendix C: Anchorage Personal Income and Earnings - in nominal dollars (Continued)

Years	1985	1966	1987	1963	1949	1990	1981	199.2	1993	1994	1995
Personal income (thousands of dallers)	5,089,442	5,027,059	4,748,724	4.755.991	5,100,979	5,580,041	5,902,992	6.200.750	8,621,663	1.907.051	7.058.549
Nonlarm personal ecome	5,000,442	5,027,059	4,748,724	4,755,991	5, 100, 979	5,586,841	5,902,982	8,298,750	8,621,863	8,997,051	7,056,548
Fam acome 2/ Papulation (number of parsons) 3/	228,648	225,005	225,170	224,371	225, 374	227,570	234,994	245,191 25,840	240,577 28,532	251,430 27,471	250,054 28,129
Per capita personal income (dollars)	22,334	21,888	21,099	21,197	22,848	24,559	25,129	-			5,562,583
Earnings by place of work. Next: Personal cant, for secial insurance. 47	4,300,300 255,012	4,345,540 250,971	4,009,845 248,880	4,024,305 259,099	4,333,844 282,771	4,738,190 310,319	4,899,584 330,557	5,296,437 341,847	5,508,503 361,830	5,623,277 373,524	370,995
phon: Adjustment for residence: 5/ aquals: Net asmings by place of residence:	-121,509 4,002,989	-175,040 3,010,720	-195,050 3,627,007	-195,862 3,570,436	-163,660 3,667,413	-230,447 4,100,430	-245, 153 4,413, 99 4	-238,321 4,686,188	-250,782 4,883,881	-242,033 5,007,728	-220,287 5,001,261
plas: Dividence, interest, and rent. B/ plas: Transfer payments	508,583 502,990	574,252 542,081	555,500 586,157	588,081 616,975	813,580 666,979	665,560 738,951	860,937 808,671	721,994 875,967	758,637 667,675	680.052 1,098,279	984,224 1,671,044
Wege and salary disbursaments	3,508,144	3,435,785	3,202,909	3,214,244	3,482,116	3,011,723	4,003,783	4,201,958	4,401,400	4,505,858	4,472,417
Other laber income President' income 7/	317,380 553.847	318,107 568,974	310,677	302,678 507,463	335,955 515,773	380,200	438,808 547,006	460,232 603,248	500,558	518,683 588,936	400,012 621,334
Fam proprietors' income Needers proprietors' income	0	0 500,674	556,300	0 507.483	0 515,773	0 534,204	8 547,005	0	804,483	596,638	0 621,334
Farm apprings	0	•	0 4,059,945	0	0 4,333,844	0 4 736 100	0	0 5,285,437	5,508,593	5,623,277	0
Nantura autoinga Private saminga	4,380,380 3,277,883	4,345,548 3,195,483	2,911,921	4,024,305 2,858,073	3,115,462	3,434,875	3,608,012	3,754,038	3,922,058	4,663,581	4,948,271
Ag. serv., ferestry, fishing, and other &	38,779	47,125	48,829	55,923	54,737	\$5,232	44,676	40,650	48,114	28,736	41,130
Agricultural services Ferastry, fishing, and other &	7,500 23,161	7,083 48,042	8,412 38,517	67	(C) (C)	(C) (C)	3	12,531 28,119		(D) (D)	(D) (D)
Ferality Fishing	70 23,142	78 38,909	79 38,439	(Č) 48,594	(D) 47,208	(D) 46,081	(D) 33,265	1,294	(D) 23,791	(D) 22,990	(0) 23,260
Other & Mining	0 285.089	0 365,715	0 348,434	0 300,847	0 417,717	0 459,071	0 509,282	0 461,431	8 458,028	9 461,297	9 302,598
Matel mining Cast mining	4,645	8,368	(C) 1,365	11, 624 82	6,859 (L)	(0) (1)	2,507 0	1,836 0	-50 0	1,517	841 161
Oil and gas extraction Nonmetallic minerals, except faels	288,838	377,000 (C)	(U)	300,025	408,7% (L)	457, <u>12</u> 8 (D)	505,909	477,042 2,553	455,474	447,429	379,231
Construction	608,199 199,598	529,619 171,803	400,201 128,431	315,787	352,115	385,462 72,574	389,463 78,212	359,008	448,778	402.071	474 522
General building contractors Heavy construction contractors	100,627	118,331	68,744	71,478	108,000	158,746	143,081	95,909	127,982	139,852	132,766
Special trade contractors Ménufacturing	288,779 88,188	239,500 88,213	191,000 63,718	146,348 62,836	150,567 04,000	158,148 72,499	157,570 88,711	175,224 88,539	208,348 82,059	229,300 98,999	230,173
Oursbie goods Lumber and wood products	32,271 5,000	23,148 3,142	21,218 3,010	18,132 1,510	28,000 1,062	19,993 1,747	23,219 3,695	12,250 11,819	32,290 10,001	38,016 18,268	46,115 6,567
Furniture and febures Stone, eley, and glass products	1,454 11,234	(D) 8,568	(D) 8,507	501 0.647	828 7,124	883	1,287 5,970	(0) 7,161	(D) 8,367	1,882	1,307 9,534
Primary motel industries Fabricates metal products	936 3.000	559 3,858	(D) 3,062	(D) 2,748	(D) 2,007	(D) (D)	(D) 2.882	1,817	882 3,138	1,270	(D) 3,067
Industrial mechinory and equipment Electronic and other electric equipment	1,003	3,005	1,738	1,209	2,300 (D)	2,000	3,812	3,039 (D)	3,797	5,110	6,367 1,523
Motor vehicles and equipment	(0) 2,036	(D) 753	0 315	(D) 525	(D) 1,230	347	581 1,848	124 787	365	(D)	501 910
Other transportation equipment instruments and related products	(0)	(D)	(D)	(D)	(D)	1,040	(D)	(0)	(D)	(0)	(0)
Miscellaneous menufacturing industries Ordnance M	2,471 (M)	1,750 (NI)	1,505 (M)	1, 006 (M)	2,243 (M)	1,481 (H)	1,584 (NS)	932 (M) 57,280	1,142 (14) 40,700	2,021	2,199
Nondurable goods Food and hindred products	47,917 11,711	48,073 10,005	42,400 12,403	44,400 14,000	43,901 12,762	52,446 15,378	88,482 21, 867	57,280 15,536	48,708 12,598	52,980 13,820	54,378 13,995
Tabacco producto Tantilo mili producto	() ()	(L) 158	പ ത	പ ത	(L) 280	6) (1)	35	(L) 444	ц.	ц,	ц.
Apparat and other tasks products Paper and allied products	634 (D)	867 (D)	484 (D)	\$14 (D)	508 (D)	\$17 (O)	436 (O)	(C) (D)	(D)	(C) (C)	(D) (D)
Printing and publishing Chamicals and allied products	33,661 (D)	32,722 (D)	28,430 (D)	27,005 (D)	29,323 (D)	35,290 294	40,040 (D)	37,275 (D)	32,094 (D)	33,993 2,754	34,651 2,349
Palsoloum and used products Rubbar and miss, plantics products	(D) . (D)	250 (D)	0	204 819	(D)	• (D)	0 848	0	() ()	0 1,397	100
Louther and louther products Transportation and public utilities	(D) 383,566	181 383,094	300.431	388.710	(D) 433,959	(D) 478,510	(L) 527,754	6 568.032	(D) 631,099	(C) 654 987	0
Relived transportation Tracking and warehousing	(L)	(D)	 (D)		(D)	0	(0)	(D)	(D)	(D)	(D)
Weier transportation Other transportation	13,819	11,301 (D)	11,698	16,820 (O)	11,842 (O)	12,051	13,918	19,130	22,110	29,015	27,188
Local and interaction pessanger tranelt	12,144	13,900	(D) 12,180	6,720	10,000 144,355	11,814	(0) 11,257	(D) 10,798	(D) 10,336	(C) 8,450	(D) 12,638
Transportation by air Pipalines, ancept natural gas	113,575 (D)	(0)	128,399 (D)	124,683 (D)	(0)	194,381 (D)	163, 192 (D)	215,400	222,000 (D)	235,700 (D)	231,897 (D)
Transportation services Communications	21,034 81,772	28,503 62,777	18,291 62,060	21,005 75,559	24,148 78,232	28,820 82,089	32,994 97,082	33,579 105,589	38,317 125,791	39,091 116,598	33,983 107,348
Electric, gan, and sanihory services Wholesale trade	52,007 237,114	52,819 218,286	48,683 188,044	47,005	74,015 200,442	70,622 215,150	81,383 224,081	62,705 231,085	80,930 229,567	68,773 238,792	56,188 246,282
Retail trade Suilding materials and garden equipment	478,209 36,119	435,963 28,330	380,746 20,567	481,330 18,199	437,218 21,389	482,015	488,862 38,531	508,340 21,663	507,500 28,700	542,148 28,430	557,909 29,139
General merchandise stores Food stores	41, 146 92, 814	38,631 68,710	38,104 58,448	38,891 58,666	42,227 61,743	50,811 60,828	53,484 70,685	55,958 62,733	81,879 88,318	70,208 97,503	63,667 63,528
Automotive dealers and service stations Apparel and accessory stores	72,813	60,679 15,345	58,950 14,394	63,361 13,218	78,030	75,263 15,713	75,076	73,148	75,400 15,954	81,791 14,598	68,713 16,718
Home fumiliars and fumishings stores Eating and disking places	31,520 141,007	28,620 138,558	23, 168	28,029	22,248 130,103	25,791 144,721	25,031 140,091	22,168 143,546	22,002 134,300	28,195 136,766	28,598 144,083
Miscolinvous retail Finance, insurance, and rest estate	72,936 283,838	72,275 299,762	67,653 260,415	88,901 216,169	76,248	82,360 204,057	78,221 216,388	\$3,005 238,715	63,974 273,639	64,594 273,297	68,085 290,994
Depository & non-depository institutions Other linence, insurance, & real estate	118,025	119,805 148,817	108,029 152,300	67,819 116,349	87,001 112,377	\$1,553 122,504	88,588 129,710	63,160 145,520	167,105	114,434	112,002
Security & commodity brokers	(D) 34,861	(D) 34,634	(D) 32 223	13,139	11,123	11,782	13,958	15,712	17,120	16,514	178,392
Insurance carriers Insurance agents, brokers, and services	30,211	31,000	30,690	38,839 31,174	32,446	34,833 34,138	36,300 33,005	36,838 36,619	38,375 38,000	30,319 30,990	40,083
Real adate Cambined real adate, insurance, etc. 197	37,798 (D)	34,985 (D)	47,235 (D)	28,779	29,512 (M)	27,438 (19)	30, 107 (14)	48,102 (19)	51,286 (H)	48,027	58,323 (M)
Holding and other investment offices Services	38,735 887,835	38,278 876,054	28,999 835,941	13,427 852,253	8, 108 948, 885	14,205 1,091,983	18,573 1,125,835	18,107 1,218,258	21,001 1,252,400	21,027 1,284,385	28,648 1,328,300
Holeis and other ledging places Personal services	48,437 48,735	46,262 51,798	48,442 48,237	48,036 48,865	50,000 44,937	84,335 42,248	04,400 44,877	78,007 (D)	88,498 (D)	55,634 46,874	55,298 48,438
Private heuseholds Businese sarvices	4,381 183,427	(D) 175,030	(D) 161,909	5,910 139,465	(D) 164,838	7,271 188,583	7,170 170,425	8,097 197,387	8,623 188,973	8,803 222,354	8,533 223,858
Auto repair, services, and parking Miscellaneous repair services	41,107 18,750	38,044 18,293	35,510 15,194	37,538	38,029	43,991 28,130	45,500 20,504	48,353 18,032	45,491 19,438	\$3,642 22,388	\$7,170 22,587
Amusament and recreation services Motion pictures	20,955 17,562	25,821 21,300	27,875 17,907	25,297 15,913	28,596 13,626	12,100 12,908	40,674	43,994	38,227 15,512	43,158 12,158	58,552 13,414
Health services Legal services	175,583	183,814 82,828	184,508 88,179	105,533 90,259	217,562	238,148 162,321	258,608 167,588	317,121	325,613	328,687 103,085	337,388 160,542
Educational pervices Bocial pervices	11,748 36,854	13,229	14,997 40,295	15,300 41,004	17,000	18,000 50,247	21,218	21,798	24,814 54,651	26,348	24,818 81,167
Museums, betenical, zeelogical gerdens	10	(0)	(0)	572	(D)	90,247 673 33,798	943 943 38,842	885	886	38,738 791 48,583	100
Membership organizations Engineering and management services 12/	29,440 (H)	28,397 (NF	27,677 (10)	27,413 128,089	38,191 151,455 25,874	33,788 177,873 27,554	100,000	(D) 200,729 30,909	(D) 220,710	40,503 221,253 20,765	48,659 242,186
Miscellaneous services Gevenment and gevenment enterprises	104,407 1,102,507	148,814 1,150,143	124,447 1,157,824	16,878 1,174,312	25,874 1,218,382	1,301,321	13,400 1,361,562	1,511,401	34,825 1,583,863	1,559,095	38,776 1,544,292
Federal, civilian Military	281,671 217,630	298,949 247,931	322,736 262,604	351,918 291,895	381,000 272,378	300,500 201,621	420,768	484,185	514,418 334,270	408,442 388,838	478,447 311,235
State and local State	502,798 255,892	803,394 254,628	572,584 238,000	580,500 241,722	584,907 280,991	818,111 284,041	050,625 312,700	713,558 328,189	736, 166 339, 528	781,418 344,829	754,810
Lacal	338,909	348,735	335,618	318,778	324,018	335,070	348,857	387,357	368,637	418,467	467,681

Source: USDC, Burgane of Economic Analysis, May 1958

McDowell Group, Inc.

Ł

ļ

Appendix C: Kenal	Peninsula Bo	rough Personal	Income and Ea	arnings – i	in nominal dollars
-------------------	--------------	----------------	---------------	-------------	--------------------

Years	1975	1976	1977	1978	1979	1960	1981	1982	1983	1964
Personal income (likeusands ef dollars) Nomfami personal income	(N) (N)	(M) (N)	(M) (M)	(N) (N)	303,586 303,309	348,082 347,822	406,751	487,507 487,329	545,033 544 950	507,293 507,503
Faim income 2/ Pepulation (mumber of parsons) 3/	(14)	(94)	(N)	(N) (N)	257 23,524	25,653	348	-467,325 178 29,567	74	-300
Per cepite personal income (dollars)	(M) (M)	(M) (M)	(N) (N)	(M) (M)	23,524	13,586	15,010	20,587 10,477	33,225 18,404	38,038 18,575
Earninge by place of work lease: Personal cost, for secial insurance, dr	(14)	(14)	(14)	(14)	251,279	283,588	328,622	350,218	388,408	451,280
plat: Adjustment for residence S/	(14) (14)	(14) (14)	(N) (N)	(N) (N)	12,449 13,581	14,550 18,805	18,303 22,310	19,247 45,765	21,300 45,584	24,873 31,867
equals: Hat earnings by place of residence plas: Dividence, interest, and rest: &/	(M) (N)	(M) (M)	(M) (M)	(N) (N)	252,301 29,958	287,841 33,658	332,629 38,548	376,736 48,737	412,632 63,112	458,183 75,440
plus: Transler payments	(M)	(14)	(14)	(14)	21,517	28,585	34,574	62,034	68,269	63,861
Wage and salary disbursaments Other labor income	(M) (M)	(M) (N)	(N) (N)	(N) (N)	177,013 10,000	212,530 22,312	262,358 28,584	277,038	293,836 32,811	337,008 38,192
Proprietors' income 77 Farm proprietors' income	(N) (N)	(N) (N)	(N) (N)	(N) (N)	54,467 240	46,735	37,000	43,096 (L)	81,791	78,191
Nonform proprietors' income Facto carringa	(N) (N)	(N) (N)	(14) (14)	(M) (M)	54,210 257	48,488	37,464 348	43,073	01,827 74	78,523
Nanistra corringa Privato corringa	(N) (N)	(N) (N)	(N) (N)	(H) (H)	251,022	283,328 236,473	328,274 274,486	350,040	300,334 315,210	461,598 367,287
Ag. serv., ferestry, fishing, and other &	(14)	(14)	(14)	(N)	22,457	16,294	5,142	4,573	8,957	8,580
Agricultural services. Ferenty, fabing, and other &	(N) (N)	(N) (N)	(M) (M)	(N) (N)	214	281 18,013	300	317 4,250	427	705 7,875
Farcely Fishing	(N) (N)	(N) (N)	(14)	(94)	(L)	(L)	(L)	(L)	(L)	87
Citer or Mining	(94)	(14)	(M) (M)	(H) (H)	22,230	15,000	4,741	4,258	9,487	7,778
Matel mining Cast mining	(M) (M)	(M) (M)	(M) (M)	(M) (M)	32,584	33,465 527	46,371	47,722 (D)	38,091 (D)	38,348 (D)
Oil and gas extraction	(N) (N)	(M) (M)	(14) (14)	(14) (14)	51 31,975	77 32,713	(L) 45,219	(L) 40,432	(L) 38,621	(L) 38,904
Nonmutallic minerals, accept fuels Construction	(M) (M)	(M) (M)	(M) (M)	(M) (M)	252 24,477	140 37,800	128 45,914	(D) 50,053	(D) 66,474	(D) 161,280
General building contractors Heavy construction contractors	(14)	(M) (M)	(149) (141)	(N) (N)	0,622 5,380	8,580 18,644	8,724 24,780	10,419 25,178	17,035 24,0 65	26,496 38,181
Special inside contractors Manufacturing	(M) (M)	(M) (M)	(M) (M)	(M) (M)	18,488 35,752	12,653 41,023	12,301 45,825	14,458 48,172	25,374	38,563
Durable goods Lumber and wood products	(M) (N)	(HI) (HI)	(HI) (HI)	(M) (M)	4,517 (D)	5,284 (D)	5,143 (D)	3,189	2,422	2,025
Furniture and Induces Stone, clay, and aloos available	(14)	(H) (H)	(M) (M)	(14) (14)	0 557	0	0 723	0 (D)	0 101	1,004
Primery matel industries Fabricated metal products	(M) (M)	(P0) (P0)	(14) (24)	(PQ)	(L)				0	
Industrial machinery and equipment Electronic and other electric equipment	(14) (14) (14)	(14)	(145)	29 29 29 29	63	ຕັ້	(D)	(C) (C)	(D)	(0)
Muter vehicles and equipment Other transportation equipment	(14)	049	(14) (14) (14)	(14)	en en	(D)	•	0	(D) 0	ະມ •
Instruments and related products Nilocellaneous manufacturing industries	(14) (14) (14)	(14) (14) (14)	(M) (M)	(24) (M)	0	0 142	(D) 0 174	67	(O) 0	(D) 0
Cretrance & Mandurable goods	(14) (14)	(14)	(14)	(140)	(14)	(14)	(14)	128 (14)	112 (NI)	108 (N)
Food and hindred products	(M)	(NG) (PI)	(M) (M)	(N) (N) (N)	31,235 (D)	35,750 (D)	40,642 (D)	42,983 (D)	43.610 (D)	44,047 (D)
Telescos products Teadle mil products Append and other teadle products	(14) (14)	(14) (14)	(M) (M)	040	:		÷			:
Paper and alline products	(145) (147)	(14) (14) (14)	(H) (H)	(14) (14)	(L) •	•	(L) 0	(L) •	цл С	сл •
Printing and publishing Chemicals and alliad products	(14) (24)	(14)	(H) (H)	(14) (14)	817 (D)	627 (D)	741 (D)	946 (D) 7,702	1,192 (D)	1,514 (D)
Publishin and cool products Rubber and mise, plantics products Laether and hadher products	(M) (M)	(14) (14)	(P4) (P4)	(14)	3,347	4,788	8,788 0	7,702	8,150 0	(C)) 8,764 0
Transportation and public utilities	(H) (H)	(M) (M)	(14) (14) (14)	(14) (14) (14)	0 28,194	0 34,458	40,000	0 50,200	45,891	47,836
Railwood transportation Tracting and wavehousing	(M) (M)	(14)	(24)	(M) (M)	(D)	127 (D)	162 (D)	(L) (D)	6	0 16,792
Weier transportation Other transportation	(N) (N)	(14) (14)	(N) (N)	(14)	1,007 (D)	2,429 (D)	2,530 (D)	3,645 (D)	2,001 (D)	3,718
Local and interviban possenger transit Transportation by air	(N) (N)	(M) (M)	(10)	(H) (H)	(D) 1,298	(D) 1,773	(D) 2,672	(D) 2,537	(D) 2,653	(D) 3,300
Pipalines, arcept natural gas Transportation services	(14)	(M) (M)	(140) (140) (140)	(M) (M)	471	0 415	0 1,130	(D)	(D)	•
Communications	(14)	(14) (14)	(24)	06	(D) 3,000	(D) 5,247	(D) 5,700	6,840 5,823	0,800 7,005	(D) 8,046 8,803
Electric, gan, and sanitary services Wholesate tode Noted trade	(14) (14) (14)	(14)	(14) (14) (14) (14)	049 049	0,005 22,139	0,573 21,295	11,916 22,525	8,645 26,656	8,811 33,110	12,400
Building metanicity and gentee equipment General marchandice starses	(14) (14)	(N) (N)	(14) (14)	(M) (M)	1,410	581 1,314	844	1,413	1,298	4,867
Find states Automotion dealers and service stations	(19)	(10)	09	09	2,997	3,651	1,311 4,162	4,854	1,580 8,632	1,896
Apparel and accessory stores Here furniture and funishings stores	(14) (14)	(14) (14)	09		3,275	2,726 713 1,057	3,202 811	4,067 823	4,873 1,454	6,127 2,048
Esting and driving places Misselfaneous retail	(14)	(14)	(14) (14)	222222222222	7,339 4,233	8,955 4,408	1,145 5,010 5,240	1,804	3,229	2,040 2,040 7,014
Finance, insurance, and real estate	89.83.93.83.83.83.83.83.83.83.83.83.83.83.83.83	(11)			4,625	4,846	6,083	6,700 6,801	7,207 0,423	8,856
Depository & non-depository institutions Other finance, insurance, & neal estats Semulty & canoneckly brokers	(1)	20	(14)	(14)	65	(D) (D)	6	1,300 1,506	4,117 4,308	5,004 4,727
desirence centers	(14)	(14)	(14)	(M) (M)	(L) (D)	(L) (D)	(L) (D)	9 502	(L) 479	(L) 508
Insurance agents, brahers, and survices Real enters	(14)	09	(14)	(14) (14)	125 1,305	553 1,036	1,000	1,296	1,341 1,987	1, 462 2,117
Cambined real acteur, insurance, etc. 10/ Helding and other investment offices	(14)	(14)	(M) (M)	(M) (M)	373 (D)	275 (D) 38,899	(D)	0 702	0 518	9 \$15
Bervices Habits and other ladging places	(14) (14)	(M) (N)	(M) (M)	(14) (14) (14) (14)	35,554	2,117	40,737 2,951	40,107	53,432	4,314
Personal services Private incusariolds	(M) (M)	(N) (N)	(M) (M)	(M) (M)	783	1,037	821 462	1,178	1,438	1,770
Business services Auto repair, services, and parting	(M) (M) (M)		(N) (N)	(14) (14)	6,631 1,877	7,635 2,793	7,907 1,434	8,586 1,148	11,001 1,700	11,582 3,236
Miscolishous Appair services Amousment and recreation services	(N) (N)	(NI) (NI)	(M) (M) (M)	(14) (14) (14)	3,800 (D) 200	4.028 (D)	4,723	5,052 619	5,726	6,632 1,805
Mullen picturee Hanith services	(N); (N); (N);	(M) (M)	(M) (M)	(M) (M)	8,024	279 0,753	178 10,656	(D) 13,291	(D) 13,911	(D) 14,016
Legel services Educational services	(14) (14) (14)	(14) (14)	(14) (14) (14) (14) (14)	(24)	1,018	747	884 508	1,070	#52 636	988 775
Social services 11/ Manavers, bolanicel, zoologics: gardens	(M) (M)	(M) (M)	(N) (N)	(M) (M) (M)	1,000 (D)	1,847 (O)	2,308 (D)	2,213	2,931	3.167
Membership organizations Engineering and management services 12/	04 04 05		(M) (M)	(NI) (NI)	1,036 (N)	2,999 (N)	2,202	2,002	(D) 2,000 00	(D) 2,100 (P0)
Misselleneous services Government and government enterprises	(NI) (NI)	(14)	(N) (N) (N) (N)	(M) (N)	5,211 39,233	5,834 48,853	(16) 6,155 53,785	(14) 6,563 81,877	(10) 7,833 73,115	8,112 84,332
Faderal, civilian Milliory	(M) (M)	(M) (M) (M)	(NI) (NI)	(14) (14) (14)	3,834 837	4,458	4,573	4,747	5,453	6,346 2,821
State and local State	(N) (N)	(M) (N)	(M) (M)	(11)	34,702 12,035	41,741 15,001	47.432 17,600	54,867 20,299	65,488 23,528	75.306 27,141
Local	(N)	(14)	(14)	(M) (M)	22,727	28,749	28,832	34,578	41,839	40,224

Bource: USDC, Burney of Economic Analysis, May 1998

Appendix C: Kenai Peninsula Borough Personal Income and Earnings - in nominal dollars (Continued)

Years	1985	1986	1967	1988	1989	1990	1991	1992	1993	1994	1995
Personal income (thousands of delians) Nanierm personal income	005,002 000,207	670,325 670,741	854,855 856,529	700,300	808,947 807,758	081,807 082,150	807,814 668,072	925,204 925,341	977,708 977,500	1,023,501 1,023,758	1,090,618
Ferm means 2/ Pepulation (number of persons) 3/	405 37,773	-415	-871	-540	-812	-351 41,101	-150 42,535	-57 43,312	110 43,077	-167 45,102	(L)
Per capite personal income (dollars)	18,410	10,022	18,238	17,483	20,130	20,000	21,110	21,383	22,232	22,695	22,990
Earlings by place of work less: Personal cent, for secial insurance .4/	508,435 28,794	482,279 27,671	444,433 28,540	463, 150 36, 963	501,005 30,005	608,928 48,482	624,925 42,662	632,253 42,443	662,066 45,236	683,990 47,128	000,055 40,063
plat: Adjustment for residence S/ equals: Not earnings by place of residence	30,054	28,982	48,124 456,017	40,963	30,074 582,704	51,015 017,401	56,407 637,670	54,244 844,054	54, 104 670, 937	01,434 000,100	62,047 710,830
plus: Dividende, interest, and reat. &/ plus: Tratsfar payments	66,075 66,022	90,357 105,500	\$3,633 103,005	90,743 108,553	103,807 129,216	110,025	112,800 147,354	113,380	121,456 185,315	134,142	147,338 202,441
Wage and salary disbursaments	357,528	322,849	283,000	314,881	412,474	422,062	440,427	448,558	475,131	481,527	881,588
Other laber income Proprietors' income 77	40,078 108,631	38,339 123,399	34,500 115,838	34,979 133,260	47,304 121,917	50,000 134,206	55,540 129,958	58,482 129,205	81,000 123,977	04,338 129,023	63,663 131,584
Fasth proprietors' income Nanform proprietors' income	-702 108,533	-400 123,700	-831 116,760	133,801	-803 122,820	-440 134,715	-285 129,223	-170 129,375	(L) 123,964	-270 128,293	-141 131,725
Ferm earlings Nanform earlings	-805 507,049	-415 462,684	-871 445,304	-540 443,000	-812 582,507	-361 607,279	-158 625,083	-57 632,310	118 861,000	-167 604,055	(L) 886,446
Private carnings	412,205	301, 120 47, 104	347,373 48,033	378,340 58,819	465,662 52,443	462,772	485,627 54,314	485,788 51,324	516,753 51,027	532,750	531,007 33,514
Ag. sarv., forsety, fishing, and other & Agricultural services	733 32,973	702	1,125	1,678	1,030	1,323	1,863	1,073	1,835	1,828	1,500
Forestry, flahing, and other & Forestry Fishing	32,621	50	(L) 44, 666	ີ ແມ່ 56,731	(L) 51,401	(L) 63,356	(L) 52,442	(L) 51,435	48,182	32,175	0
Ciller & Niking	44.601	0 51,825	48,706	0 51,399	56,823	0 04,679	72,140	0 71,418	72,236	78,824	0 78,046
Matal mining Coal mining	-125	5	60	50 (L)	242 (L)	211	228	(D) 50	(0)	615	(0)
Oil and gas admition Normatallic minerals, encept heats	44,278	\$1,083 549	44,463	\$1,2ຄິ (L)	56,545	64,635 0	71,848	71,140 (D)	71,830 (D)	75,994 215	75,320 (D)
Censtruction General building centractors	102,085 23,714	67,228 29,540	47,274 13,393	50,000 11,074	01,465 8,168	54,400 7,170	50,117 8,891	47,458 10,708	58,048 13,307	57,004 14,140	56,130 13,373
Heavy construction contractors Rescal trade contractors	41,783 38,544	14,801 31,879	7,892	12,054 27,700	27,847 24,670	22,013 25,297	12,140 29,819	8,020 28,730	8,670	11,137	18,270
Manufacturing Derable goods	48,776-1,429	45,000	58,315 1,087	56,700 1,400	4,235	78,400	83,004 8,871	78,817	78,058	82,580	12,633
Lumber and wood products Furniture and Returns	140		(0)	(C))	(0)	(0)	(D)	1,920	7,141	6,313	8,046
Blann, clay, and glass products Primary metal industries	941	1,096	948	863 0		582	852 0	1,327	1,504 0	B47 0	786
Fabricated metal products Industrial machinery and equipment	e (D)	8 (D)		0		50 0	с. •	204 (D)	64 (D)	(L) (D)	6
Electronic and other electric equipment Melor valicies and equipment	(L) •	رب •	:		:	:	:	:	:		
Other transportation equipment Instruments and related products	(D) 6	(D) 6	(D) 8	(D) 0	(D) 0	(D) 0	(D) 0	(D) 6	1,729 0	1,830	(D) 0
Mecalisneous menufacturing industries Ordrance ar	88 (147)	(L) (P)	0 (14)	6 (24)	0 (M)	(m)	0 (M)	(m)	(D) (M)	(D) (M)	(D) (M)
Non-Iurable gands. Food and kindred products	47,347 (D)	44,433 (D)	40,231 (D)	54,313 22,950	00,200 (D)	60,514 (D)	74,823 (D)	74,330 (D)	00,400 20,040	72,521 27,995	74,208 (C)
Tobacco products Textile mill products					i						
Apparel and other textile products Paper and allied products						ະມ •			(C)	(D) •	
Printing and publishing Chamicals and allied products	1,907 (D)	2,113 (D)	2,399 (D)	2,354 (D)	2,707	2,441 (D)	3,367 (D)	4,070 (D)	3,460	3,295 (D)	2,127
Papoloum and coal products Robber and mine, plottics products Looker and instan products	8,964 0	0,949 0	8,630 0	9,620 (D)	10,011	11,340	11,198 0	11,357	12,027	13,376	13,796
Learner and teamer products Transportation and public utilities Real-tead transportation	48,712	35,009	20,168	25,976	77,444	49,312	49,823	48,052	54,508	51,710	53,429
Tracking and warshousing Weiker transportation	(D) 5,257	11,112 2,673	2,000 1,473	3,571 1,623	4,004 7,975	5,532 9,519	8,015	3,885	3,529 7,098	4,017	4,200
Other transportation Local and intervelop possenger transit		5,177	5,171	4,526	8,197	11,300	8,442	8,422	8,329 1,991	8,647 2,831	8,785
Transportation by air Pipalines, ancapt natural gas	3,702	3,563	3,770	2,819	5,943	8,613	5,963	5,145	4,570	5,278	5,454
Transportation services Communications	1,296 7,601	1,083	1,053	1,258	1,330	1,524 6,963	1,550	1,293	1,785	1,578 7,905	1,833 8,347
Electric, gas, and sanilary services Whelecals trade	8,000 12,417	8,912 11,621	8,472 10,841	8,367 13,715	48,507 14,852	15,970 15,000	17,528 15,271	18,447	20,401 22,732	21,238 22,859	22,704 28,330
Rebeit trade Building materials and gerden equipment	48,494 5,528	48,047 5,021	41,231 4,198	30,500 3,000	43,207 4,509	50,088 3,998	58,458 4,638	4,819	4,000	71,902 0,142	72,527 5,677
General merchandise atores Feed atores	1,478 8,672	(D) 8,154	584 8,458	1,090 7,719	1,700 7,473	2,387 0,286	1,752 11,005	1,738 13,151	3,601 13,062	0,700 15,240	7,330
Automotive dealers and envice eletions Apparel and eccessory stores	2,738	(D)	5,600 2,119	5,770	8,434	7,206	7,478 2,843 1,918	7,207 1,094 1,399	8,247 1,829 1,328	9,621 1,628 1,386	0,452 1,431 1,388
Herns functure and furnishings stores. Eating and devicing places	3,303 18,262 18,719	3,287 8,084 8,852	2,556 8,215 8,587	2,167 8,144 8,061	1,867 6,303 11,352	1,831 8,417 14,040	11,306	14,785	14,583	15,649	10,090
Miscalianeous raină Financa, inauzaoca, and real astala Dependiny & nen-depository institutions	\$,255 5,050	8,736 4,863	8,141 3,679	8,613 (D)	5,953 (D)	8,500	6,627	8,530 (D)	10,530 (D)	10,485 (D)	11,023 (D)
Other linesce, insurance, & retil estelle Security & commonly insurance	4,196 (L)	4,753 (L)	5,482	0	0	3,328 (D)	3,229 (D)	0	ē	(C) 143	0
Insurance carriers Insurance agents, brokers, and services	. 016 1,400	742	(L.) 806 1,480	462 1,534	(D) 1,416	(D) 1,754	(D) 1,783	(D) 2.347	(D) 2,453	(D) 1,233	841 3,669
Real estate Combined real estate, insurance, etc. 10/	1,252	1,278	2,315	1,412	612 (19	770	652 (14)	1,350 (14) 425	2,532 (14)	1,436	1,679
Helding and other investment offices Services	625 66,188	1,005	978 66,950	234 77,683	205 06,101	462 101,198	431 108,183	108, 135	487 115,134	417 123,788	(D) 110,194
Hotels and other Indging places Personal services	4,770 2,243	4,970 2,812	4,524 2,601	4,003 4,738	5,198 3,262	8,004 2,558	5,867 2,158	0,405 2,333	8,754 2,817	18,598	11,528 2,923
Private hausaholda Basiness aarvizaa	573	601 13,469	500 13,340	845 13,184	665 18, 105	729 18,088	719 15,892	912 13,856	000 11,375	804 18,967	967 12,152
Auto repair, services, and perking Miscellaneous repair services	4,807 5,714	3,850	4,283	4,283 8,284	4,634	4,700 8,875	4,008	4,317 5,030	4,322 8,550	4,990	5,287 4,827
Amusement and recreation services Makes pictures	1,009 (D)	2,287 (D)	2,700 (D)	4,416 (D)	3,841 (D)	4,761 (D)	5,291 (D)	5,679 (D)	4,478	5,303 (D)	5,006 (D)
Hanilh services Legal services	15,667 1,435 774	16,814 1,321	17,700 1,330	20,855	23,225 1,607	27,170	36,315 1,983 1,227	32,794 1,898	38,279 2,233	41,207	31,163
Educational services Becial services 11/ Messurna, batanical, zeological gardens	2,468 (D)	720 2,601 (D)	736 2,814 (D)	1,000 3,077 (D)	4,117	4,044	1,227 4,222 (D)	1,198 4,713 (D)	1,228 5,140 (D)	1,485 6,331 (D)	1,621 6,588 (D)
Mananina, analizia, peorgica gereena Manhership angenizations Engineering and manegement services 12/	(D) 1,958 (N)	2,577 (M)	(U) 2,004 (H)	3,143	3,908	4,441	\$,551 12,116	0,451 8,977	7,967	6,810 6,250	7.401 8,610
Engineering and management services La" Miscellaneous services Government and government enferprises	8,353 94,635	7.844	8,583 97,931	3,591	2,000	3,580	10,677 129,458	12,258 138,601	11,720 145,197	18,230 151,305	18,924 165,760
Foderal, civilian Milliony	8,000 3,070	7,122	5,677	8,679 3,611	8,719 3,875	11,077	11,585 4,609	12,632 5,478	18,191 5,702	17,623	18,854 8,875
State and local State	85, 153 30,074	01,350 31,070	90,013 30,083	93,079 34,932	103,021	108,188	113,282 41,885	118,401 42,294	123,304 43,220	127,700	141,168
Lecal	56,079	60,290	57,820	58,138	62,578	60,711	71,376	78,167	88,084	83,954	85,918

Source: USDC, Burson of Economic Analysis, May 1998

McDowell Group, Inc.

J

L

Appendix C:	Northwest Arctic Boroug	h Personal Income and	I Earnings – in nominal dollars
-------------	-------------------------	-----------------------	---------------------------------

Years Northwest Arctic Bareugh	1975	1976	1977	1978	1979	1980	1581	, 1982	1963	1954
Personal income (thousand of daters) Nantern personal income	28,931 28,931	27,000 27,000	31,954 31,954	32,774 32,774	12/005 32/005	38,562 38,562	48,335 48,335	54,815 54,815	58,398 58,386	42,623 42,423
Form income 3/ Papulation (number al persons) 3/ Par capito personal income (dallars)	0 4,895 5,536	0 4,760 5,981	0 4,751 8,728	0 4,778 8,859	0 4,843 8,814	0 4, 800 6,227	0 4,715 10,251	0 5,021 18,817	9 5,337 11,124	9 5,009 11,163
Earnings by place of work: Inst: Parsonal cost, for social insurance 4/	18,482 1,083	21,791 1,254	28,557 1,522	20,010 1,505	28,225 1,549	31,173 1,629	41, 953 2,474	45,070	47,663	58,591 2,871
phate Adjustiment for residence. Sr	(L)	-182	· -758	-1,180	-1,037	-1,408	-3,437	-2,760	-2,605	-2,533
equele: Net exercings by place of residence plac. Dividencis, interest, and rest &/ plac. Transfer psymetris	17,355 832 8,944	20,255 805 8,675	24,279 666 7,008	24,171 876 7,727	23,640 1,308 8,054	27,678 1,728 0,964	38,042 2,404 9,000	38,860 3,359 11,578	42,457 4,287 12,644	45,187 5,302 12,134
Wage and salary diabursements	18,900	18,730	24,217	24,371	23,110	27,827	37,998	40,110	41,814	44,032
Other labor income Proprietory' importe 7/	801 775	1,000	1,583 747	1, 198 857	1,424	1,722 1,824	2,630 1,325	3,382 1,570	3,480	3,575
Ferm proprietors' income	0	0	0	0	. 0	0	0		0	. 0
Hanlarm proprietors' income Face carnings	775	862 0	747 0	857	1, 683 0	1,824 0	1,325	1,570	2,350 0	2,994
Nanlacza satnings Privata catrings	18,482 7,803	21,701 10,694	28,557 12,403	26,016 11,803	28,225 11,403	31,173 14,007	41,953 22,625	45,070 23,092	47,683 24,103	50,591 24,118
Ag. serv., lesseity, fishing, and other &	ដ	ŝ	<u>د</u> ب	ŝ	388	545	436	(D)	(0)	(D)
Agricultural services Fersetry, fishing, and other W	13 13	сл о	(L) O	្ត	398	11) 557	(L) 4600	(L) (D)	1 10	- 41 (D)
Forentry Fiphing	0	0	0	0	0	0	0	Ó	0	0
Ciber &	(.) •	0	0	e 0	398	557 0	463	(D) 0	(C) 0	6 (C)
Mining Malai mining	(C)	ø	(D)	Ø	Ø	(0)	Ø	ø	(D)	(0)
Coal mining	(C) e	(D) 9	(D) e	(D) 9	(D) 0	(D) 0	(D) 0	. (D)	(C)	ແ) ໃ
Cill and gas extraction		<u>_</u>	_	_	•		е С	64	63	12
Nonmetallic minerals, except feels Construction	(D) 621	(D) 1,629	(D) 2,784	(D) 3,536	(D) 1, 896	(D) 2,810	(D) 8,034	(D) 2,959	(D) 1,758	(D) 1,004
General building contractors Heavy catalityction addiractors	(0)	(C)	(0)	(0)	(D)	(D)	(D)	2,009	1,372	122
Special Unde contractors	(0)	ത്	0 (D)	ຕັ	Ő	(O)	(2) (0)	СМ СМ	(D) (D)	сці т
Manufacturing Oursele geode	146 72	65	130	710	70	i,j o	0	0	0	0
Lamber and wood products	0	(ل) 0	ő	ŏ	0	ő	0	0	0	0
Fuzzilure and factores Blance, chey, and glance products		8	•		0		0		0	
Primary metal industries	ō	ō	Ō	ö	Ō	ŏ	ō	ö	ŏ	ů l
Patricated metal products Industrial exactionary and equipment	0		0		0	0	0	0		
Electronic and other electric equipment	Ŭ.	ō		ő		ŏ	ŏ	ă	ő	ě
Mater vehicles and equipment Other transportation equipment		0	•	0	0		0	0	0	
inginaryariy and related products	ŏ	ŏ	Ó	ō	ē	ō	ō	ŏ	ŏ	ŏ
Miscellaneous manufacturing industries Cadmance SF	72 (N)	(L) (M)	0 (M)	0 (N)	0 (M)	0 (M)	0 (14)	0 (M)	0 (M)	0
Handurable geods	78	(1)	130	79	78	(L)	0	Ó	0	0
Food and bindrad products Tabacce products	78	(L) e	138	78	78	ŝ	0			
Tastile mill producte	ō	Ō	Ō	Ō	•	ė	Ō	Ő	ō	ō
Apparat and other taskin products Paper and allied products	0	0	0	0	0	0	0	0		0
Printing and publishing	0	0	•	0		•	Ö	Ö	ō	ē
Chemicals and elind products Petroloum and cost products	ŏ	0	0	0	e 0	0	0	0	0	
Rubber and mine, plantics products Leather and leather products		•	•	0	•	ė	Ō	Ō	, i	, i
Temportation and public utilities	3,471	3, 155	3,350	3,041	3,386	3,651	4,253	0 8,158	0 8,500	0 4,966
Railread tenneportation Tracting and warehousing			0			•	•	6	0	0
Weier transportation	2 0	(L) (D)	е) (D)	(L) (D)	ບ ອ	(L) (D)	പ ത	(L) (D)	(L) (D)	a G
Other transportation Lovat and interarbas passenger transit	(D) 282	(0) (L)	(D) 60	(D) (L)	(D) 91	(D) 53	(0) (L)	1,752 6.1	1,735 67	1,776 143
Transportation by air	(0)	(D)	, en	õ	(0)	, N	ŝ	1,609	1,041	1,625
Pipelines, ascept natural gas Transportation services	0	0	0	ູ້	ຸ	0	ຸມ	ຄື		ູ ຄ.
Communications	381	467	554	589	546	653	786	4,543	4,717	4,005
Electric, gas, and sanitary services Whelesale trade	2112 (L)	304 (تا)	618 (L)	533 (L)	577	#10 // 1	591 (L)	(D) (L)	(P) (1)	(D) (L)
Retail Inde	1,101	1,222	1,473	1,829	1,984	(L) 2,275	3,274	4,104	4,397	3,000
Building statemists and garden agripment General marchandise stores	(0)	(D) 637	(D) 728	(D) 997	(D) 1,151	(D) 1,146	(D) 1,467	(O) 1,322	(D) 2,208	2,496
Facil stores	96	131	167	146	96	81	200	556	113	(D)
Automotive dealers and service stations Apparel and accessory stores	(D) (D)	(D) (D)	(D) (D)	(C) (D)	(0) (0)	(0) (0)	(D)	(L) (D)	ല (2)	N
Home turniture and furnishings storm Eating and drinking places	(C)	•	0	0	Ó	0	Ó	Ó	0	. i
Miscellaneous retail	(D)	С) (D)	6	(D) (D)	(D) (D)	(D)	(D) (D)	(D) 60	(D) 144	(C) 281
Finance, insutance, and real usinin Depository & non-depository institutions	877 (D)	1,400 (D)	1,507	848	488 (D)	801	1,285	1,202	1,707	2,798
Other Brance, Insurance, & real extens	(0)	6	(D) (D)	(D) (D)	(0)	(C) (D)	(D) (D)	446 140	457 1,259	616 2.163
Becurity & commodity boshers Insurance contiers	0		0		8	0	0	0	0	0
Insurance agains, brokers, and services	ō	Ō	ē	0	ō	ō	0	ĕ	0	0
Real estate Combined coul estate, insurance, etc. 19/	143	105	(L) •	103	167 Q	180	525	6	4D) 8	(D) 6
Heiding and other investment effices	(0)	(0)	(0)	(0)	(D)	(D)	(0)	(0)	(C) 4,304	(0)
Services Hotale and other ledging places	(0)	(0)	(0)	(D) 0	(C)	(D) (L)	(0) (1)	5,092	0,304	6,400
Personal services	<u>د</u> ب	(4)	ŝ	ŝ	(L)	(L)	ا لله	تە	22	(L.) (L.) (L.)
Puluta hausahoida Baniasta gerricea	- (L)	(L) 114	(L.) 136	(L) 128	(L) 173	(L) 146	(L) 158	(L) 398	ເມັ ##	51 341
Auto sepair, services, and parting	er)	61) (1)	5	(L)	53	<u>ب</u>	6 .)	ເມ	A .)	6.) \$3
Miscollanoous suppir estrices. Assumment and recreation pervices		E E	es es	e B B	1) (D)	(L) (D)	j j j	(L) (D)	538.	53 (D)
Mation pictures Health services	0		•	0	0	0	0	0		0
Legel services	137 (L)	178 (L)	290 (L)	188 (L)	200 (L.)	213 (L)	237 (L.)	274 (L)	296 (L)	235 (L)
Educational services Social pervices 1V	838	0 1,794	0 1,207	0 307	0 404	0 9999	0	0	0	0
Maseums, actualcel, zeological gardene	0	0		0	0	0	1,041	(D) •	6	-
Mambership ergenizations Engineering and management services 12/	(D) (M)	(D) (N)	(0)	(D) (N)	(D) (N)	(C) (M)	(D) (N)	478 (M)	201	318
Miscalisneous services	(D)	(D)	(O)	(D)	(D)	(0)	(D)	(D)	69 (2)	(P)
Covernment and government enterprises Federal, civilian	10,579 5,598	11,007 4,329	14,154 4,755	14,953 4,825	14,822 4,743	17,108	18,329 4,632	21,878 3,363	23,589	20,475 3,190
hilliory	1,125	878	1,862	621	408	467	374	434	488	162
undre diel 1862: State	3,888 (M)	5,791 (M)	8,337 (N)	8,407 (N)	9,670 1,199	12,130 1,567	14,322 1,716	18, 181 2, 103	28,000 2,786	23,114 3,000
Level	(14)	(HI)	00	(14)	8,471	10,543	12,812	16,070	17,284	28,114

Bource: LIBOC, Bureau of Economic Analysis, May 1998

. •

Page 21

Appendix C: Northwest Arctic Borough Personal Income and Earnings - in nominal dollars (Continue	d)
--	----

	Appendix C.		Jorougin				4900	1961	1992	1993	1994	1995
Northwest Arctic Borough	Yeers	1985	1996	1987	1963	1969	1990	1991	1992	1993		
Personal income (theveends o	d dallars)	67,825	68,665	88,104	73,277	79,209	68,813	95,544	103,070	112,488	112,752	115,785
Nonferm personal income		67,125	60,605	68,104	73,277	79,208	68,813 0	95,544	103,070	112,460	112,752 0	115,795
Furn income 2/ Population (number of persons		5,747	5,000	5,960	6,067	6,217	6,143	6,205	8,344	8,450 17,437	8.514 17,300	8,504 17,804
Per capito personal incomo (d	ellers)	11,810	11,763	11,014	12,038	12,741	14,620	15,388	16,247		-	
Earnings by place of work		51,172 3,008	40,625 2,672	49,385	58,634 3,775	81,517 4,134	78,510 5,230	95,249 5,689	82,124 8,058	68,174 6,453	68,762 6,758	104,353 7,112
 less: Personal cent. for secial in plus: Adjustment for residence 	54	-2,578	-2,780	-3 160	-5,244	-6,300	-14,780	-18,537	-20,867	-20,361	-22,105	-24,051 73,180
 equals: Not earnings by place plus: Dividencis, interest, and r 		45,508 5,930	43,804 8,400	43,048 7,207	47,815 5,852	51,017 7,103	58,481 8,854	01,023 7,730	65,101 6,933	7,303	6,299	6,804
pius: Transfer paymarita		16,300	18,235	16,040	18,710	21,000	24,488	28,782	30,956	35,005	35,555	38,001
Wage and selery distursamen	ka -	44,025	42,000	42,130	47,470	52,728 5,482	67,045 8,242	71,298 10,273	77,079 11,535	66,784 11,743	84,514 12,331	88,963 12,441
Other labor income Proprietors' income 7/		1,053	3,010 3,111	3,000 3,257	4,843 4,515	3,306	3,223	3,668	3,510	3,647	2,817	2,949
Faim preprietors' income Nonferm preprietors' income		0 3,404	0 3,111	6 3,257	0 4,515	0 3,300	3,223	0 3, 663	0 3,510	0 3,847	0 2,917	0 2,040
Farm earnings		0	0	0	0 58,634	01,517	0 78,510	0 95,249	0 82,124	0 96,174	0 68 782	0 104,353
Nonferm earnings Private earnings		51,172 23,318	21,431	25,083	31,378	34,531	58,031	57,504	64,023	96,828	70,799	78,397
Ag. serv., lensetry, lishing, and	l athar M	(C)	332	(D)	(D)	(0)	(D)	344	206	104	132	134
Agricultural services		(L) (D)	(L) 336	(L) (D)	(L) (D)	(L) (D)	(L) (D)	(L) 350	(L) 211	(L) 110	6.) 137	(L) 139
Fersetry, fishing, and other Fersetry	•	, i i	0	Ó	0	0	0	0	0	0	0 137	0 139
Fishing Other W		(D) 6	336 0	(D) 6	(D) 0	(D) 0	(D) 0	350	211 0	110	0	0
bining Libetan taking		2	\$57 (L)	(D) (D)	(D) (D)	(D) (D)	(O) (D)	(D) (D)	(D) (D)	(D) (D)	(D) (D)	(D) (D)
Coal mining		•	0	0 122	0 17	0	Ö	Ó	0	Ó	0	0
Oil and gas extraction Nonmetallic minerals, eacep	nt faota	ር.) (D)	(D) (D)	(D)	(0)	(0)	ō	ō	ō	Ö	Ō	Ō
Construction General building contractors		762 575	013 656	464 352	2,843 2,135	2,538 815	1,848 826	1,257 257	678 189	780 117	1,673 1,300	- (D) (D)
Heavy construction centract	lons	0	(L) 158	(L.) 131	6	(D) (O)	(D) (D)	(C) (D)	400	0 671	8 373	(C)
Special trade contractors Menufacturing		. é	0	0	0	•	0	(Ö)	(C)	0		
Durable goods Lumber and wood products		0	0		0	0		0	0	ŏ	, i	ě
Furniture and fatures Stone, clay, and glass pro-		•		0	0	0	0	0	0	0	9 0	
Primary metal industries		Ō	0	, i	0	0	0	0	0	0		0
Febricated metal products industrial machinery and a		ő	ō	ě	ō	ō	ō	ō	Ō	i	į	ė
Electronic and other electric Mater vahicles and equipt		0	0		0	0		0	0	0	ŏ	ŏ
Other transportation equip instruments and related pr	ment	0	•	0	0			0	0	0		•
Miscellaneous manufacturi		ě	Ō	ŏ	0	ŏ	ō	Ō	0	ě	0 (14)	0 (PI)
Crénance &/ Nanéurable gaode		(M) 0	(M) 0	(M) 0	(H) 0	(M) 0	(HQ) 0	(P4) (D)	(M) (D)	(14)		0
Food and bindred products Tobacco products	1	0			•		0	0	0	0	• •	. 0
Testile mill medicits			ě		0	0	0			0		`0 0
Apparet and other testile pi Paper and allied products		0	ŏ	ě		• •	ō	ō	Ō	ě	ě	ě
Printing and publishing Chamicols and allied produ		0	0	0	0	0	0	67	(D) 9		0	ő
Pabelours and coal produc Rubber and misc. plastics	75	0			0	•	•		0	0	•	0
Looker and looker produc	ta i	ŏ		õ	ō	ō	ŏ	ō	Ő	ů,		
Transportation and public utiliti Railroad transportation	106	5,000	5,14 8 0	7,085	7,308	6,616	6,843 0	9,915	10,742	11,3 49 0	11, 336 0	11, 675 0
Tracking and warehousing Water transportation		ບ ຄ	ບ ອ	2) 8)	2 (0)	(D)	(D) (D)	66	2,583 (D)	2,484 (D)	ê	6
Other transportation		1,207	(D) 211	(D) 332	(D) 875	(D)	(D) 017	(D) 943	5,006	5,148 750	4,871	4,005
Local and interurban pases Transportation by air	-	1,075	. 101	1,750	1,422	3,214	3,536	3,439	4,025	4,332	4,564	4,510
Pipelices, except returning Transportation services		ຸ ເມ	เมื	(D)	, con	(D)	(0)	(0)	100	67	μ,	(L)
Communications Electric, gas, and sentiory a	en ican	3,024 (D)	2,663 (D)	3,035 1,639	3,308 1,113	1,185 937	1,113 1,018	1,182 (D)	1,285 (D)	1,296	1,400 1,506	1,546 1,400
Wholesale trade Retail trade		(L) 4,400	(L) 4,867	(L) 5,020	52 5,000	96 5,894	4,244	52 3,867	84 4,444	(L) 6,576	(L) 5,308	(L) 6,594
Building materials and gards		•	0	(D)	(0)	(D)	(D)	(0)	(D)	(D) 3.000		0 (D)
General merchandise stores Feed stores		3,004 (D)	(D) 320	2,906 375	2,812 480	3,023 572	3,252 481	3,010	3,477	771	421	1,350
Automotive desires and serv Apparel and accessory store		្រុ	ці С	6	(D) 9	(D) 0	сл °	പ്പം	(L) 0	r,	4.) 6	r,
Hame familiers and famishin Eating and deinking places	nga stores	ං (C)	(C)	0 (D)	(C)	0 (C)	(C)	(D)	о (С)	(O)	0 (0)	å
Miscellaneous retail		242	296 2,224	284 2,584	181	88 3,006	63 3,730	79 2,910	01 2,000	100 3,130	(L) 5,006	153 4,629
Finance, insurance, and real or Depository & non-depository	Institutions	3,163 708	585	(D)	2,700 (D)	(D)	(0)	(0)	(0)	(0)	(D)	(D)
Other Seance, insurance, & Security & commodity brain		2,395	1,643 0	(D)	(D) 9	(D) 9	6	(C) 9	(D) 0	(D) 9	(D) 0	(D) 9
Insurance carriers Insucance agents, brohers, s		0	0	0		0	0	6 (D)			:	
Rest estate		(0)	(0)	(D)	424	347	343	463	(D) (N)	(D) (M)	3,400	4,276
Combined real onlate, institute Holding and other investment		(D)	(0)	1,249	(M) (D)	(N) (D)	(M) (D)	1,071	(D)	(0)	(0)	
Bervices Heleis and other lodging pis	C 60	7,258 (L)	7,135	6,355 (D)	10,317 (D)	12,622 (D)	14,094 (D)	(D) (D)	(D) (D)	(D) (D)	(D) (D)	(D) (D)
Personal services		(L) 56	(L) #4	(L) #	(L) 79		(L) \$3	(L) 92	(L) 100	(L.) 110	(L) 114	(L) 121
Private households Business services		296	270	589	1,037		304	236	214	217	207	222
Auto repair, services, and pi Miscellaneous repair service		191 191	ຍູ	55	ະມ	5	ม ม	15	55	55	55	-
Amusement and recreation : Metion pictures	aervices	(D) 6	(C) 0	(D) 0	(D) 9	(D)	(D) (D)	(D) .0	(D) 9	(D) 9	6	274 (D) 530
Haalth services		182	127	103 53	234 (L)	165 (L)	(D) 306 56	485 (L)	377 (L)	369 (L)	826 141	530 52
Light services Educational services		с, С	(L) •	•	0	0	•	0	0	0	•	0
Social services 11/ Museums, botanical, zaologi	ical gardens	(D) 6	(D) (D)	(D) 0	(D)	(C) 0	(D) 0	(D)	(D) 0	(D)	467 (D)	62 (D)
Membership ergenizations Engineering and menageme		280 (N)	315	434 (N)	667 138	722	679 282	776 (L)	1,019 50	1,428	(C) (L)	(D) (L)
Miscellaneous services		(D) 27,854	51 28,184	(L) 24,242	(L) 25,256	(L) 26.006	(L) 28.479	146 27,656	100 28,101	132 28,346	282 28,993	289 27,000
Government and government e Federal, civilian		3,739	4,822	3,558	3,372	3,105	2,804	2,000	3,128	2,803	2,447	2,221
Millery State and local		207 23,906	237 23,136	247 20,479	294 21,590	328 23,561	356 25,259	24,410	388 24,579	387 28,028	28,104	25,327
State Local		3,151 20,757	3,254 19,801	3,116 17,383	3,512 16,073	3,784 10,797	3,804 21,285	3,812 20,604	3,778 20,809	3,951 22,677	3,008 22,138	3,408 21,656
									•		-	

Source: USDC, Bureau of Economic Analysia, May 1998

- .

Footnotes for Appendix C: Personal Income by Major Source and Earnings by Industry – Alaska, Anchorage, Kenai Peninsula Borough and Northwest Arctic Borough

- 1/ 1969-74 based on 1967 Standard Industrial Classification (SIC). 1975-87based on 1972 SIC. 1988-96 based on 1987 SIC.
- 2/ Farm income consists of proprietors' net income; the cash wages, pay-in-kind, and other labor income of hired farm workers; and the salaries of officers of corporate farms.
- 3/ Census Bureau midyear population estimates.
- 4/ Personal contributions for social insurance are included in earnings by type and industry but excluded from personal income.
- 5/ The adjustment for residence is the net inflow of the earnings of interarea commuters. For the United States, it consists of adjustments for border workers and for certain temporary and migratory workers: Wage and salary disbursements to U.S. residents commuting or working temporarily outside U.S. borders less wage and salary disbursements to foreign residents commuting or working temporarily inside U.S. borders.
- 6/ Includes the capital consumption adjustment for rental income of persons.
- 7/ Includes the inventory valuation and capital consumption adjustments.
- 8/ "Other" consists of wage and salary disbursements to U.S. residents employed by international organizations and foreign embassies and consulates in the United States.
- 9/ Under the 1972 Standard Industrial Classification, ordnance was reclassified to four 2-digit industries: fabricated metal products; electronic equipment, except computer equipment; transportation equipment; and instruments and related products.
- 10/ Under the 1987 Standard Industrial Classification, combined real estate, insurance, etc., was reclassified to four 2-digit industries:nondepository credit institutions; insurance agents, brokers, and services; real estate; and legal services.
- 11/ Social services is new under the 1972 Standard Industrial Classification; it consists of establishments previously classified under hotels, health services, educational services, membership organizations, and miscellaneous services.
- 12/ Engineering and management services is new under the 1987 Standard Industrial Classification; it consists of establishments previously classified under business services and miscellaneous services.
- E The estimate shown here constitutes the major portion of the true estimate.
- (D) Not shown to avoid disclosure of confidential information. Estimates are included in totals.
- (L) Less than \$50,000. Estimates are included in totals.
- (N) Data not available for this year.

APPENDIX D

ALASKA GROSS STATE PRODUCT (IN NOMINAL AND REAL 1995 DOLLARS)

Appendix D: Alaska Gross State Product by Sector – in nominal dollars (millions of \$)													
Years	1975	1976	1977	1978	1979	1980	1981	1982	1983	1984			
Total GSP	5,863	7,363	7,855	10,738	14,383	19,903	25,060	24,957	24,940	25,729			
Net of Oil and Gas	5,620	7,180	6,371	6,195	6,513	7.076	8,284	9,551	10,707	11,354			
Private Basic Sectors													
Oil and Ges	243	183	1,484	4,543	7,871	12,827	16,777	15,406	14,233	14,375			
Production	222	157	750	2,010	4,906	9,285	13,259	11,777	10,583	10,567			
Transportation	0	0	697	2,468	2,901	3,441	3,406	3,547	3,546	3,692			
Processing	21	26	36	65	63	101	111	82	105	116			
Seafood	151	241	349	460	577	584	654	555	554	568			
Harvesting	73	135	197	284	369	420	480	423	412	417			
Processing	78	105	152	177	208	164	174	132	142	150			
Forest Products	161	174	143	137	164	186	171	158	127	93			
Harvest/Mill	102	104	70	65	88	111	103	102	75	50			
Pulp	59	70	73	72	76	74	68	56	52	43			
Mining	16	18	17	22	27	35	48	52	48	54			
Metal	4	4	4	5	8	15	23	30	24	26			
Other	12	14	13	18	19	20	25	22	24	28			
Tourism	69	96	124	128	139	161	185	217	249	290			
Agriculture	4	4	5	6	4	4	2	3	2	3			
Other Private Sectors													
Public Utilities	99	122	142	164	163	175	208	243	293	348			
Transportation	403	416	357	369	372	408	502	518	543	580			
Construction	1,639	2,460	1,407	735	585	694	900	1,233	1,562	1,499			
Communication	194	230	262	318	338	371	404	444	496	512			
Services	612	835	744	665	674	764	954	1,153	1,271	1,379			
Trade	559	638	678	730	764	791	970	1,150	1,359	1,527			
FIRE	366	479	586	693	715	722	826	989	1,172	1,340			
Misc. Manufacturing	132	134	98	133	175	194	197	267	210	159			
Public Sectors													
Federal Government	687	721	769	821	878	909	1,004	1,087	1,165	1,229			
State and Local Government	529	615	690	813	937	1,079	1,259	1,483	1,656	1,775			

Appendix D: Alaska Gross State Product by Sector - in nominal dollars (millions of \$) (Continued)

Years	1985	1986	1987	1988	1989	1990	1991	1992	199 3	1994	1 995
Total GSP	26,074	17,909	21,063	19,657	22,647	25,160	23,289	23,841	22,430	22,712	23,708
Net of Oil and Gas	11,642	11,165	10,892	11,241	12,924	13,194	13,734	14,584	14,822	15,512	15,642
Private Basic Sectors											
Oil and Gas	14,432	6,744	10,171	8,415	9,723	11,966	9,555	9,257	7,608	7,200	8,066
Production	10,454	3,544	7,234	5,910	7,476	9,240	6,966	6,856	5,658	5,022	5,717
Transportation	3,841	3,044	2,788	2,338	2,079	2,529	2,399	2,207	1,741	1,952	2,125
Processing	136	156	150	167	167	197	190	195	209	225	223
Seafood	615	724	887	1,188	975	1,123	1,062	1,281	1,088	1,166	1,201
Harvesting	477	577	717	1,004	813	889	740	943	717	797	818
Processing	139	147	170	184	163	234	321	338	371	369	383
Forest Products	109	141	253	331	455	439	411	368	327	290	298
Harvest/Mill	65	74	158	207	315	308	278	235	206	219	226
Pulp	44	67	95	124	140	132	133	133	121	72	72
Mining	63	58	84	80	119	346	360	378	276	335	384
Metal	27	28	56	48	91	320	330	342	241	298	338
Other	36	29	28	32	28	26	30	36	35	37	46
Tourism	304	305	300	315	342	379	410	452	474	529	526
Agriculture	2	8	11	12	6	8	9	9	11	11	12
Other Private Sectors											
Public Utilities	388	378	368	369	1,405	497	494	481	516	544	516
Transportation	547	493	505	541	608	651	732	806	866	927	917
Construction	1,309	978	731	659	737	815	775	764	934	1,069	1,070
Communication	496	491	482	373	375	397	452	472	501	544	525
Services	1,446	1,353	1,241	1,320	1,513	1,689	1,748	1,888	2,008	2,057	2,171
Trade	1,605	1,480	1,326	1,358	1,464	1,563	1,627	1,705	1,750	1,904	1,928
FIRE	1,453	1,419	1,307	1,206	1,165	1,207	1,296	1,339	1,432	1,538	1,524
Misc. Manufacturing	95	29	105	112	199	298	186	149	22	84	105
Public Sectors											
Føderal Government	1,255	1,314	1,399	1,484	1,566	1,712	1,951	2,140	2,195	2,014	1,953
State and Local Government	1,955	1,994	1,892	1,894	1,995	1,069	2,222	2,353	2,425	2,501	2,513

Source: ISER, ISER Gross State Product: 1963 to 1996, May 1995

Appendix D: A	Naska Gross State	e Produ	ict by S	ector -	- in real	1996 (dollars	(millio	ons of \$	5)
Years	1975	1976	1977	1978	1979	1980	1 98 1	1 982	1983	1984
Total GSP	13,262	13,500	14,105	19,188	20,919	22,620	23,334	24,493	25,725	26,306
Net of Oil and Gas	12,252	12,766	11,388	11,463	11,512	11,542	12,296	13,027	14,108	14,783
Private Basic Sectors										
Oil and Gas	1,010	733	2,717	7,725	9,407	11,078	11,038	11,467	11,617	11,523
Seafood	331	431	518	613	706	823	858	659	716	747
Forest Products	341	318	247	213	229	248	223	201	151	110
Mining	34	39	40	37	37	39	56	64	52	62
Tourism	169	190	208	244	258	276	280	301	339	390
Agriculture	11	8	7	7	5	6	2	3	3	4
Other Private Sectors										
Public Utilities	210	226	253	282	270	267	297	319	380	441
Transportation	1,732	1,328	743	982	950	974	1,040	993	1,039	1,079
Construction	2,353	2,787	1,801	1,155	933	955	1,108	1,449	1,857	1,874
Communication	297	327	357	409	421	438	446	468	523	529
Services	985	1,169	1,093	1,071	1,083	1,115	1,212	1,320	1,424	1,541
Trade	954	992	1,024	1,048	1,061	1,020	1,168	1,314	1,480	1,640
FIRE	839	988	1,135	1,269	1,261	1,183	1,270	1,352	1,532	1,687
Misc. Manufacturing	314	306	207	297	336	331	342	449	338	256
Public Sectors										
Federal Government	2,267	2,217	2,233	2,162	2,170	2,095	2,111	2,106	2,123	2,160
State and Local Governme	ent 1,418	1,440	1,523	1,672	1,973	1,775	1, 8 85	2,029	2,153	2,265

Appendix D: Alaska Gross State Product by Sector – in real 1996 dollars (millions of \$) (Continued)

Years	1985	1986	1987	1988	1989	1 99 0	1 9 91	1992	1993	1994	1995
Total GSP	27,224	25,116	26,936	27,413	27,635	27,394	27,428	26, 9 82	26,220	26,065	25,539
Net of Oil and Gas	15,112	14,317	14,011	14,017	15,458	15,591	15,931	1 5,8 89	16,157	16,414	15,971
Private Basic Sectors											
Oil and Gas	12,112	10,799	12,925	13,396	12,177	11,803	11,497	11,093	10,062	9,651	9,568
Seafood	787	782	783	857	855	961	1,194	1,118	1,204	1,135	1,150
Forest Products	137	177	302	380	500	481	442	375	328	299	301
Mining	76	68	96	89	128	272	348	363	311	358	389
Tourism	413	430	442	457	482	500	508	533	551	603	520
Agriculture	3	8	9	8	5	7	10	· 7	13	11	11
Other Private Sectors											
Public Utilities	481	467	469	460	1,105	560	574	541	567	582	545
Transportation	1,042	972	1,030	1,069	1,232	1,209	1,224	1,253	1,308	1,324	907
Construction	1,748	1,315	1,007	883	953	998	966	947	1,096	1,189	1,208
Communication	523	526	522	443	435	453	505	531	553	582	558
Services	1,655	1,618	1,550	1,601	1,719	1,855	1,834	1,905	1,973	2,033	2,132
Trade	1,735	1,653	1,531	1,566	1,615	1,650	1,676	1,701	1,750	1,891	1,921
FIRE	1,798	1,705	1,575	1,482	1,441	1,450	1,504	1,478	1,521	1,644	1,609
Misc. Manufacturing	154	47	172	1 8 6	324	470	277	206	28	107	118
Public Sectors											
Federal Government	2,160	2,170	2,253	2,235	2,282	2,237	2,358	2,359	2,377	2,084	1,996
State and Local Government	2,401	2,381	2,270	2,303	2,383	2,488	2,511	2,571	2,577	2,573	2,607

Source: ISER, ISER Gross State Product: 1963 to 1996, May 1997

۰.